Approaches to the Synthesis of 2,3-Dihaloanilines. Useful Precursors of 4-Functionalized-1*H*-indoles

Verónica Guilarte, M. Pilar Castroviejo, Patricia García-García, Manuel A. Fernández-Rodríguez, and

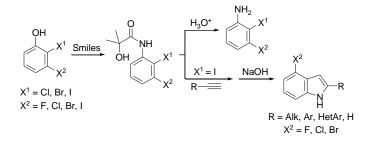
Roberto Sanz*

Departamento de Química, Área de Química Orgánica, Facultad de Ciencias, Universidad de Burgos,

Pza. Misael Bañuelos s/n, 09001-Burgos, Spain

rsd@ubu.es

RECEIVED DATE (to be automatically inserted after your manuscript is accepted if required according to the journal that you are submitting your paper to)

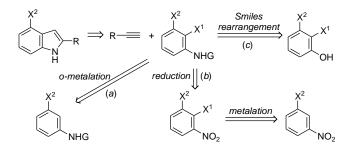


Abstract. 2,3-Dihaloanilines have been proved as useful starting materials for synthesizing 4-halo-1*H*indoles. Subsequent or in situ functionalization of the prepared haloindoles allows the access to a wide variety of 2,4- or 2,3,4-regioselectively functionalized indoles in good overall yields. As no efficient synthetic routes to 2,3-dihaloanilines have been described in the literature, different approaches to the preparation of these 1,2,3-functionalized aromatic precursors are now presented. The most general one involves a Smiles rearrangement from the corresponding 2,3-dihalophenols and allows the preparation of 2,3-dihaloanilides in a straightforward and synthetically useful manner.

Introduction

Indole derivatives are usually referred to as privileged structures due to their excellent binding ability to many receptors and so, the indole core represents one of the ubiquitous heterocyclic scaffolds in biologically active compounds.¹ This prevalence in bioactive molecules has prompted the development of efficient and practical syntheses of indoles bearing a variety of substitution patterns, which provides a continual challenge to organic chemists.² In this field, considerable efforts are needed to obtain valuable 4-substituted indoles and few methods have been described. Some reported examples involve the metalation of adequately 3-functionalized indoles,³ regioselective hydrodebromination of 4,6dibromoindoles,⁴ C-H activation of 4-acetoxy-6,7-dihydroindoles,⁵ and selective lithiation of 4,7dibromoindoles.⁶ In recent years, a few particular examples of 4-haloindoles have also been prepared by different metal-catalyzed processes.⁷ Nevertheless, the most general strategy to prepare these 4functionalized-1*H*-indoles involves the construction of the heterocyclic ring using an annelative method from properly substituted aromatic precursors.⁸ Its main disadvantage is the requirement of a specifically functionalized benzene derivative that are in general difficult to get. Within the current approach, we reasoned that one of the most direct entries to 4-haloindoles, which are valuable precursors for further functionalization, could involve a selective Sonogashira cross coupling with the appropriate 2,3dihaloaniline derivative and a subsequent heteroannulation reaction (Scheme 1). However, this easy approach to 4-haloindoles has not been previously reported probably due to the fact that no direct routes are known for accessing to 2,3-dihaloanilines.⁹ Among 3-halo-2-iodoanilines, only 3-bromo-2iodoaniline has been described although its preparation requires a sequence involving diazotation/iodide displacement/reduction from 2-bromo-6-nitroaniline, which is obtained as the minor isomer in the nitration of 2-bromoaniline.¹⁰ In the same way, the syntheses of 2-bromo-3-chloroaniline¹¹ and 2,3dibromoaniline¹² have been performed by using analogous multi-step and inefficient strategies.

SCHEME 1. Retrosynthetic Analysis of 4-Haloindoles and 2,3-Dihaloanilines

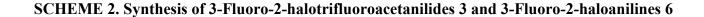


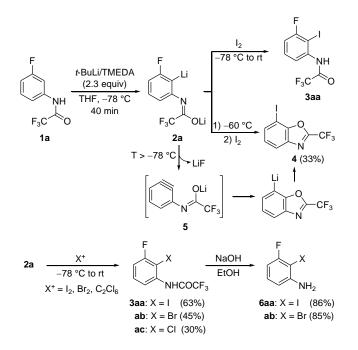
Taking into account the foreseeable potential of 2,3-dihaloanilines as precursors of 4-haloindoles, we decided to develop an efficient synthesis of these 1,2,3-functionalized benzene derivatives. We envisaged three different pathways to access these substrates. As shown in Scheme 1, route (a) would involve an *ortho*-metalation reaction of a 3-haloaniline derivative. To the best of our knowledge, the only reported example of this approach is due to Soll and co-workers, who reported the *o*-lithiation of *N*-trifluoroacetyl-3-fluoroaniline **1a** and were able to prepare 2-bromo-3-fluoroaniline.¹³ Alternatively, the desired anilines could be prepared by reduction of the corresponding 2,3-dihalonitrobenzenes (Scheme 1, route (*b*)).¹⁴ However, the only efficient and direct route to these latter compounds is limited to the synthesis of 2-bromo-3-fluoronitrobenzene by a base-mediated halogenation reaction.¹⁵ Finally, taking advantage of the efficient synthesis of 2,3-dihaloanilines could be obtained from their phenol counterparts through a "Smiles rearrangement" strategy (Scheme 1, route (*c*)).¹⁷ Herein, we report our results on the synthesis of 2,3-dihaloanilines and their application to the preparation of 4-halo-1*H*-indoles and different regioselectively functionalized indoles.¹⁸

Results and Discussion

As above established, the *o*-lithiation of *N*-trifluoroacetyl-3-fluoroaniline (**1a**) has been previously described.¹³ Its treatment with *t*-BuLi in the presence of TMEDA gives rise to the generation of the organolithium intermediate **2a**, which was trapped with methyl disulfide or bromine. This *o*-metalation

reaction has not been further used in synthesis in spite of the potential interest in the resulting 2,3difunctionalized aniline derivatives for the preparation of fluorine-containing indoles. So, first we tried to apply the reported reaction conditions to get 3-fluoro-2-iodotrifluoroacetanilide (**3aa**) from **1a** employing iodine as an electrophile. Thus, using a slight excess of *t*-BuLi/TMEDA in THF at -78 °C, we were able to generate the dilithiated species **2a** and trap it with iodine, allowing the isolation of **3aa** in 63% yield (Scheme 2). We also observed that working at temperatures over ca. -60 °C a competitive lithium fluoride elimination takes place affording benzyne¹⁹ intermediate **5** that intramolecularly evolve to afford, after electrophilic quenching, the iodinated benzoxazole **4** in moderate yield (Scheme 2). This observation has been previously described by Clark and Caroon in the directed metalation of 3fluoroaniline bearing pivaloyl, *N*-Boc, or benzoyl as directing groups.²⁰ In an analogous way, the addition of bromine or hexachloroethane as electrophilic reagents to **2a** afforded the corresponding 3fluoro-2-halo-trifluoroacetanilides **3ab** and **3ac** in 45 and 30% yield. Moreover, the basic hydrolysis of some of these trifluoroacetanilides **3** furnished 3-fluoro-2-haloanilines **6aa** and **6ab** in high yields (Scheme 2).

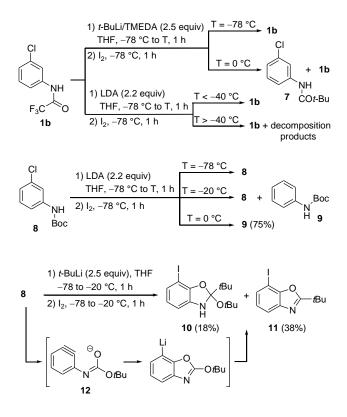




However, when we tried to apply the *o*-lithiation strategy, under the same reaction conditions used for the metalation of 1a (t-BuLi/TMEDA, THF, -78 °C), to 3-chlorotrifluoroacetanilide 1b we could not obtain the corresponding 3-chloro-2-iodoaniline derivative and the starting material was recovered. When the reaction mixture was allowed to reach higher temperatures (over -40 °C), the addition of t-BuLi to the trifluoroacetamido moiety was observed and N-(3-chlorophenyl)pivalamide (7) could be isolated (Scheme 3).²¹ The use of *n*-BuLi instead of *t*-BuLi precludes the addition reaction but no metalation was observed below $-30 \, {}^{\circ}C.^{22}$ On the other hand, the use of LDA as metalating agent did not give satisfactory results either. Thus, below ca. -40 °C, no reaction occurred, whereas allowing the reaction mixture to reach higher temperatures led to decomposition products (Scheme 3).²³ Then, we attempted to exploit the well known *ortho*-directing ability of the Boc group²⁴ for the synthesis of 3chloro-2-iodoaniline starting from N-(Boc)-3-chloroaniline (8). In this case, treatment with LDA in THF gave rise to a different result. At low temperature, the starting material remained intact, but upon warming the reaction mixture N-(Boc)-aniline (9) started to form and at 0 °C it could be isolated in high vield (Scheme 3).²⁵ It is known that *t*-BuLi is able to abstract the proton from the double activated position in the meta isomers of N-(Boc)fluoro- and chloroanilines already at low temperature, and also it has been shown that the subsequent elimination of lithium halide and generation of a benzyne intermediate is not possible to prevent, thus leading to 7-lithiobenzoxazole derivatives.²⁶ However, as this reaction has not been carried out with 8, we decided to check its metalation with t-BuLi and further trapping with iodine. As expected from previous results, 7-iodobenzoxazole derivatives 10 and 11.27 whose formation could be understood through generation of an arvne intermediate, such as 12, were obtained in a moderate combined yield (Scheme 3).

SCHEME 3. Unsuccessful Synthesis of 3-Chloro-2-iodoaniline from 3-Chloroaniline Derivatives

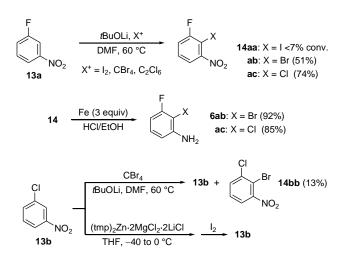
1b and 8



Having seen that the directed *ortho*-metalation strategy for the synthesis of 2,3-dihaloanilines is only useful for preparing 3-fluoro-2-haloanilines, we turned our attention to the preparation of 2,3-dihalonitrobenzenes. Daugulis and co-workers reported the base-mediated halogenation of acidic sp^2 C–H bonds and described the synthesis of 2-bromo-3-nitrofluorobenzene (**14ab**) by treatment of 3-nitrofluorobenzene (**13a**) with lithium *t*-butoxide and carbon tetrabromide in DMF.¹⁵ We were able to reproduce this result and moreover, we explored the extension of this protocol to the preparation of other 2,3-dihalonitrobenzenes **14**. Therefore 2-chloro-3-nitrofluorobenzene (**14ac**) was formed in high yield using hexachloroethane as the electrophile. However, the employment of iodine as the halogen electrophile in order to prepare 2-iodo-3-nitrofluorobenzene (**14aa**) gave rise to low conversion to the desired adduct (<10%) (Scheme 4). With a suitable method for the preparation of 2,3-dihalonitrobenzenes **14ab** and **14ac** from commercially available 3-nitrofluorobenzene (**13a**), the corresponding anilines **6ab** and **6ac** were readily synthesized in high yields by reduction with iron

(Scheme 4). Nevertheless, when we applied this strategy to 3-nitrochlorobenzene (**13b**), only a 13% yield of the corresponding 2-bromo-3-nitrochlorobenzene (**14bb**)²⁸ was obtained, showing that the deprotonation of **13b** was not efficient (Scheme 4). In addition, we tried to metalate this arene derivative by using $(tmp)_2Zn\cdot 2MgCl_2\cdot 2LiCl$ as the base, which has been described by Knochel and co-workers for the chemoselective zincation of sensitive arenes and heteroarenes, such as 2-nitrobenzo[*b*]furan.²⁹ However, **13b** was not zincated with this base even at 0 °C (Scheme 4).

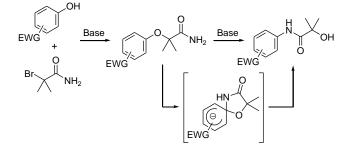
SCHEME 4. Synthesis of 2-Halo-3-nitrofluorobenzenes 14 and Alternative Preparation of 3-Fluoro-2-haloanilines 6ab and 6ac



Taking into account that only 2-halo-3-fluoroanilines **6aa-ac** could be accessed by the first two of our envisaged approaches (Scheme 1, routes (a) and (b)), we then examined the use of 2,3-dihalophenol derivatives as starting materials (Scheme 1, route (c)). The direct conversion of phenols into anilines represents an intriguing organic transformation and few general methods have been reported for this reaction. Some of them include the conversion of phenols to aryl diethyl phosphates and subsequent treatment with KNH₂,³⁰ their activation with 4-chloro-2-phenylquinazoline and further thermal rearrangement,³¹ as well as the Bucherer reaction of phenols with ammonium sulfite that is generally limited to naphthols and hydroxy- and aminophenols.³² More recently, the Pd-catalyzed coupling of amines with aryl triflates or tosylates has meant an important advance in this field.³³ However, aryl

halides are also useful partners for these metal-catalyzed C–N bond forming reactions,³⁴ so the use of this strategy is precluded for our halophenol derivatives. Besides the Pd- and Cu-catalyzed processes, Smiles rearrangement, which works especially well with an activated phenoxy component bearing at least one halogen subsituent, could be considered a complementary and valuable alternative for the preparation of *N*-arylamines from phenols (Scheme 5).³⁵ This methodology requires the initial conversion of the corresponding phenol into a substituted aryloxyacetamide derivative in which oxygen and nitrogen atoms are connected by a COC(R)₂ group. The phenol is usually alkylated with 2-bromo-2-methylpropionamide affording a 2-aryloxy-2-methylpropanamide that undergoes rearrangement to give an *N*-aryl-2-hydroxypropionamide under basic conditions.³⁶ The formation of the final product must involve a nucleophilic attack of the amide anion leading to a spiro intermediate followed by its breakdown and protonoation (Scheme 5). For this two-step sequence, some one-pot procedures have been reported in literature avoiding the isolation of the intermediate 2-aryloxy-2-methylpropanamide.³⁷ In addition, subsequent hydrolysis of the generated anilide could afford the corresponding aniline.

SCHEME 5. Smiles Rearrangement



As we had reported, a new and efficient synthesis of 2,3-dihalophenols from 3-halophenols using the O-carbamate-directed metalation methodology,^{16a} we thought that the Smiles rearrangement could be suitable for our initial purpose of developing an efficient approach to 2,3-dihaloanilines. The required 2,3-dihalophenols **16** were obtained by basic hydrolysis of the corresponding O-2,3-dihalophenylcarbamates **15**, which in turn were efficiently accessed from 3-halophenylcarbamates by o-

lithiation and trapping with halogen electrophiles (Scheme 6).^{16a} For the introduction of bromine, better yields have been obtained by using carbon tetrabromide as the electrophilic reagent compared to the use of 1,2-dibromoethane, which was used in our previous report.³⁸ The crude phenols 16 were treated with an excess of 2-bromo-2-methylpropionamide³⁹ and NaOH in DMF at room temperature forming 2aryloxy-2-methylpropionamides 17 that were isolated in high yields by simple addition of water to the reaction mixture and filtration of the crystallized compound (Scheme 6 and Table 1). Interestingly, addition of an excess of NaOH to a DMF solution of crude derivatives 17 and subsequent warming to 60 °C for 2 h afforded N-aryl-2-hydroxypropionamides 18 in high overall yields relative to the starting carbamates 15 (Scheme 6 and Table 1). In this way, 2,3-dihaloanilides 18 can be efficiently synthesized 2,3-dihalophenylcarbamates (carbamate from 15 in three-step hydrolysis-phenol а alkylation-rearrangement), two-pot process. Furthermore, simple addition of water at the end of the rearrangement leads to crystallization of anilides 18 from the reaction solution, which proved to be pure enough without further chromatographic purification.

SCHEME 6. Synthesis of N-(2,3-Dihalophenyl)-2-hydroxy-2-methylpropanamides 18

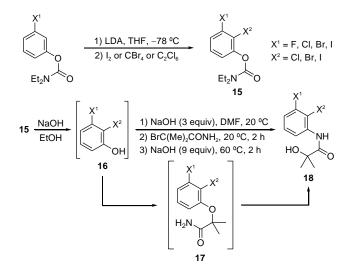


 TABLE 1. Preparation of Propanamides 17 and Dihaloanilides 18 from O-2,3-Dihalophenyl

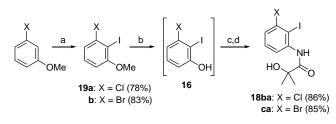
 carbamates 15

entry	starting material	X^1	X^2	17	yield ^a (%)	18	yield ^a (%)
1	15aa	F	Ι	17aa	86	18aa	83
2	15ab	F	Br	17ab	83	18ab	77
3	15ac	F	Cl	17ac	82	18ac	76
4	15ba	Cl	Ι	17ba	86	18ba	82
5	15bb	Cl	Br	17bb	80	18bb	78
6	b	Cl	Cl	17bc	87	18bc	84
7	15ca	Br	Ι	17ca	85	18ca	81
8	15cb	Br	Br	17cb	86	18cb	83
9	15cc	Br	Cl	17cc	82	18cc	77
10	15da	Ι	Ι	17da	83	18da	79
11	15db	Ι	Br	17db	80	18db	77
12	15dc	Ι	Cl	17dc	79	18dc	75
^{<i>a</i>} Isolated yield referred to starting material 15 . ^{<i>b</i>} Commercially available 2,3-dichlorophenol was used as starting material.							

On the other hand, we have also established an alternative synthesis of 3-chloro-2-iodoanisole (**19a**) and 3-bromo-2-iodoanisole (**19b**) by *o*-zincation of the corresponding 3-haloanisoles with lithium di-*t*-butyltetramethylpiperidinozincate,⁴⁰ and further treatment with iodine of the intermediate arylzincate.^{16b} These 2,3-dihaloanisoles **19** also proved to be useful starting materials to afford 2,3-dihaloanilides **18ba** and **18ca** in high yields by an analogous three-step (BBr₃-mediated deprotection–phenol alkylation–rearrangement), two-pot process (Scheme 7).

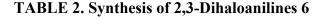
SCHEME 7. Alternative Synthesis of N-(3-Halo-2-iodophenyl)-2-hydroxy-2-methylpropanamides

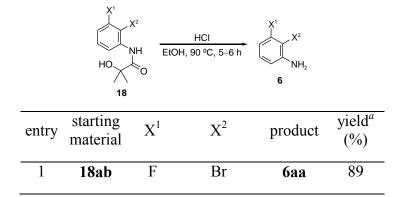
18ba and 18ca



^{*a*} Reagents and conditions: (a) (1) *t*-Bu₂Zn(tmp)Li, THF, -45 °C (for X = Cl) or -30 °C (for X = Br); (2) I₂, THF; (b) (1) BBr₃, CH₂Cl₂; (2) NaHCO₃, MeOH; (c) (1) NaOH (3 equiv), DMF, rt; (2) BrC(Me)₂CONH₂ (3 equiv), rt; (d) NaOH (9 equiv), 60 °C.

Once we have developed a reliable procedure for accessing 2,3-dihaloanilides **18** and due to the lack of methods for the preparation of 2,3-dihaloanilines, we tried to synthesize 2,3-dihaloanilines **6** by hydrolysis of the corresponding anilides **18**. We found that, in general, their reaction with ethanolic 6 M HCl at 90 °C for 6 h afforded **6** in high yields (Table 2). However, iodine-containing rearranged amides **18** did not cleanly furnish the expected haloiodoanilines as partial loss of the iodine atom occurred under the reaction conditions. For instance, 2,3-diiodoanilide **18da** led to 2,3-diiodoaniline (**6da**) and 3-iodoaniline in a ca. 1:2 ratio (78% combined yield), whereas 3-chloro-2-iodoanilide **18ba** afforded a 2:3 mixture of 3-chloro-2-iodoaniline (**6ba**) and 3-chloroaniline in 80% overall yield.⁴¹





2	18ac	F	Cl	6ab	66 ^b
3	18bb	Cl	Br	6bb	94
4	18bc	Cl	Cl	6bc	90
5	18cb	Br	Br	6cb	89
6	18cc	Br	Cl	6cc	95

^{*a*} Isolated yield based on the starting material **18**. ^{*b*} Lower yield probably due to volatility of this aniline.

Considering our retrosynthetic analysis for the synthesis of 4-haloindoles (Scheme 1), and having developed convenient routes for accessing 2,3-dihaloanilides **3** and **18**, then we tackle the preparation of a wide range of different 4-haloindoles. First, an efficient preparation of 4-fluoro-2-substituted-1*H*-indoles **20** was achieved by reaction of 3-fluoro-2-iodotrifluoroacetanilide (**3aa**) with terminal aromatic and aliphatic alkynes through a domino Pd/Cu-catalyzed coupling-cyclization process (Scheme 8).⁴²

SCHEME 8. Synthesis of 4-Fluoro-2-substituted-1*H*-indoles 20



On the other hand, the aminopalladation–reductive elimination domino reaction, mainly developed by Cacchi and co-workers,⁴³ has been employed as a useful strategy for the regioselective construction of 2,3-disubstituted indole rings from *o*-alkynyltrifluoroacetanilides. Interestingly, some methodologies have been reported for the one pot–three component (*o*-haloanilide, terminal alkyne, aryl halide) synthesis of 2,3-disubstituted-1*H*-indoles.⁴⁴ Based on the report of Lu and co-workers,^{44b} we have been able to prepare a wide variety of 3-aryl-4-fluoro-2-substituted-1*H*-indoles **21** from 3-fluoro-2-iodotrifluoroacetanilide (**3aa**), terminal alkynes and aryl bromides in a one-pot process through tandem Sonogashira–Cacchi reactions (Table 3). Moderate to high yields were obtained for a selection of

terminal alkynes and aryl bromides, which could be added after the starting iodoanilide **3aa** was consumed (Table 3, entries 1, 2, 5–8) or from the beginning of the reaction (Table 3, entries 3 and 4).

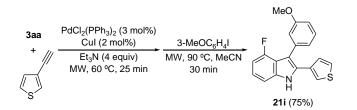
F H $F_{3}C$ H $F_{3}C$ H H $F_{3}C$ H						
entry	R	Ar	product	Yield ^a (%)		
1	Ph	$2-NO_2C_6H_4$	21a	72		
2	<i>n</i> -Bu	$2-NO_2C_6H_4$	21b	80		
3 ^{<i>b</i>}	Ph	3-MeOC ₆ H ₄	21c	84		
4^b	<i>n</i> -C ₆ H ₁₃	4-MeO-3-MeC ₆ H ₃	21d	56		
5	3-Th	3-CNC ₆ H ₄	21e	86		
6	<i>с</i> -С ₆ Н ₉	$4-NO_2C_6H_4$	21f	85		
7	4-MeOC ₆ H ₄	3-CNC ₆ H ₄	21g	90		
8	<i>n</i> -C ₆ H ₁₃	2-CNC ₆ H ₄	21h	46		

TABLE 3. Synthesis of 3-Aryl-4-fluoro-2-substituted-1H-indoles 21a-h

In addition, we have also prepared trisubstituted indole **21i** by a microwave-assisted one-pot, threecomponent coupling reactions described by Larock and co-workers.^{44c} In this case, an aryl iodide was used instead of the corresponding bromide for the introduction of the aryl group at the C-3 position of the indole ring. Interestingly, although the addition of an inorganic base, such as K_2CO_3 or Cs_2CO_3 , is usually required for the Cacchi reaction, in our hands this microwave-irradiated process works efficiently under the exclusive influence of Et₃N as base (Scheme 9).

^{*a*} Isolated yield based on starting material **3aa**. ^{*b*} The aryl bromide was added from the beginning of the reaction.

SCHEME 9. Synthesis of 3-Aryl-4-fluoro-2-substituted-1H-indole 21i



In order to prepare 4-chloro- and 4-bromo-1*H*-indoles we decided to check the suitability of the 3halo-2-iodoanilides 18ba and 18ca for a selective Sonogashira coupling with terminal alkynes. Gratifyingly, we found that under standard conditions (Pd-Cu catalysis), and without the use of special phosphine ligands, these 2,3-dihaloanilides underwent selective coupling at the iodine atom despite this ortho-position is the most sterically crowded one. However, to avoid dialkynylation processes in the case of 18ca, bearing a bromo substituent, a careful control of the reaction temperature should be exerted. A broad array of terminal alkynes, including aryl-, alkyl-, heteroaryl-, alkenyl-, and trialkylsilylsubstituted ones, were efficiently coupled with anilides 18, providing 2-alkynyl-3-haloanilides 22 in high yields (Table 4). With these o-alkynylanilides 22 in our hands and taking advantage of our previously reported methodology for the synthesis of indoles through NaOH-mediated cyclization of oalkvnvlaniline derivatives,⁴⁵ we obtained 4-chloro-1*H*-indoles **23** and 4-bromo-1*H*-indoles **24** in usually high yields by treatment of **22** with excess of NaOH at high temperature (Table 4).⁴⁶ It is interesting to note that N-deprotection also occurred under the reaction conditions. In addition, starting from otrimethylsilylethynylanilides 22be or 22ce, 2-unsubstituted 4-halo-1*H*-indoles 23e and 24e were respectively obtained, showing that the cleavage of the silvl group also takes place under the reaction conditions (Table 4, entries 5 and 10).

	X HO HO HO $I8ba: X = CI$ $ca: X = Br$	+ =	−R PdCl₂(PPh₃) Cul (5 mol? DMF (2 80 °C (for 50 °C (for	%), Et ₂ NH 2–5 h) r X = Cl)			<u>⊣ (3 equiv)</u> F, 140 °C	X N H 23: X = C 24: X = B	
entry	starting material	Х	alkyne (R)	time (h)	product	yield ^a (%)	time (h)	product	yield ^b (%)
1	18ba	Cl	Ph	2	22ba	86	4	23a	79
2	18ba	Cl	<i>n</i> -Bu	2.5	22bb	90	2.5	23b	86
3	18ba	Cl	$n-C_5H_{11}$	2.5	22bc	81	2.5	23c	84
4	18ba	Cl	c-C ₆ H ₉ ^{c}	3	22bd	80	2.5	23d	81
5	18ba	Cl	SiMe ₃	5.6 ^{<i>d</i>}	22be	81	4	23 e ^{<i>e</i>}	73
6	18ca	Br	Ph	3.5	22ca	80	5	24a	83
7	18ca	Br	<i>n</i> -Bu	3.5	22cb	85	3	24b	80
8	18ca	Br	<i>n</i> -C ₅ H ₁₁	3.5	22cc	79	2.5	24c	82
9	18ca	Br	c-C ₆ H ₉ ^{c}	5	22cd	86	4	24d	76
10	18ca	Br	SiMe ₃	3 ^{<i>d</i>}	22ce	71	5	24 e ^{<i>f</i>}	75
11	18ca	Br	3-Thienyl	3.5	22cf	74	3	24f	71

Halo-1 <i>H</i> -indoles	23 and 24 from	2-Alkynyl-3	-haloanilides 22

We had also shown that 2-substituted-1*H*-indoles could be prepared in a one-pot manner starting from o-iodoaniline derivatives and terminal alkynes, involving an initial Sonogashira coupling, followed by NaOH-mediated cyclization, without the need for isolation of the intermediate o-alkynylaniline.⁴⁵ In this way 4-fluoro-, 4-chloro-, and 4-bromo-1*H*-indoles **20**, **23**, and **24**, respectively, were synthesized from 3-halo-2-iodoanilides **18aa-ca** and a selection of terminal alkynes by a one-pot, two-step procedure (Table 5). Using this procedure, 4-fluoroindoles **20** (Table 5, entries 1 and 2) as well as 4-chloroindoles **23** (Table 5, entries 3–8) were obtained in overall good yields based on the starting materials **18**,

^{*a*} Isolated yield based on the corresponding starting material **18**. ^{*b*} Isolated yield based on the corresponding starting material **22**. ^{*c*} 1-Cyclohexenyl. ^{*d*} Conducted at 40 ^oC for 6 h. ^{*e*} 4-Chloro-1*H*-indole (R = H). ^{*f*} 4-Bromo-1*H*-indole (R = H).

whereas 3-bromo-2-iodoanilide **18ca** formed the corresponding 4-bromoindoles **24** in lower yields (Table 5, entries 9–11). As in this one-pot protocol, Pd salts are not removed after the Sonogashira coupling and prior to the subsequent cyclization step; the isolation of these indole derivatives **24** in lower yields could be due to competitive Pd-catalyzed processes involving the C–Br bond, which could lead to different side-products. So, for accessing 4-bromoindoles the two-step sequence involving isolation of intermediates **22** proved more appropriate.

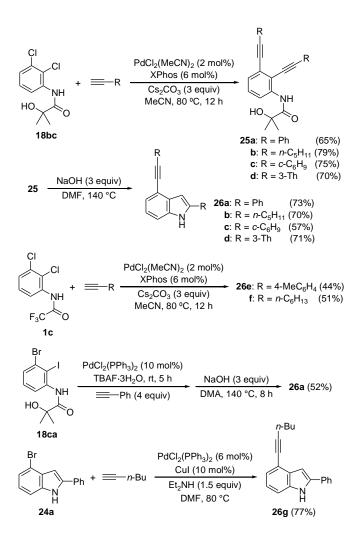
TABLE 5. One-pot Synthesis of 4-Halo-1*H*-indoles 20, 23, and 24 from 2,3-Dihalonanilides 18

	X NH HO 18aa: X = F ba: X = Cl ca: X = Br		1) — R , PdCl ₂ (PPh ₃) Cul (5 mol%), Et ₂ NH (1 DMA, 80 °C (for X = H 50 °C (for X = Br 2) NaOH (10 equiv), 1	20: X = 23: X = 24: X =			
entry	starting material	Х	R	time ₁ (h)	time ₂ (h)	product	yield ^b (%)
1	18 aa	F	Ph	3	4	20a	85
2	18 aa	F	<i>n</i> -Bu	3	3	20c	77
3	18ba	Cl	Ph	3	4	23a	81
4	18ba	Cl	<i>n</i> -Bu	2.5	3	23b	71
5	18ba	Cl	c-C ₆ H ₉ ^{c}	2	3	23d	82
6	18ba	Cl	SiMe ₃	5.5	3	23 e ^{<i>e</i>}	61
7	18ba	Cl	3-ClC ₆ H ₄	2	3	23f	75
8	18ba	Cl	4-F-3-MeC ₆ H ₃	2	4	23g	72
9	18ca	Br	Ph	3	4	24a	49
10	18ca	Br	<i>n</i> -Bu	2	3	24b	55
11	18ca	Br	3-ClC ₆ H ₄	2	4	24g	48

^{*a*} Isolated yield based on the corresponding starting material **18**. ^{*b*} Isolated yield based on the corresponding starting material **22**. ^{*c*} 1-Cyclohexenyl. ^{*d*} Carried out at 40 °C for 6 h. ^{*e*} 4-Chloro-1*H*-indole (R = H). ^{*f*} 4-Bromo-1*H*-indole (R = H).

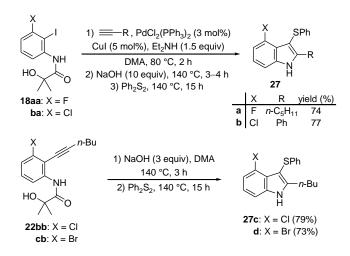
Although selective Sonogashira couplings of 3-halo-2-iodoanilides 18aa-ca have been efficiently achieved (Tables 4 and 5), the presence of two halogen atoms in the starting anilides 18 prompted us to attempt the synthesis of 4-alkynyl-2-substituted-1H-indoles 26 (Scheme 10). First we chose 2,3dichloroanilide **18bc** as starting material and performed the dialkynylation reaction⁴⁷ with different terminal alkynes using the catalytic system described by Buchwald and Gelman for the Sonogashira coupling of aryl chlorides.⁴⁸ In this way, 2,3-dialkynylanilides **25** were obtained in good yields. Further cyclization reaction of the former substrates under basic conditions afforded 4-alkynyl-1H-indoles 26 bearing the same substituent at the terminal position of the triple bond and at C-2 (Scheme 10). As 2,3dichloroaniline is commercially available, we also decided to check the usefulness of easily available trifluoroacetamide 1c for the synthesis of the same type of indoles 26. Due to the presence of the trifluoroacetamido group on the nitrogen atom, the corresponding intermediates 25 could not be isolated and the final indole derivatives 26e,f were obtained in a one-pot process though with similar overall yield compared with the two-step protocol. Moreover, other 2,3-dihaloanilides, such as 18ca, are suitable substrates for the preparation of 4-alkynylindoles 26. In this case, 26a was synthesized in moderate yield by using a copper- and solvent-free methodology⁴⁹ for the Sonogashira couplings (Scheme 10). Finally, to prepare a 4-alkynylindole with different substituents at C-2 and at the terminal position of the triple bond, 4-bromoindole 24a was used as starting material and treated under standard Sonogashira conditions. Using this approach, 4-hex-1-ynyl-2-phenyl-1*H*-indole **26g** was obtained in good yield (Scheme 10).

1c,18bc and 4-Bromoindole 24a



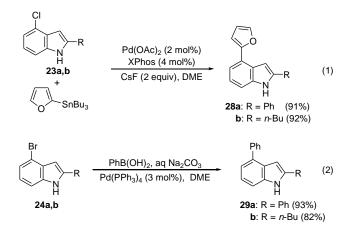
With the aim of getting highly functionalized indole derivatives from our 2,3-dihaloanilides **18**, we tried to introduce an arylthio group at C-3 under the reaction conditions employed for the synthesis of haloindoles **24**. Starting from 3-halo-2-iodoanilides **18aa** and **18ba** and two different terminal alkynes we were able to prepare 4-halo-3-phenylthio-2-substituted-1*H*-indoles **27** in a one-pot, three-step protocol involving the addition of diphenyl disulfide after the NaOH-mediated cyclization step. It should be noted that these 2,3,4-functionalized indole derivatives **27** have been prepared in high yield from easily available 2,3-dihaloanilides **18** without the isolation of any intermediate (Scheme 11). Also, this type of trifunctionalized indoles **27** could be accessed from 2-alkynyl-3-haloanilides **22** by their treatment with NaOH and subsequent addition of the disulfide (Scheme 11).

SCHEME 11. Synthesis of 4-Halo-3-phenylthio-2-substituted-1H-indoles 27



Finally, we decided to explore the synthetic utility of the obtained 4-haloindoles **23** and **24** as precursors of other 4-functionalized-1*H*-indoles using Pd-catalyzed coupling reactions. For instance, 4-heteroarylindoles **28** were formed in high yields by Stille coupling of 4-chloroindoles **23** with 2-(tributylstannyl)furan (Scheme 12, eq 1).⁵⁰ In addition, 4-phenyl-2-substituted-1*H*-indoles **29** have been also prepared in high yields by Suzuki coupling of 4-bromoindoles **24** with phenylboronic acid (Scheme 12, eq 2).⁵¹

SCHEME 12. 4-Aryl-2-substituted-1*H*-indoles 28 and 29 from 4-Haloindoles 23 and 24



Conclusions

In summary, we have studied different approaches to the synthesis of 2,3-dihaloanilines and we have found that the most efficient route involves a Smiles rearrangement from 2,3-dihalophenols. By using this strategy, 2,3-dihaloanilides were obtained in high yields from *O*-2,3-dihalophenyl *N*,*N*-diethylcarbamates or 3-halo-2-iodoanisoles without any chromatographic purification. 3-Halo-2-iodoanilides have been shown as useful precursors for the synthesis of 4-halo-1*H*-indoles through their coupling with terminal alkynes, followed by cyclization under treatment with NaOH. In this way, a wide variety of challenging and interesting 4-haloindoles have been prepared, usually in high yields. In addition, the usefulness of these 4-haloindoles as intermediates for further transformations has been briefly outlined, including reactions that afford 2,4- and 2,3,4-functionalized indoles.

Experimental Section

All reactions involving air-sensitive compounds were carried out under a N₂ atmosphere in ovendried glassware with magnetic stirring. Temperatures are reported as bath temperatures. Solvents used in extraction and purification were distilled prior to use. TLC was performed on alumina-backed plates coated with silica gel 60 with F₂₅₄ indicator; the chromatograms were visualized by UV light (254 nm) and/or by staining with a Ce/Mo reagent, anisaldehyde or phosphomolybdic acid solution and subsequent heating. R_f values refer to silica gel. Flash column chromatography was carried out on silica gel 60, 230-400 mesh. Melting points were obtained with open capillary tubes and are uncorrected. ¹H NMR spectra were recorded at 400 or 300 MHz. Chemical shifts are reported in ppm with the residual solvent resonance as the internal standard (CHCl₃: δ 7.26, Acetone-d₆: δ 2.05, DMSO-d₆: δ 2.50). Data are reported as follows: chemical shift, multiplicity (s: singlet, br s: broad singlet, d: doublet, dd: doublet of doublets, dt: doublet of triplets, ddd doublet of doublet of doublets, t: triplet, appt: apparent triplet, td: triplet of doublets, tdd triplet of doublet of doublets, q: quartet, m: multiplet), coupling constants (*J* in Hz) and integration. ¹³C NMR spectra were recorded at 100.6 or 75.4 MHz using broadband proton decoupling. Chemical shifts are reported in ppm with the solvent resonance as internal standard (CDCl₃: δ 77.16, Acetone-d₆: δ 29.84, DMSO-d₆: δ 39.51). Low-resolution electron impact mass spectra (EI-LRMS) were obtained at 70 eV on a mass spectrometer and only the molecular ions and/or base peaks as well as significant peaks in MS are given. High-resolution mass spectrometry (HRMS) was carried out on a mass spectrometer. Infrared spectra were recorded with a FT-IR spectrophotometer. The microwave heating was performed in a Microwave, CEM Discover S-Class single-mode microwave cavity producing continuous irradiation (Temperature measurements were conducted using an IR sensor located below the microwave cavity floor, and reaction times refer to the total hold time at the indicated temperature. The maximum wattage supplied was 300 W). All commercially available reagents were used without purification unless otherwise indicated and were purchased from standard chemical suppliers.

Synthesis of trifluoroacetamides 1: These compounds were prepared following a reported procedure.¹³

2,2,2-Trifluoro-*N***-(3-fluorophenyl)acetamide (1a):** purification by recrystallization in hexane afforded **1a** (6.37 g, 77%) as a white solid: 67–69 °C (lit.¹³ mp 68–70 °C); ¹H NMR (300 MHz, CDCl₃) δ 8.38 (br s, 1H), 7.48 (dt, *J* = 10.2, 2.1 Hz, 1H), 7.34 (td, *J* = 8.2, 2.1 Hz, 1H), 7.26 (ddd, *J* = 8.2, 2.1, 1.1 Hz, 1H), 6.95 (tdd, *J* = 8.2, 2.5, 1.1 Hz, 1H); ¹³C NMR (75.4 MHz, CDCl₃) δ 162.9 (d, *J* = 246.6 Hz, C), 155.3 (q, *J* = 37.8 Hz, C), 136.5 (d, *J* = 10.6 Hz, C), 130.7 (d, *J* = 9.2 Hz, CH), 116.2 (d, *J* = 3.2 Hz, CH), 115.7 (q, *J* = 288.4 Hz, C), 113.5 (d, *J* = 21.2 Hz, CH), 108.5 (d, *J* = 26.6 Hz, CH); EI-LRMS *m*/*z* 207 (M⁺, 100), 138 (45), 110 (36), 95 (32), 83 (18).

N-(3-Chlorophenyl)-2,2,2-trifluoroacetamide (1b): purification by recrystallization in hexane afforded 1b (7.15 g, 80%) as a white solid: mp 68–70 °C (lit.⁵² mp 66–68 °C); ¹H NMR (300 MHz, CDCl₃) δ 8.24 (br s, 1H), 7.66 (t, *J* = 2.0 Hz, 1H), 7.42 (ddd, *J* = 8.0, 2.0, 1.1 Hz, 1H), 7.31 (t, *J* = 8.0 Hz, 1H), 7.22 (ddd, *J* = 8.0, 2.0, 1.1 Hz, 1H); ¹³C NMR (75.4 MHz, CDCl₃) δ 155.3 (q, *J* = 37.8 Hz, C),

136.2 (C), 135.2 (C), 130.5 (CH), 126.7 (CH), 121.0 (CH), 118.8 (CH), 115.7 (q, *J* = 288.5 Hz, C); EI-LRMS *m*/*z* 225 (M⁺+2, 33), 223 (M⁺, 100), 154 (51), 126 (19).

General Procedure for the Synthesis of *N*-(3-fluoro-2-halophenyl)-2,2,2-trifluoroacetamides 3: *t*-BuLi (2.5 equiv of a 1.5 M solution in hexane) was added slowly To a solution of *N*,*N*,*N'*,*N'*tetramethylethylenediamine (TMEDA) (2.5 equiv) in anhydrous THF (3.5 mL/mmol) at -80 °C. After 5 min a solution of **1a** (1 equiv) in THF (1 mL/mmol) was added dropwise avoiding temperature exceed -70 °C. After 40 min at -80 °C, a solution of iodine, bromine or hexachloroethane (1.4 equiv) in THF (1 mL/mmol) was added dropwise. The resulting solution was stirred for 40 min at -80 °C. Then, the reaction mixture was allowed to reach rt and was quenched with H₂O (a solution of aqueous Na₂S₂O₃ in the case of using iodine as electrophile). The aqueous phase was extracted with Et₂O, and the combined organic layers were washed with 1 M HCl, dried over anhydrous Na₂SO₄, and the solvents evaporated under reduced pressure. The crude was purified by column chromatography (hexane/EtOAc, 8/1) on silica gel to afford the title compounds **3**:

2,2,2-Trifluoro-*N***-(3-fluoro-2-iodophenyl)acetamide (3aa):** The reaction of **1a** (2.48 g, 12 mmol) with iodine (4.26 g, 16.8 mmol) afforded **3aa** (2.51 g, 63%) as a white-pale reddish solid: mp 104–106 °C; ¹H NMR (300 MHz, CDCl₃) δ 8.39 (br s, 1H), 8.05 (d, *J* = 8.3 Hz, 1H), 7.40 (td, *J* = 8.3, 2.1 Hz, 1H), 7.01–6.94 (m, 1H); ¹³C NMR (75.4 MHz, CDCl₃) δ 161.9 (d, *J* = 245.6 Hz, C), 155.0 (q, *J* = 37.7 Hz, C), 137.4 (d, *J* = 3.6 Hz, C), 130.9 (d, *J* = 8.9 Hz, CH), 117.5 (d, *J* = 3.1 Hz, CH), 115.7 (q, *J* = 288.5 Hz, C), 113.3 (d, *J* = 23.8 Hz, CH), 79.0 (d, *J* = 28.8 Hz, C); EI-LRMS *m*/*z* 333 (M⁺, 53), 206 (100), 186 (26), 137 (13), 109 (22); IR (KBr) 3218, 3061, 1717, 1580, 1548, 1463, 1207, 1165, 788, 733 cm⁻¹; HRMS calcd for C₈H₄F₄INO, 332.9274; found, 332.9283.

N-(2-Bromo-3-fluorophenyl)-2,2,2-trifluoroacetamide (3ab): The reaction of 1a (414 mg, 2 mmol) with bromine (447 mg, 2.8 mmol) afforded 3ab (256 mg, 45%) as a white solid: mp 55–57 °C (lit.¹³ mp 55–56 °C); ¹H NMR (300 MHz, CDCl₃) δ 8.48 (br s, 1H), 8.14 (dt, *J* = 8.4, 1.3 Hz, 1H), 7.38 (td, *J* =

8.4, 6.0 Hz, 1H), 7.04 (td, J = 8.4, 1.3 Hz, 1H); ¹³C NMR (75.4, CDCl₃) δ 159.3 (d, J = 247.9 Hz, C), 154.9 (q, J = 37.9 Hz, C), 134.8 (C), 129.6 (d, J = 8.7 Hz, CH), 117.3 (d, J = 3.3 Hz, CH), 115.6 (q, J = 288.9 Hz, C), 113.8 (d, J = 22.0 Hz, CH), 102.0 (d, J = 24.1 Hz, C); EI-LRMS *m/z* 287 (M⁺+2, 21), 285 (M⁺, 21), 206 (100), 186 (20), 109 (22); HRMS calcd for C₈H₄BrF₄NO, 284.9412; found, 284.9414.

N-(2-Chloro-3-fluorophenyl)-2,2,2-trifluoroacetamide (3ac): The reaction of 1a (1.03 g, 5 mmol) with hexachloroethane (1.66 g, 7 mmol) afforded 3ac (362 mg, 30%) as a pale brown solid: mp 38–40 °C; ¹H NMR (300 MHz, CDCl₃) δ 8.07 (d, *J* = 8.4 Hz, 1H), 7.97 (br s, 1H), 7.07 (td, *J* = 8.4, 5.9 Hz, 1H), 7.04 (td, *J* = 8.4, 1.3 Hz, 1H); ¹³C NMR (75.4, CDCl₃) δ 158.3 (d, *J* = 249.4 Hz, C), 154.9 (q, *J* = 37.9 Hz, C), 133.7 (C), 128.5 (d, *J* = 8.6 Hz, CH), 117.5 (C), 117.4 (d, *J* = 3.5 Hz, CH), 113.8 (d, *J* = 20.7 Hz, CH), 112.0 (d, *J* = 20.6 Hz, C); EI-LRMS *m*/*z* 243 (M⁺+2, 11), 241 (M⁺, 35), 206 (100), 144 (27), 117 (18), 69 (13); HRMS calcd for C₈H₄ClF₄NO, 240.9918; found, 240.9924.

Synthesis of 2-(trifluoromethyl)-7-iodobenzo[*d*]oxazole 4: *t*-BuLi (16.2 mL of a 1.5 M solution in hexane, 27.5 mmol) was added slowly to a solution of TMEDA (4.2 mL, 27.8 mmol) in anhydrous THF (40 mL) at -78 °C. After 5 min a solution of 1a (2.27 g, 11 mmol) in THF (10 mL) was added at -78 °C. After 40 min at -60 °C, a solution of iodine (3.91 g, 15.4 mmol) in THF (10 mL) was added dropwise. The resulting solution was stirred for 40 min at -60 °C. Then, the reaction mixture was allowed to reach rt and was quenched with a solution of aqueous Na₂S₂O₃. The aqueous phase was extracted with Et₂O (3 × 30 mL), and the combined organic layers were washed with 1 M HCl, dried over anhydrous Na₂SO₄, and the solvents evaporated under reduced pressure. The crude was purified by column chromatography (hexane/EtOAc, 12/1) on silica gel affording 4 (1.13 g, 33%) as a red solid: mp 64–66 °C; ¹H NMR (300 MHz, CDCl₃) δ 7.77 (t, *J* = 7.6 Hz, 2H), 7.17 (t, *J* = 8.0 Hz, 1H); ¹³C NMR (75.4 MHz, CDCl₃) δ 152.3 (C), 151.1 (q, *J* = 44.4 Hz, C), 138.7 (C), 136.9 (CH), 127.5 (CH), 121.7 (CH), 116.6 (q, *J* = 272.1 Hz, C), 72.9 (C); EI-LRMS *m/z* 313 (M⁺, 44), 294 (6), 186 (6), 127 (50), 69 (100); HRMS calcd for C₈H₃F₃INO, 312.9211; found, 312.9211.

General Procedure for the Synthesis of 3-Fluoro-2-haloanilines 6aa and 6ab: To a solution of the corresponding *N*-(3-fluoro-2-halophenyl)-2,2,2-trifluoroacetamide 3aa or 3ab (1 equiv) in EtOH (10 mL/mmol) was added a large excess of NaOH (10 equiv) and the mixture was refluxed for 2 h (completion of the hydrolysis was monitored by GC-MS). After the mixture was cooled to rt, most of the EtOH was removed under reduced pressure and the residue was diluted with EtOAc and water. The aqueous solution was extracted with EtOAc (3×20 mL), and the combined organic layers were washed with brine, dried over anhydrous Na₂SO₄, and the solvents evaporated under reduced pressure. The crude was purified by column chromatography on silica gel to afford the title compounds:

3-Fluoro-2-iodoaniline (6aa): Treatment of **3aa** (666 mg, 2 mmol) with NaOH (800 mg, 20 mmol), and purification by column chromatography (hexane/EtOAc, 6/1) gave **6aa** (407 mg, 86%) as a white solid: mp 52–54 °C; ¹H NMR (300 MHz, CDCl₃) δ 7.07 (td, J = 8.1, 1.6 Hz, 1H), 6.53–6.48 (m, 1H), 6.45 (td, J = 8.1, 1.3 Hz, 1H), 4.29 (br s, 2H); ¹³C NMR (75.4 MHz, CDCl₃) δ = 162.2 (d, J = 242.2 Hz, C), 148.8 (d, J = 4.6 Hz, C), 130.0 (d, J = 10.0 Hz, CH), 109.9 (d, J = 2.4 Hz, CH), 104.6 (d, J = 24.4 Hz, CH), 71.8 (d, J = 28.2 Hz, C); EI-LRMS m/z 237 (M⁺, 100), 110 (12), 83 (12); IR (KBr) 3399, 3299, 3184, 1616, 1553, 1456, 1242, 1020, 771 cm⁻¹; HRMS calcd for C₆H₅FIN, 236.9451; found, 236.9455.

2-Bromo-3-fluoroaniline (6ab): Treatment of **3ab** (285 mg, 1 mmol) with NaOH (400 mg, 10 mmol), and purification by column chromatography (hexane/EtOAc, 6/1) gave **6ab** (160 mg, 85%) as a white solid: mp 32–34 °C; ¹H NMR (300 MHz, CDCl₃) δ 7.04 (tdd, J = 8.1, 6.1, 0.7 Hz, 1H), 6.55–6.47 (m, 2H), 4.23 (br s, 2H); ¹³C NMR (75.4 MHz, CDCl₃) δ 159.9 (d, J = 244.2 Hz, C), 146.1 (d, J = 3.1 Hz, C), 128.6 (d, J = 9.8 Hz, CH), 110.8 (d, J = 2.7 Hz, CH), 105.3 (d, J = 22.6 Hz, CH), 96.4 (d, J = 23.6 Hz, C); EI-LRMS *m*/*z* 191 (M⁺+2, 88), 189 (M⁺, 100), 110 (22), 90 (14), 83 (28); IR (KBr) 3443, 3317, 1625, 1464, 763, 582 cm⁻¹; HRMS calcd for C₆H₅BrFN, 188.9589; found, 188.9592.

Synthesis of *N*-(3-Chlorophenyl)pivalamide (7): *t*-BuLi (1.6 mL of a 1.6 M solution in pentane, 2.5 mmol) was slowly added to a solution of TMEDA (0.38 mL, 2.52 mmol) in anhydrous THF (3 mL) at -80 °C. After 5 min a solution of 1b (223 mg, 1 mmol) in THF (2 mL) was added dropwise at this 24

temperature. The reaction mixture was allowed to reach -45 °C and, after 1 h at this temperature, iodine (355 mg, 1.4 mmol) was added. The resulting solution was stirred for 40 min at -45 °C. Then, the reaction mixture was allowed to reach rt and was quenched with a solution of aqueous Na₂S₂O₃. The aqueous phase was extracted with Et₂O (3 × 30 mL), and the combined organic layers were washed with 1 M HCl, dried over anhydrous Na₂SO₄, and the solvents evaporated under reduced pressure. As analyzed by ¹H NMR and GC-MS, the crude resulted to be a ca. 1:1 mixture of **7** and **1b**. After purification by column chromatography (hexane/EtOAc, 10/1) on silica gel, **7** was isolated as a white solid: mp 124–126 °C (lit.⁵³ 124–126 °C); ¹H NMR (300 MHz, CDCl₃) δ 7.67 (t, *J* = 2.0 Hz, 1H), 7.43 (br s, 1H), 7.37–7.32 (m, 1H), 7.21 (t, *J* = 8.0 Hz, 1H), 7.08–7.03 (m, 1H), 1.30 (s, 9H); ¹³C NMR (75.4 MHz, CDCl₃) δ 176.9 (C), 139.2 (C), 134.6 (C), 130.0 (CH), 124.3 (CH), 120.3 (CH), 118.1 (CH), 39.8 (C), 27.6 (3 × CH₃); EI-LRMS *m*/*z* 213 (M⁺+2, 11), 211 (M⁺, 34), 168 (5), 127 (49), 57 (100); HRMS calcd for C₁₁H₁₄CINO, 211.0764; found 211.0764.

Synthesis of *N*-(*t*-Butoxycarbonyl)-3-chloroaniline (8): Prepared according to a published procedure.^{24a} The residue was recrystallized from hexane to give 8 as a white solid: mp 67–69 °C (lit.⁵⁴ mp 69–70 °C); ¹H NMR (300 MHz, CDCl₃) δ 7.51 (br s, 1H), 7.19–7.12 (m, 2H), 6.98 (dt, *J* = 7.2, 1.7 Hz, 1H), 6.58 (br s, 1H), 1.50 (s, 9H); ¹³C NMR (75.4 MHz, CDCl₃) δ 152.6 (C), 139.7 (C), 134.8 (C), 130.0 (CH), 123.1 (CH), 118.6 (CH), 116.5 (CH), 81.1 (C), 28.4 (3 × CH₃); EI-LRMS *m/z* 227 (M⁺, 3), 171 (16), 153 (26), 129 (33), 127 (100).

Synthesis of *N*-(*t*-Butoxycarbonyl)aniline (9): *n*-BuLi (0.7 mL of a 1.6 M solution in hexane, 1.1 mmol) was added to a solution of *i*-Pr₂NH (154 μ L, 1.1 mmol) in THF (4 mL) at 0 °C. After 30 min at 0 °C, the LDA solution was cooled to -78 °C, and 8 (114 mg, 0.5 mmol) was added. The resulting solution was stirred for 30 min at 0 °C and then iodine (178 mg, 0.7 mmol) was added at -78 °C. After 1 h at 0 °C, the reaction mixture was allowed to warm to rt and was quenched with aqueous Na₂S₂O₃. The aqueous phase was extracted with EtOAc (3 × 30 mL), and the combined organic layers were dried over

anhydrous Na₂SO₄, and the solvents evaporated under reduced pressure. The crude was purified by column chromatography (hexane/EtOAc, 12/1) on silica gel affording **9** (72 mg, 75%) as a white solid: mp 135–137 °C (lit.^{24a} mp 136–137 °C); ¹H NMR (300 MHz, CDCl₃) δ 7.36 (d, J = 8.0 Hz, 2H), 7.31–7.25 (m, 2H), 7.06–6.99 (m, 1H), 6.56 (br s, 1H), 1.52 (s, 9H); ¹³C NMR (75.4 MHz, CDCl₃) δ 152.9 (C), 138.4 (C), 129.1 (2 × CH), 123.1 (2 × CH), 118.6 (CH), 80.6 (C), 28.5 (3 × CH₃); EI-LRMS *m*/*z* 193 (M⁺, 5), 137 (26), 119 (20), 93 (100).

Synthesis of 2-*t*-Butyl-7-iodobenzo[*d*]oxazole (10) and 2-*t*-Butoxy-2-*t*-butyl-7iodobenzo[*d*]oxazole (11): *t*-BuLi (1.6 mL of a 1.6 M solution in pentane, 2.5 mmol) was added to a solution of 8 (227 mg, 1 mmol) in THF (5mL) at -78 °C. The reaction mixture was allowed to reach -20°C for 1 h. Iodine (355 mg, 1.4 mmol) was added at -78 °C and the reaction was stirred at -20 °C for 1 h. After this time, the reaction mixture was allowed to warm to rt and was quenched with aqueous Na₂S₂O₃. The aqueous phase was extracted with EtOAc (3 × 30 mL), and the combined organic layers were dried over anhydrous Na₂SO₄, and the solvents evaporated under reduced pressure. The crude was purified by column chromatography (hexane/EtOAc, 12/1) on silica gel affording a ca. 1:2 mixture of **10** (67 mg, 18%) and **11** (114 mg, 38%):

2-t-Butoxy-t-butyl-7-iodobenzo[*d*]**oxazole (10):** white solid: mp 134–136 °C; ¹H NMR (300 MHz, CDCl₃) δ 7.94 (d, *J* = 7.8 Hz, 1H), 7.21 (d, *J* = 7.8 Hz, 1H), 6.71 (t, *J* = 7.8 Hz, 1H), 6.28 (br s, 1H), 1.64 (s, 9H), 1.47 (s, 9H); ¹³C NMR (75.4 MHz, CDCl₃) δ 154.1 (C), 145.2 (C), 143.4 (CH), 136.2 (C), 131.0 (CH), 127.6 (CH), 95.9 (C), 80.4 (C), 38.2 (C), 32.4 (3 × CH₃), 28.5 (3 × CH₃); EI-LRMS *m/z* 375 (M⁺, 6), 319 (99), 275 (77), 260 (99), 232 (25), 127 (67), 57 (100); HRMS calcd for C₁₅H₂₂INO₂, 375.0695; found, 375.0693.

2-*t***-Butyl-7-iodobenzo[***d***]oxazole (11): colorless oil: R_f 0.48 (hexane/EtOAc, 7/1); ¹H NMR (300 MHz, CDCl₃) \delta 7.61 (dd, J = 7.9, 0.9 Hz, 1H), 7.59 (dd, J = 7.9, 0.9 Hz, 1H), 7.03 (t, J = 7.9 Hz, 1H), 1.49 (s, 9H); ¹³C NMR (75.4 MHz, CDCl₃) \delta 173.2 (C), 152.5 (C), 140.5 (C), 133.4 (CH), 125.8 (CH),**

119.7 (CH), 72.3 (C), 34.4 (C), 28.5 (3 × CH₃); EI-LRMS *m/z* 301 (M⁺, 90), 286 (100), 259 (35), 245 (39), 127 (17); HRMS calcd for C₁₁H₁₂INO, 300.9964; found, 300.9969.

Synthesis of 2-Halo-3-nitrofluorobenzenes 14 from 3-Nitrofluorobenzene 13a: *t*-BuOLi (2.5 equiv) was added to a flask charged under N_2 with 3-nitrofluorobenzene (1 equiv), the halogenating reagent (1.5–2.0 equiv) and dry DMF (1 mL/mmol). The resulting mixture was heated at 60 °C for the indicated time and then was allowed to cool to rt. The crude was subjected to flash chromatography on silica gel (hexane/EtOAc, 10/1) to afford the title compounds:

2-Bromo-1-fluoro-3-nitrobenzene (14ab): Reaction of **13a** (350 mg, 2.5 mmol) with CBr₄ (1.25 g, 3.75 mmol) and *t*-BuOLi (500 mg, 6.25 mmol) for 4 h afforded **14ab** (279 mg, 51 %) as a yellow solid: mp 43–45 °C (lit.¹⁵ mp 42–44 °C); ¹H NMR (300 MHz, CDCl₃) δ 7.63 (dt, *J* = 8.1 1.4 Hz, 1H), 7.47 (td, *J* = 8.1, 5.2 Hz, 1H), 7.36 (td, *J* = 8.1, 1.4 Hz, 1H); ¹³C NMR (75.4 MHz, CDCl₃) δ 159.8 (d, *J* = 251.1 Hz, C), 151.0 (C), 129.2 (d, *J* = 8.4 Hz, CH), 121.0 (d, *J* = 3.5 Hz, CH), 120.1 (d, *J* =23.4 Hz, CH), 103.6 (d, *J* = 25.5 Hz, C); EI-LRMS *m*/*z* 219 (M⁺, 81), 189 (26), 175 (68), 163 (31), 94 (100).

2-Chloro-1-fluoro-3-nitrobenzene (**14ac**):⁵⁵ Reaction of **13a** (350 mg, 2.5 mmol) with C₂Cl₆ (1.18 g, 5 mmol) and *t*-BuOLi (500 mg, 6.25 mmol) for 6 h afforded **14ac** (323 mg, 74%) as a colorless oil: R_f 0.43 (hexane/EtOAc, 10/1); ¹H NMR (300 MHz, CDCl₃) δ 7.75–7.65 (m, 1H), 7.50–7.39 (m, 2H); ¹³C NMR (75.4 MHz, CDCl₃) δ 158.8 (d, J = 252.9 Hz, C), 148.9 (C), 128.1 (d, J = 8.3 Hz, CH), 121.0 (d, J = 3.7 Hz, CH), 120.5 (d, J = 21.9 Hz, CH), 116.0 (d, J = 21.8 Hz, C); EI-LRMS m/z 177 (M⁺+2, 23), 175 (M⁺, 72), 145 (21), 131 (35), 129 (77), 117 (36), 84 (80), 49 (100); HRMS calcd for C₆H₃ClFNO₂, 174.9836; found, 174.9837.

2-Bromo-1-chloro-3-nitrobenzene (14bb): Reaction of **13b** (788 mg, 5 mmol) with CBr₄ (2.49 g, 5 mmol) and *t*-BuOLi (1000 mg, 12.5 mmol) for 17 h afforded **14bb** (154 mg, 13%) as a white solid: mp 83–85 °C (lit.^{11a} mp 83–84 °C); ¹H NMR (300 MHz, CDCl₃) δ 7.67 (dd, *J* = 8.1, 1.5 Hz, 1H), 7.61 (dd, *J* = 8.1, 1.5 Hz, 1H), 7.41 (t, *J* = 8.1 Hz, 1H); ¹³C NMR (75.4 MHz, CDCl₃) δ 137.6 (C), 133.3 (CH),

128.7 (CH), 123.1 (CH), 115.4 (C); EI-LRMS *m*/*z* 239 (M⁺+4, 26), 237 (M⁺+2, 100), 235 (M⁺, 76), 191 (89), 179 (63), 110 (71), 75 (74); HRMS calcd for C₆H₃ClBrNO₂, 234.9036; found, 234.9025.

Synthesis of 3-Fluoro-2-haloanilines 6ab and 6ac from Nitroaromatics 14: Powder Fe (3 equiv) was added to a solution of the corresponding 2-halo-3-nitrofluorobenzene 14 (1 equiv) in HCI:EtOH (1:7) and the mixture was refluxed for 2 h (completion of the reduction was monitored by GC-MS). After the mixture was cooled to rt, most of the EtOH was removed under reduced pressure and the residue was diluted with EtOAc and water. The aqueous solution was carefully neutralized with a 1 M NaOH solution. The aqueous solution was extracted with EtOAc (3×15 mL), and the combined organic layers were dried over anhydrous Na₂SO₄, and solvents evaporated under reduced pressure. The crude was purified by column chromatography on silica gel to afford the title compounds (data for 6ab have been reported above):

2-Chloro-3-fluoroaniline (6ac):⁵⁵ Treatment of **14ac** (175 mg, 1 mmol) with Fe (168 mg, 3 mmol), and purification by column chromatography (hexane/EtOAc, 6/1) gave **6ac** (123 mg, 85%) as a colorless oil: R_f 0.35 (hexane/EtOAc, 5/1); ¹H NMR (300 MHz, CDCl₃) δ 7.00 (td, J = 8.2, 6.0 Hz, 1H), 6.57–6.49 (m, 2H), 4.18 (br s, 2H); ¹³C NMR (75.4 MHz, CDCl₃) δ 159.0 (d, J = 245.6 Hz, C), 144.9 (d, J = 2.4 Hz, C), 127.6 (d, J = 9.7 Hz, CH), 110.8 (d, J = 2.8 Hz, CH), 106.5 (d, J = 20.3 Hz, C), 105.4 (d, J = 21.3 Hz, CH); EI-LRMS m/z 147 (M⁺+2, 31), 145 (M⁺, 100), 118 (7), 110 (9), 83 (18); IR (KBr) 3390, 1622, 1470, 987, 767 cm⁻¹; HRMS calcd for C₆H₅ClFN, 145.0095; found, 145.0103.

General Procedure for the Synthesis of 2-(2,3-Dihalophenoxy)-2-methylpropanamides 17 from *O*-2,3-Dihalophenyl *N*,*N*'-Diethylcarbamates 15: To a solution of the corresponding carbamate 15^{16a} (1 equiv) in EtOH (10 mL/mmol) was added a large excess of NaOH (10 equiv) and the mixture was refluxed for 5–8 h (completion of the hydrolysis was monitored by GC-MS). After the mixture was cooled to rt, most of the EtOH was removed under reduced pressure and the residue was diluted with Et₂O and water. The organic phase was rejected and then, the aqueous solution was carefully neutralized with a 1 M HCl solution. The aqueous solution was extracted with Et_2O (3 × 10 mL), and the combined organic layers were washed with brine, dried over anhydrous Na₂SO₄, and solvents evaporated under reduced pressure. Without further purification, the crude product was dissolved in dry DMF (1.5 mL/mmol) under N₂ and NaOH (3 equiv) was added. After 1 h at rt, 2-bromo-2-methylpropanamide (3 equiv) was added and the reaction was stirred for additional 2 h (completion of the reaction was monitored by GC-MS). The reaction was quenched with H₂O and propanamides **17** were filtrated and recovered as solids that were not further purified:

2-(3-Fluoro-2-iodophenoxy)-2-methylpropanamide (17aa): Reaction of *O*-3-fluoro-2-iodophenyl-*N,N*-diethylcarbamate (**15aa**, 168 mg, 0.5 mmol) afforded **17aa** (138 mg, 86%) as a white solid: mp 100–102 °C; ¹H NMR (300 MHz, CDCl₃) δ 7.23 (td, *J* = 8.2, 6.6 Hz, 1H), 6.85 (br s, 1H), 6.84–6.76 (m, 2H), 5.84 (br s, 1H), 1.65 (s, 6H); ¹³C NMR (75.4 MHz, CDCl₃) δ 177.0 (C), 163.0 (d, *J* = 245.8 Hz, C), 156.1 (d, *J* = 4.9 Hz, C), 129.9 (d, *J* = 9.6 Hz, CH), 114.8 (d, *J* = 3.0 Hz, CH), 110.4 (d, *J* = 24.1 Hz, CH), 83.8 (C), 80.3 (d, *J* = 25.7 Hz, C), 25.0 (2 × CH₃); EI-LRMS *m*/*z* 323 (M⁺, 1), 279 (41), 238 (81), 196 (60), 152 (19), 112 (19), 86 (100); IR (KBr) 3451, 3416, 1673, 1458, 1237, 1152, 600 cm⁻¹; Anal. Calcd for C₁₀H₁₁FINO₂: C, 37.17; H, 3.43; N, 4.34. Found: C, 37.44; H, 3.55; N, 4.43.

2-(2-Bromo-3-fluorophenoxy)-2-methylpropanamide (17ab): Reaction of *O*-2-bromo-3-fluorophenyl-*N*,*N*-diethylcarbamate (15ab, 870 mg, 3 mmol) afforded 17ab (684 mg, 83%) as a white solid: mp 91–93 °C; ¹H NMR (300 MHz, CDCl₃) δ 7.19 (td, *J* = 8.3, 6.5 Hz, 1H), 6.98 (br s, 1H), 6.91–6.82 (m, 2H), 6.48 (br s, 1H), 1.60 (s, 6H); ¹³C NMR (75.4 MHz, CDCl₃) δ 177.4 (C), 160.2 (d, *J* = 247.7 Hz, C), 153.4 (d, *J* = 3.0 Hz, C), 128.2 (d, *J* = 9.5 Hz, CH), 116.4 (d, *J* = 3.2 Hz, CH), 111.2 (d, *J* = 22.4 Hz, CH), 104.9 (d, *J* = 21.2 Hz, C), 83.9 (C), 24.8 (2 × CH₃); EI-LRMS *m/z* 277 (M⁺+2, 1), 275 (M⁺, 1), 233 (27), 231 (28), 196 (52), 192 (39), 190 (39), 86 (100); IR (KBr) 3428, 3212, 1683, 1463, 1018, 794, 596 cm⁻¹; HRMS calcd for C₁₀H₁₁BrFNO₂, 274.9957; found, 274.9953.

2-(2-Cloro-3-fluorophenoxy)-2-methylpropanamide (17ac): Reaction of *O*-2-chloro-3-fluorophenyl-*N*,*N*-diethylcarbamate (15ac, 122 mg, 0.5 mmol) afforded 17ac (95 mg, 82%) as a white

solid: mp 92–94 °C; ¹H NMR (300 MHz, CDCl₃) δ 7.13 (td, J = 8.3, 6.3 Hz, 1H), 6.98 (br s, 1H), 6.92–6.84 (m, 2H), 6.73 (br s, 1H), 1.56 (s, 6H); ¹³C NMR (75.4 MHz, CDCl₃) δ 177.5 (C), 159.2 (d, J = 249.2 Hz, C), 152.2 (d, J = 2.2 Hz, C), 127.1 (d, J = 9.4 Hz, CH), 117.0 (d, J = 3.2 Hz, CH), 115.3 (d, J = 18.1 Hz, C), 111.4 (d, J = 21.2 Hz, CH), 83.9 (C), 24.7 (2 × CH₃); EI-LRMS *m*/*z* 231 (M⁺, 1), 196 (20), 187 (49), 146 (53), 86 (100), 58 (29); IR (KBr) 3425, 3214, 1684, 1465, 1452, 1140, 1020, 795, 605 cm⁻¹; HRMS calcd for C₁₀H₁₁ClFNO₂, 231.0462; found, 231.0469.

2-(3-Chloro-2-iodophenoxy)-2-methylpropanamide (17ba): Reaction of *O*-3-chloro-2-iodophenyl-*N*,*N*-diethylcarbamate (**15ba**, 176 mg, 0.5 mmol) afforded **17ba** (145 mg, 86%) as a white solid: mp 101–103 °C; ¹H NMR (300 MHz, CDCl₃) δ 7.26–7.16 (m, 2H), 6.89–6.82 (m, 2H), 5.71 (br s, 1H), 1.65 (s, 6H); ¹³C NMR (75.4 MHz, CDCl₃) δ 177.1 (C), 156.2 (C), 140.1 (C), 129.5 (CH), 124.1 (CH), 116.8 (CH), 97.3 (C), 83.9 (C), 25.1 (2 × CH₃); EI-LRMS *m*/*z* 339 (M⁺, 1), 295 (12), 254 (42), 212 (44), 128 (17), 86 (100), 58 (24); IR (KBr) 3453, 3418, 1673, 1563, 1439, 1151, 1134, 980, 958, 771, 576 cm⁻¹; HRMS calcd for C₁₀H₁₁ClINO₂, 338.9523; found, 338.9524.

2-(2-Bromo-3-chlorophenoxy)-2-methylpropanamide (17bb): Reaction of *O*-2-bromo-3-chlorophenyl-*N*,*N*-diethylcarbamate (15bb, 153 mg, 0.5 mmol) afforded 17bb (116 mg, 80%) as a white solid: mp 84–86 °C; ¹H NMR (300 MHz, CDCl₃) δ 7.26–7.13 (m, 2H), 7.01–6.94 (m, 2H), 6.11 (br s, 1H), 1.61 (s, 6H); ¹³C NMR (75.4 MHz, CDCl₃) δ 177.2 (C), 153.4 (C), 136.1 (C), 128.1 (CH), 125.1 (CH), 118.9 (CH), 118.1 (C), 84.0 (C), 24.9 (2 × CH₃); EI-LRMS *m*/*z* 291 (M⁺, 1), 249 (12), 214 (10), 212 (33), 168 (11), 86 (100), 58 (26); IR (KBr) 3467, 3156, 1698, 1570, 1445, 1260, 1149, 963, 544 cm⁻¹; HRMS calcd for C₁₀H₁₁BrClNO₂, 290.9662; found, 290.9650.

2-(2,3-Dichlorophenoxy)-2-methylpropanamide (17bc): 2,3-Dichlorophenol (81 mg, 0.5 mmol) (commercially available) was dissolved in dry DMF (0.75 mL) under N₂ and NaOH (60 mg, 1.5 mmol) was added. After 1 h at rt, 2-bromo-2-methylpropanamide (250 mg, 1.5 mmol) was added and the reaction was stirred for 2 h at rt (completion of the reaction was monitored by GC-MS). The reaction was quenched with H₂O and **17bc** (107 mg, 87%) was recovered as a white solid after filtration: mp

100–102 °C; ¹H NMR (300 MHz, CDCl₃) δ 7.26–7.09 (m, 2H), 7.05–6.89 (m, 2H), 6.21 (br s, 1H), 1.58 (s, 6H); ¹³C NMR (75.4 MHz, CDCl₃) δ 177.3 (C), 152.1 (C), 134.1 (C), 127.2 (CH), 126.7 (C), 125.3 (CH), 119.8 (CH), 84.1 (C), 24.8 (2 × CH₃); EI-LRMS *m*/*z* 249 (M⁺+2, 1), 247 (M⁺, 1), 212 (23), 203 (30), 162 (50), 126 (14), 86 (100), 58 (25); IR (KBr) 3474, 3155, 1699, 1450, 1264, 1145, 783, 550 cm⁻¹.

2-(3-Bromo-2-iodophenoxy)-2-methylpropanamide (17ca): Reaction of *O*-3-bromo-2-iodophenyl-*N,N*-diethylcarbamate (**15ca**, 199 mg, 0.5 mmol) afforded **17ca** (162 mg, 85%) as a white solid: mp 114–116 °C; ¹H NMR (300 MHz, CDCl₃) δ 7.35 (dd, *J* = 8.1, 1.1 Hz, 1H), 7.14 (t, *J* = 8.1 Hz, 1H), 6.89 (dd, *J* = 8.1, 1.1 Hz, 1H), 6.83 (br s, 1H), 5.82 (br s, 1H), 1.64 (s, 6H); ¹³C NMR (75.4 MHz, CDCl₃) δ 177.3 (C), 156.2 (C), 131.2 (C), 129.8 (CH), 127.4 (CH), 117.2 (CH), 100.3 (C), 83.9 (C), 25.0 (2 × CH₃); EI-LRMS *m/z* 341 (M⁺–CONH₂+2, 6), 339 (M⁺–CONH₂, 6), 300 (25), 298 (25), 258 (25), 256 (26), 207 (14), 86 (100), 58 (27); IR (KBr) 3461, 3146, 1674, 1434, 1146, 966, 911, 575 cm⁻¹; HRMS calcd for C₁₀H₁₁BrINO₂, 382.9018; found, 382.9005.

2-(2,3-Dibromophenoxy)-2-methylpropanamide (17cb): Reaction of *O*-2,3-dibromophenyl-*N*,*N*-diethylcarbamate (**15cb**, 174 mg, 0.5 mmol) afforded **17cb** (144 mg, 86%) as a white solid: mp 111–113 °C; ¹H NMR (300 MHz, CDCl₃) δ 7.35 (d, *J* = 7.8 Hz, 1H), 7.14–6.94 (m, 3H), 6.42 (br s, 1H), 1.60 (s, 6H); ¹³C NMR (75.4 MHz, CDCl₃) δ 177.3 (C), 153.2 (C), 128.6 (CH), 128.4 (CH), 126.3 (C), 120.3 (C), 119.5 (CH), 84.0 (C), 24.9 (2 × CH₃); EI-LRMS *m/z* 295 (M⁺–CONH₂+4, 5), 293 (M⁺–CONH₂+2, 11), 291 (M⁺–CONH₂, 5), 252 (26), 86 (100), 58 (22); IR (KBr) 3467, 3147, 1698, 1440, 1260, 1147, 953, 779, 548 cm⁻¹; HRMS calcd for C₁₀H₁₁Br₂NO₂, 334.9157; found, 334.9150.

2-(3-Bromo-2-chlorophenoxy)-2-methylpropanamide (17cc): Reaction of *O*-3-bromo-2chlorophenyl *N*,*N*-diethylcarbamate (15cc, 153 mg, 0.5 mmol) afforded 17cc (120 mg, 82%) as a white solid: mp 117–119 °C; ¹H NMR (300 MHz, CDCl₃) δ 7.37 (dd, *J* = 6.7, 2.7 Hz, 1H), 7.23–7.04 (m, 2H), 6.94 (br s, 1H), 5.67 (br s, 1H), 1.59 (s, 6H); ¹³C NMR (75.4 MHz, CDCl₃) δ 177.2 (C), 151.9 (C), 128.5 (CH), 127.7 (CH), 124.0 (CH), 120.4 (CH), 84.1 (C), 24.8 ($2 \times CH_3$); EI-LRMS *m/z* 293 (M⁺+2, 1), 291 (M⁺, 1), 258 (11), 249 (19), 247 (14), 208 (33), 206 (24), 86 (100), 58 (23); IR (KBr) 3471, 3153, 1699, 1446, 1263, 1149, 953, 912, 548 cm⁻¹; HRMS calcd for C₁₀H₁₁ClBrNO₂, 290.9662; found, 290.9667.

2-(2,3-Diiodophenoxy)-2-methylpropanamide (17da): Reaction of *O*-2,3-diiodophenyl *N,N*diethylcarbamate (**15da**, 222 mg, 0.5 mmol) afforded **17da** (179 mg, 83%) as a white solid: mp 131–133 °C; ¹H NMR (300 MHz, CDCl₃) δ 7.59 (dd, *J* = 7.7, 1.4 Hz, 1H), 7.01 (appt, *J* = 8.0 Hz, 1H), 6.91 (dd, *J* = 8.2, 1.4 Hz, 1H), 6.84 (br s, 1H), 6.29 (br s, 1H), 1.63 (s, 6H); ¹³C NMR (75.4 MHz, CDCl₃) δ 177.2 (C), 155.5 (C), 134.1 (CH), 130.3 (CH), 117.7 (CH), 109.5 (C), 106.4 (C), 83.9 (C), 25.1 (2 × CH₃); EI-LRMS *m/z* 431 (M⁺, 1), 387 (16), 346 (88), 304 (100), 260 (10), 218 (11), 86 (59), 58 (18); IR (KBr) 3465, 3263, 1682, 1429, 1141, 953, 564 cm⁻¹; HRMS calcd for C₁₀H₁₁I₂NO₂, 430.8879; found, 430.8891.

2-(2-Bromo-3-iodophenoxy)-2-methylpropanamide (17db): Reaction of *O*-2-bromo-3-iodophenyl *N,N*-diethylcarbamate (**15db**, 199 mg, 0.5 mmol) afforded **17db** (153 mg, 80%) as a white solid: mp 134–136 °C; ¹H NMR (400 MHz, CDCl₃) δ 7.58 (d, *J* = 7.6 Hz, 1H), 7.02 (d, *J* = 7.9 Hz, 1H), 6.98–6.92 (m, 2H), 6.27 (br s, 1H), 1.59 (s, 6H); ¹³C NMR (100.6 MHz, CDCl₃) δ 177.4 (C), 152.4 (C), 134.9 (CH), 129.2 (CH), 124.8 (C), 120.3 (CH), 102.8 (C), 84.2 (C), 24.9 (2 × CH₃); EI-LRMS *m/z* 385 (M⁺+2, 1), 383 (M⁺, 1), 341 (17), 339 (18), 304 (100), 300 (50), 298 (53), 86 (96); IR (KBr) 3444, 3184, 1680, 1566, 1437, 1154, 966, 764, 584 cm⁻¹; HRMS calcd for C₁₀H₁₁BrINO₂, 382.9018; found, 382.9001.

2-(2-Chloro-3-iodophenoxy)-2-methylpropanamide (17dc): Reaction of *O*-2-chloro-3-iodophenyl *N*,*N*-diethylcarbamate (**15dca**, 176 mg, 0.5 mmol) afforded **17dc** (133 mg, 79%) as a white solid: mp 130–132 °C; ¹H NMR (400 MHz, CDCl₃) δ 7.58 (dd, *J* = 8.1, 1.1 Hz, 1H), 7.06 (dd, *J* = 8.1, 1.1 Hz, 1H), 6.95 (br s, 1H), 6.90 (t, *J* = 8.1 Hz, 1H), 6.24 (br s, 1H), 1.57 (s, 6H); ¹³C NMR (100.6 MHz, CDCl₃) δ 177.3 (C), 151.0 (C), 134.9 (CH), 132.2 (C), 128.4 (CH), 121.4 (CH), 99.6 (C), 84.1 (C), 24.9 (2 × CH₃); EI-LRMS *m/z* 339 (M⁺, 1), 304 (38), 295 (25), 256 (19), 254 (59), 86 (100); IR (KBr) 3454,

3175, 1680, 1568, 1442, 1155, 968, 765, 586 cm⁻¹; HRMS calcd for C₁₀H₁₁ClINO₂, 338.9523; found, 338.9524.

General Procedure for the Synthesis of N-(2,3-Dihalophenyl)-2-hidroxy-2-methylpropanamides 18 from O-2,3-Dihalophenyl N,N'-Diethylcarbamates 15: To a solution of the corresponding carbamate 15^{16a} (1 equiv) in EtOH (10 mL/mmol) was added a large excess of NaOH (10 equiv) and the mixture was refluxed for 5-8 h (completion of the hydrolysis was monitored by GC-MS). After the mixture was cooled to rt, most of the EtOH was removed under reduced pressure and the residue was diluted with Et₂O and water. The organic phase was rejected and then, the aqueous solution was carefully neutralized with a 1 M HCl solution. The aqueous solution was extracted with Et₂O (3×30 mL), and the combined organic layers were washed with brine, dried over anhydrous Na₂SO₄, and the solvents evaporated under reduced pressure. Without further purification, the corresponding crude phenol 16 was dissolved in dry DMF (1.5 mL/mmol) under N2 and NaOH (3 equiv) was added to the mixture. After 1 h at rt, 2-bromo-2-methylpropanamide (3 equiv) was added and the reaction was stirred for 2 h at rt. After complete formation of the corresponding propanamide 17 (monitored by GC-MS), an excess of NaOH (9 equiv) was added and the mixture was heated at 60 °C for 2 h. The reaction was quenched with H_2O and the corresponding propanamide 18 was recovered as a solid after filtration, which was not further purified.

N-(3-Fluoro-2-iodophenyl)-2-hydroxy-2-methylpropanamide (18aa): Reaction of *O*-3-fluoro-2iodophenyl-*N*,*N*-diethylcarbamate (15aa, 674 mg, 2 mmol) afforded 18aa (536 mg, 83%) as a white solid: mp 95–97 °C; ¹H NMR (300 MHz, CDCl₃) δ 9.31 (br s, 1H), 8.13 (d, *J* = 8.3 Hz, 1H), 7.35–7.26 (m, 1H), 6.83 (t, *J* = 8.3 Hz, 1H), 2.71 (s, 1H), 1.58 (s, 6H); ¹³C NMR (75.4 MHz, CDCl₃) δ 175.0 (C), 161.8 (d, *J* = 243.7 Hz, C), 139.8 (d, *J* = 3.5 Hz, C), 130.5 (d, *J* = 9.0 Hz, CH), 116.5 (d, *J* = 2.9 Hz, CH), 111.2 (d, *J* = 23.8 Hz, CH), 78.1 (d, *J* = 27.9 Hz, C), 74.7 (C), 28.1 (2 × CH₃); EI-LRMS *m/z* 323 (M⁺, 27), 265 (33), 237 (100), 138 (19), 59 (81); IR (KBr) 3420, 3368, 3289, 1661, 1462, 1416, 776 cm⁻¹; HRMS calcd for C₁₀H₁₁FINO₂, 322.9819; found, 322.9812. *N*-(2-Bromo-3-fluorophenyl)-2-hydroxy-2-methylpropanamide (18ab): Reaction of *O*-2-bromo-3-fluorophenyl-*N*,*N*-diethylcarbamate (15ab, 580 mg, 2 mmol) afforded 18ab (425 mg, 77%) as a white solid: mp 102–104 °C; ¹H NMR (300 MHz, CDCl₃) δ 9.47 (br s, 1H), 8.20 (dt, *J* = 8.3, 1.4 Hz, 1H), 7.25 (td, *J* = 8.3, 6.2 Hz, 1H), 6.87 (td, *J* = 8.3, 1.4 Hz, 1H), 3.01 (s, 1H), 1.56 (s, 6H); ¹³C NMR (75.4 MHz, CDCl₃) δ 175.1 (C), 159.2 (d, *J* = 245.9 Hz, C), 137.2 (d, *J* = 2.2 Hz, C), 129.0 (d, *J* = 8.8 Hz, CH), 116.3 (d, *J* = 3.2 Hz, CH), 111.6 (d, *J* = 22.0 Hz, CH), 101.3 (d, *J* = 23.2 Hz, C), 74.7 (C), 28.0 (2 × CH₃); EI-LRMS *m/z* 277 (M⁺+2, 12), 275 (M⁺, 13), 219 (15), 217 (15), 191 (61), 189 (73), 59 (100); IR (KBr) 3326, 3310, 1665, 1601, 1469, 1422, 1252, 777 cm⁻¹; HRMS calcd for C₁₀H₁₁BrFNO₂, 274.9957; found, 274.9958.

N-(2-Chloro-3-fluorophenyl)-2-hydroxy-2-methylpropanamide (18ac): Reaction of *O*-2-chloro-3-fluorophenyl-*N*,*N*-diethylcarbamate (15ac, 490 mg, 2 mmol) afforded 18ac (351 mg, 76%) as a white solid: mp 106–108 °C; ¹H NMR (300 MHz, CDCl₃) δ 9.44 (br s, 1H), 8.23 (d, *J* = 8.4 Hz, 1H), 7.27–7.16 (m, 1H), 6.90 (t, *J* = 8.4 Hz, 1H), 2.84 (s, 1H), 1.56 (s, 6H); ¹³C NMR (75.4 MHz, CDCl₃) δ 174.9 (C), 158.2 (d, *J* = 247.4 Hz, C), 136.0 (d, *J* = 1.2 Hz, C), 128.0 (d, *J* = 8.7 Hz, CH), 116.0 (d, *J* = 3.4 Hz, CH), 111.5 (d, *J* = 20.7 Hz, CH), 111.0 (d, *J* = 20.0 Hz, C), 74.7 (C), 28.0 (2 × CH₃); EI-LRMS *m/z* 233 (M⁺+2, 7), 231 (M⁺, 21), 173 (25), 147 (28), 145 (97), 59 (100); IR (KBr) 3418, 3340, 1677, 1522, 1472, 1253, 1132, 782 cm⁻¹; HRMS calcd for C₁₀H₁₁ClFNO₂, 231.0462; found, 231.0462.

N-(3-Chloro-2-iodophenyl)-2-hydroxy-2-methylpropanamide (18ba): Reaction of *O*-3-chloro-2iodophenyl-*N*,*N*-diethylcarbamate (15ba, 3.53 g, 10 mmol) afforded 18ba (2.78 g, 82%) as a white solid: mp 113–115 °C; ¹H NMR (300 MHz, CDCl₃) δ 9.33 (br s, 1H), 8.21 (dd, *J* = 7.8, 1.5 Hz, 1H), 7.31–7.21 (m, 2H), 2.47 (s, 1H), 1.58 (s, 6H); ¹³C NMR (75.4 MHz, CDCl₃) δ 175.0 (C), 140.4 (C), 139.1 (C), 129.8 (CH), 125.1 (CH), 118.9 (CH), 95.1 (C), 74.7 (C), 28.0 (2 × CH₃); EI-LRMS *m/z* 341 (M⁺+2, 3), 339 (M⁺, 8), 281 (10), 253 (62), 194 (15), 154 (24), 59 (100); IR (KBr) 3398, 3291, 1662, 1575, 1539, 1444, 1396, 1126, 776 cm⁻¹; HRMS calcd for C₁₀H₁₁ClINO₂, 338.9523; found, 338.9514. *N*-(2-Bromo-3-chlorophenyl)-2-hydroxy-2-methylpropanamide (18bb): Reaction of *O*-2-bromo-3-chlorophenyl-*N*,*N*-diethylcarbamate (15bb, 612 mg, 2 mmol) afforded 18bb (454 mg, 78%) as a white solid: mp 107–109 °C; ¹H NMR (300 MHz, CDCl₃) δ 9.48 (br s, 1H), 8.34 (dd, *J* = 7.5, 2.3 Hz, 1H), 7.28–7.19 (m, 2H), 2.56 (s, 1H), 1.57 (s, 6H); ¹³C NMR (75.4 MHz, CDCl₃) δ 174.7 (C), 137.5 (C), 134.9 (C), 128.7 (CH), 125.5 (CH), 119.1 (CH), 114.4 (C), 74.8 (C), 28.1 (2xCH₃); EI-LRMS *m*/*z* 293 (M⁺+2, 5) 291 (M⁺, 4), 235 (5), 233 (5), 207 (35), 205 (27), 154 (14), 59 (100); IR (KBr) 3390, 3315, 1663, 1582, 1543, 1450, 1404, 777 cm⁻¹; HRMS calcd for C₁₀H₁₁BrClNO₂, 290.9662; found, 290.9661.

N-(2,3-Dichlorophenyl)-2-hydroxy-2-methylpropanamide (18bc): 2,3-Dichlorophenol (1.63 g, 10 mmol) (commercially available) was dissolved in dry DMF (15mL) under N₂ and NaOH (1.20 g, 30 mmol) was added. After 1 h at rt, 2-bromo-2-methylpropanamide (4.98 g, 30 mmol) was added and the reaction was stirred for 2 h at rt. After completion of the alkylation reaction (monitored by GC-MS), an excess of NaOH (3.60 g, 90 mmol) was added and the mixture was heated at 60 °C for 2 h. The reaction was quenched with H₂O and **18bc** (2.08 g, 84%) was isolated after filtration as a white solid: mp 109–111 °C; ¹H NMR (300 MHz, CDCl₃) δ 9.50 (br s, 1H), 8.37–8.29 (m, 1H), 7.22–7.15 (m, 2H), 3.11 (s, 1H), 1.55 (s, 6H); ¹³C NMR (75.4 MHz, CDCl₃) δ 175.1 (C), 136.0 (C), 132.8 (C), 127.8 (CH), 125.4 (CH), 122.0 (C), 118.9 (CH), 74.6 (C), 27.9 (2 × CH₃); EI-LRMS *m*/*z* 251 (M⁺+4, 2), 249 (M⁺+2, 12), 247 (M⁺, 21), 189 (20), 163 (56), 161 (89), 59 (100); IR (KBr) 3422, 3337, 1671, 1509, 1407, 1124, 778, 701 cm⁻¹; Anal. Calcd for C₁₀H₁₁Cl₂NO₂: C, 48.41; H, 4.47; N, 5.65. Found: C, 48.49; H, 4.47; N, 5.76.

N-(3-Bromo-2-iodophenyl)-2-hydroxy-2-methylpropanamide (18ca): Reaction of *O*-3-bromo-2iodophenyl-*N*,*N*-diethylcarbamate (15ca, 796 mg, 2 mmol) afforded 18ca (620 mg, 81%) as a white solid: mp 118–120 °C; ¹H NMR (300 MHz, CDCl₃) δ 9.33 (br s, 1H), 8.23 (dd, *J* = 8.1, 1.4 Hz, 1H), 7.40 (dd, *J* = 8.1, 1.4 Hz, 1H), 7.22 (t, *J* = 8.1 Hz, 1H), 2.55 (s, 1H), 1.57 (s, 6H); ¹³C NMR (75.4 MHz, CDCl₃) δ 174.9 (C), 140.5 (C), 130.4 (C), 130.1 (CH), 128.5 (CH), 119.4 (CH), 98.2 (C), 74.7 (C), 28.0 (2 × CH₃); EI-LRMS *m/z* 385 (M⁺+2, 3), 383 (M⁺, 3), 325 (4), 299 (24), 297 (25), 240 (10), 238 (10), 200 (15), 198 (15), 59 (100); IR (KBr) 3387, 3285, 1652, 1651, 1525, 1392, 776, 693 cm⁻¹; HRMS calcd for $C_{10}H_{11}BrINO_2$, 382.9018; found, 382.9012.

N-(2,3-Dibromophenyl)-2-hydroxy-2-methylpropanamide (18cb): Reaction of *O*-2,3dibromophenyl *N*,*N*-diethylcarbamate (15cb, 698 mg, 2 mmol) afforded 18cb (556 mg, 83%) as a white solid: mp 119–121 °C; ¹H NMR (300 MHz, CDCl₃) δ 9.51 (br s, 1H), 8.34 (dd, *J* = 8.1, 1.4 Hz, 1H), 7.36 (dd, *J*= 8.1, 1.4 Hz, 1H), 7.15 (t, *J* = 8.1 Hz, 1H), 3.01 (br s, 1H), 1.55 (s, 6H); ¹³C NMR (75.4 MHz, CDCl₃) δ 175.1 (C), 137.4 (C), 129.0 (CH), 128.9 (CH), 125.2 (C), 119.7 (CH), 116.6 (C), 74.6 (C), 28.0 (2 × CH₃); EI-LRMS *m/z* 339 (M⁺+4, 2), 337 (M⁺+2, 5), 335 (M⁺, 2), 279 (6), 253 (19), 251 (38), 249 (19), 58 (100); IR (KBr) 3444, 3224, 1668, 1575, 1567, 1515, 780 cm⁻¹; HRMS calcd for C₁₀H₁₁Br₂NO₂, 334.9157; found, 334.9165.

N-(3-Bromo-2-chlorophenyl)-2-hydroxy-2-methylpropanamide (18cc): Reaction of *O*-3-bromo-2chlorophenyl-*N*,*N*-diethylcarbamate (15cc, 612 mg, 2 mmol) afforded 18cc (448 mg, 77%) as a white solid: mp 114–116 °C; ¹H NMR (300 MHz, CDCl₃) δ 9.51 (br s, 1H), 8.36 (dd, *J* = 8.2, 1.1 Hz, 1H), 7.34 (dd, *J* = 8.2, 1.1 Hz, 1H), 7.10 (t, *J* = 8.2, 1H), 3.22 (s, 1H), 1.55 (s, 6H); ¹³C NMR (75.4 MHz, CDCl₃) δ 175.2 (C), 135.9 (C), 128.7 (CH), 128.2 (CH), 123.8 (C), 122.7 (C), 119.6 (CH), 74.5 (C), 27.9 (2 × CH₃); EI-LRMS *m*/*z* 295 (M⁺+4, 2), 293 (M⁺+2, 10) 291 (M⁺, 9), 258 (5), 256 (5), 235 (11), 233 (11), 209 (14), 207 (60), 205 (46), 200 (12), 198 (12), 125(9), 90 (12), 59 (100); IR (KBr) 3343, 3323, 1664, 1526, 1406, 1132, 777, 569 cm⁻¹; HRMS calcd for C₁₀H₁₁ClBrNO₂, 290.9662; found, 290.9672.

N-(2,3-Diiodophenyl)-2-hydroxy-2-methylpropanamide (18da): Reaction of *O*-2,3-diiodophenyl-*N*,*N*-diethylcarbamate (15da, 890 mg, 2 mmol) afforded 18da (680 mg, 79 %) as a white solid: mp 144–146 °C; ¹H NMR (300 MHz, CDCl₃) δ 9.28 (br s, 1H), 8.24 (dd, *J* = 8.2, 1.4 Hz, 1H), 7.67 (dd, *J* = 7.8, 1.4 Hz, 1H), 7.09 (appt, *J* = 8.0 Hz, 1H), 2.53 (br s, 1H), 1.57 (s, 6H); ¹³C NMR (75.4 MHz, CDCl₃) δ 175.1 (C), 140.0 (C), 135.4 (CH), 130.4 (CH), 120.2 (CH), 108.8 (C), 104.5 (C), 74.5 (C), 28.0 (2 × CH₃); EI-LRMS *m/z* 431 (M⁺, 21), 372 (8), 345 (85), 286 (62), 246 (44), 218 (14), 91 (15), 59 (100); IR (KBr) 3318, 1651, 1568, 1523, 1386, 773 cm⁻¹; HRMS calcd for $C_{10}H_{11}I_2NO_2$, 430.8879; found, 430.8873.

N-(2-Bromo-3-iodophenyl)-2-hydroxy-2-methylpropanamide (18db): Reaction of *O*-2-bromo-3iodophenyl-*N*,*N*-diethylcarbamate (15db, 796 mg, 2 mmol) afforded 18db (591 mg, 77%) as a white solid: mp 110–112 °C; ¹H NMR (400 MHz, CDCl₃) δ 9.47 (br s, 1H), 8.36 (dd, *J* = 8.1, 1.1 Hz, 1H), 7.60 (dd, *J* = 8.1, 1.1 Hz, 1H), 7.01 (t, *J* = 8.1 Hz, 1H), 3.01 (br s, 1H), 1.54 (s, 6H); ¹³C NMR (100.6 MHz, CDCl₃) δ 175.1 (C), 136.7 (C), 135.5 (CH), 129.5 (CH), 121.1 (C), 120.6 (CH), 101.5 (C), 74.5 (C), 27.9 (2 × CH₃); EI-LRMS *m*/*z* 385 (M⁺+2, 11), 383 (M⁺, 11), 327 (12), 325 (12), 304 (40), 299 (55), 297 (46), 286 (18), 246 (34), 207 (77), 59 (100); IR (KBr) 3334, 1661, 1578, 1529, 1392, 774 cm⁻¹; HRMS calcd for C₁₀H₁₁BrINO₂, 382.9018; found, 382.9001.

N-(2-Chloro-3-iodophenyl)-2-hydroxy-2-methylpropanamide (18dc): Reaction of *O*-2-chloro-3iodophenyl-*N*,*N*-diethylcarbamate (15dc, 706 mg, 2 mmol) afforded 18dc (508 mg, 75%) as a white solid: mp 101–103 °C; ¹H NMR (400 MHz, CDCl₃) δ 9.40 (br s, 1H), 8.33 (dd, *J* = 8.1, 1.2 Hz, 1H), 7.52 (dd, *J* = 8.1, 1.2 Hz, 1H), 6.89 (t, *J* = 8.1 Hz, 1H), 2.94 (s, 1H), 1.48 (s, 6H); ¹³C NMR (100.6 MHz, CDCl₃) δ 175.1 (C), 135.2 (CH), 135.1 (C), 128.8 (CH), 127.5 (C), 120.6 (CH), 98.2 (C), 74.6 (C), 27.9 (2 × CH₃); EI-LRMS *m*/*z* 341 (M⁺+2, 10), 339 (M⁺, 30), 304 (41), 281 (31), 255 (31), 253 (99), 246 (36), 59 (100); IR (KBr) 3343, 3325, 1662, 1568, 1528, 1397, 776 cm⁻¹; HRMS calcd for C₁₀H₁₁CIINO₂, 338.9523; found, 338.9522.

General Procedure for the Synthesis of *N*-(2,3-dihalophenyl)-2-hydroxy-2-methylpropanamides 18 from 3-Halo-2-iodoanisoles 19: BBr₃ (20 mL of a 1 M solution in CH₂Cl₂, 20 mmol) was added dropwise to a solution of the corresponding 3-halo-2-iodoanisole 19a or 19b (4 mmol), prepared as previously described,^{16b} in CH₂Cl₂ (120 mL) at -78 °C. The mixture was warmed to rt overnight, and then NaHCO₃ (1.68 g, 20 mmol) was added. The resulting mixture was cooled to 0 °C, and MeOH (70 mL) was added dropwise. After 30 min at 0 °C, the mixture was warmed to rt and stirred for 1 h. Most of the solvent was removed under reduced pressure and the residue was diluted with water and CH_2Cl_2 . The separated aqueous phase was extracted with CH_2Cl_2 (2 × 30 mL). The combined organic layers were dried over anhydrous Na₂SO₄ and concentrated under reduced pressure. Without further purification, the corresponding crude dihalophenol **16** was dissolved in anhydrous DMF (6 mL) under N₂ and NaOH (480mg, 12 mmol) was added to the mixture. After 1 h at rt, 2-bromo-2methylpropanamide (1.99 g, 12 mmol) was added and the reaction was stirred for 2 h at rt. After complete alkylation of **16** (monitored by GC-MS), NaOH (9 equiv) was added and the mixture was heated at 60 °C for 2 h. The reaction was quenched with H₂O and the corresponding propanamide **18ba** or **18ca** was recovered as a solid after filtration. Their spectroscopic data have been reported above.

General Procedure for the Synthesis of 2,3-Dihaloanilines 6 from Anilides 18: A solution of the corresponding *N*-(2,3-dihalophenyl)-2-hydroxy-2-methylpropanamide 18 (1 mmol) in 6 M HCI:EtOH (1:1) (20 mL) was refluxed for 5–6 h (completion of the hydrolysis was monitored by GC-MS). After the mixture was cooled to rt, most of the EtOH was removed under reduced pressure and the residue was diluted with EtOAc and water. The aqueous solution was carefully neutralized with a 1 M NaOH solution. The aqueous solution was extracted with EtOAc (3×15 mL), and the combined organic layers were dried over anhydrous Na₂SO₄, and the solvents evaporated under reduced pressure. The crude was purified by column chromatography on silica gel (hexane/EtOAc, 6/1) to afford the title compounds 6:

2-Bromo-3-fluoroaniline (6ab): Reaction of **18ab** (275 mg, 1 mmol) gave **6ab** (169 mg, 89%). Spectroscopic and characterization data are reported above.

2-Chloro-3-fluoroaniline (6ac): Reaction of **18ac** (231 mg, 1 mmol) gave **6ac** (96 mg, 66%). Spectroscopic and characterization data are reported above.

2-Bromo-3-chloroaniline (6bb):⁵⁶ Reaction of **18bb** (291 mg, 1 mmol) gave **6bb** (193 mg, 94%) as a white solid: mp 41–43 °C; ¹H NMR (300 MHz, CDCl₃) δ 7.02 (t, J = 8.0 Hz, 1H), 6.84 (dd, J = 8.0, 1.5 Hz, 1H), 6.63 (dd, J = 8.0, 1.5 Hz, 1H), 4.26 (br s, 2H); ¹³C NMR (75.4 MHz, CDCl₃) δ 146.1 (C), 135.1 (C), 128.4 (CH), 119.5 (CH), 113.5 (CH), 109.3 (C); EI-LRMS *m/z* 209 (M⁺+4, 23), 207 (M⁺+2, 38 100), 205 (M⁺, 77), 126 (16), 90 (30), 63 (12); IR (KBr) 3473, 3381, 1610, 1462, 1018, 769 cm⁻¹; HRMS calcd for C₆H₅ClBrN, 204.9294; found, 204.9293.

2,3-Dichloroaniline (6bc): Reaction of **18bc** (248 mg, 1 mmol) gave **6bc** (144 mg, 90%) as a white solid: mp 26–28 °C; ¹H NMR (300 MHz, CDCl₃) δ 6.97 (t, J = 8.0 Hz, 1H), 6.84 (dd, J = 8.0, 1.5 Hz, 1H), 6.63 (dd, J = 8.0, 1.5 Hz, 1H), 4.20 (br s, 2H); ¹³C NMR (75.4 MHz, CDCl₃) δ 144.6 (C), 132.9 (C), 127.6 (CH), 119.4 (CH), 117.3 (C), 113.7 (CH); EI-LRMS *m/z* 165 (M⁺+4, 9), 163 (M⁺+2, 61), 161 (M⁺,100), 126 (9), 90 (17), 63 (9); IR (KBr) 3479, 3390, 1615, 1464, 905, 768 cm⁻¹; HRMS calcd for C₆H₅Cl₂N, 160.9799; found, 160.9792.

2,3-Dibromoaniline (6cb): Reaction of **18cb** (335 mg, 1 mmol) gave **6cb** (223 mg, 89%) as a white solid: mp 41–43 °C (lit.⁵⁷ mp 45–46 °C) ; ¹H NMR (300 MHz, CDCl₃) δ 7.01 (dd, J = 7.8, 1.8 Hz, 1H), 6.95 (t, J = 7.8 Hz, 1H), 6.68 (dd, J = 7.8, 1.8 Hz, 1H), 4.28 (br s, 2H); ¹³C NMR (75.4 MHz, CDCl₃) δ 146.1 (C), 128.9 (CH), 125.7 (C), 122.9 (CH), 114.1 (CH), 111.5 (C); EI-LRMS *m/z* 253 (M⁺+4, 48), 251 (M⁺+2, 100), 249 (M⁺, 53), 172 (12), 170 (12), 90 (43); IR (KBr) 3382, 1611, 1455, 1287, 1014, 768, 695 cm⁻¹; HRMS calcd for C₆H₅Br₂N, 248.8789; found, 248.8777.

3-Bromo-2-chloroaniline (6cc): Reaction of **18cc** (291 mg, 1 mmol) gave **6cc** (195 mg, 95%) as a white solid: mp 31–33 °C; ¹H NMR (400 MHz, CDCl₃) δ 6.99 (dd, J = 8.0, 1.5 Hz, 1H), 6.90 (t, J = 8.0 Hz, 1H), 6.67 (dd, J = 8.0, 1.5 Hz, 1H), 4.16 (br s, 2H); ¹³C NMR (100.6 MHz, CDCl₃) δ 144.6 (C), 128.1 (CH), 123.2 (C), 122.8 (CH), 119.2 (C), 114.4 (CH); EI-LRMS *m/z* 209 (M⁺+4, 22), 207 (M⁺+2, 100), 205 (M⁺, 71), 126 (13), 90 (29), 63 (12); IR (KBr) 3480, 3388, 1615, 1462, 1435, 767 cm⁻¹; HRMS calcd for C₆H₅ClBrN, 204.9294; found, 204.9286.

General Procedure for the Synthesis of 4-Fluoro-2-substituted-1*H*-indoles 20 from 3aa: A mixture of 3aa (1 equiv), the corresponding alkyne (1.5 equiv), $PdCl_2(PPh_3)_2$ (3 mol%), CuI (5 mol%) and Et₂NH (1.5 equiv) in anhydrous DMA (5 mL/mmol) was heated for 4 h at 80 °C under N₂ (cyclization was completed as monitored by GC-MS). CH₂Cl₂ (20 mL) and water (20 mL) were added to

the cooled reaction mixture. The separated aqueous phase was extracted with CH_2Cl_2 (2 × 20 mL). The combined organic layers were washed with water (2 × 60 mL). The organic layer was dried over anhydrous Na₂SO₄ and concentrated at reduced pressure. The remaining residue was purified by column chromatography (hexane/EtOAc, 10/1) on silica gel affording the corresponding 4-fluoro-1*H*-indoles **20**:

4-Fluoro-2-phenyl-1*H***-indole (20a):** Treatment of **3aa** (167 mg, 0.5 mmol) with phenylacetylene (77 mg, 0.75 mmol), PdCl₂(PPh₃)₂ (10 mg, 3 mol%), CuI (5 mg, 5 mol%) and Et₂NH (54 mg, 0.75 mmol) afforded **20a** (92 mg, 87%) as a brown solid: mp 62–64 °C (lit.⁵⁸ mp 65–67 °C); ¹H NMR (300 MHz, CDCl₃) δ 8.45 (br s, 1H), 7.70–7.63 (m, 2H), 7.51–7.43 (m, 2H), 7.41–7.33 (m, 1H), 7.21–7.09 (m, 2H), 6.93 (dd, J = 2.2, 0.7 Hz, 1H), 6.84 (ddd, $J = 10.3, 7.4 \ 1.2$ Hz, 1H); ¹³C NMR (75.4 MHz, CDCl₃) δ 156.5 (d, J = 246.8 Hz, C), 139.3 (d, J = 11.2 Hz, C), 138.0 (C), 131.9 (C), 129.2 (2 × CH), 128.1 (CH), 125.3 (2 × CH), 122.8 (d, J = 7.6 Hz, CH), 118.6 (d, J = 22.4 Hz, C), 107.1 (d, J = 3.6 Hz, CH), 105.1 (d, J = 18.9 Hz, CH), 95.8 (CH); HRMS calcd for C₁₄H₁₀FN, 211.0797; found, 211.0787.

4-Fluoro-2-hexyl-1*H***-indole (20b):** Treatment of **3aa** (200 mg, 0.6 mmol) with 1-octyne (99 mg, 0.9 mmol), PdCl₂(PPh₃)₂ (13 mg, 3 mol%), CuI (6 mg, 5 mol%) and Et₂NH (66 mg, 0.9 mmol) afforded **20b** (102 mg, 78%) as a brown oil: R_f 0.45 (hexane/EtOAc, 5/1); ¹H NMR (300 MHz, CDCl₃) δ 7.93 (br s, 1H), 7.15–6.93 (m, 2H), 6.79 (ddd, J = 10.4, 6.9, 1.7 Hz, 1H), 6.35 (dd, J = 2.2, 0.8 Hz, 1H), 2.74 (t, J = 7.5 Hz, 2H), 1.80–1.62 (m, 2H), 1.47–1.21 (m, 6H), 0.94 (t, J = 6.9 Hz, 3H); ¹³C NMR (75.4, CDCl₃) δ 155.8 (d, J = 245.1 Hz, C), 140.2 (C), 138.5 (d, J = 11.9 Hz, C), 121.3 (d, J = 7.7 Hz, CH), 117.8 (d, J = 22.4 Hz, C), 106.5 (d, J = 3.4 Hz, CH), 104.5 (d, J = 19.1 Hz, CH), 95.4 (CH), 31.7 (CH₂), 29.14 (CH₂), 29.08 (CH₂), 28.2 (CH₂), 22.7 (CH₂), 14.2 (CH₃); EI-LRMS *m/z* 219 (M⁺, 27), 162 (32), 148 (100), 101 (9); HRMS calcd for C₁₄H₁₈FN, 219.1423; found, 219.1418.

General Procedure for the Synthesis of 3-Aryl-4-fluoro-2-sustituted-1*H*-indoles 21a-h: A mixture of 3aa (166 mg, 0.5 mmol), $Pd(OAc)_2$ (6 mg, 5 mol%), PPh_3 (26 mg, 20 mol%), K_2CO_3 (4 276 mg, 2 mmol) and the corresponding alkyne (0.6 mmol) in DMF (3 mL) was stirred under N₂ at 70 °C until the complete formation of the 2-alkynylacetamide was observed (monitored by GC-MS). Then, the

corresponding aryl bromide (0.6 mmol) was added and the reaction was stirred overnight at 70 °C. For the synthesis of **21c** and **21d**, the corresponding aryl bromide was added from the beginning of the reaction and the mixture was stirred under N₂ at 70 °C until the complete formation of the corresponding 2,3-disubstituted-4-fluoroindole was observed (monitored by GC-MS). In both cases, the resulting mixture was quenched with water, and the aqueous solution was extracted with EtOAc (3×15 mL). The combined organic layers were washed with water (2×30 mL) and dried over anhydrous Na₂SO₄. The solvent was removed under reduced pressure and the residue was purified by silica gel column chromatography (hexane/EtOAc) on silica gel to afford the title compounds **21**:

4-Fluoro-3-(2-nitrophenyl)-2-phenyl-1H-indole (21a): Treatment of **3aa** with phenylacetylene (61 mg, 0.6 mmol) for 1.5 h, further reaction with 1-bromo-2-nitrobenzene (121 mg, 0.6 mmol), and purification by column chromatography (hexane/EtOAc, 5/1) gave **21a** (119 mg, 72%) as a yellow-orange solid: mp 177–179 °C; ¹H NMR (300 MHz, CDCl₃) δ 8.47 (br s, 1H), 8.10–8.05 (m, 1H), 7.52–7.42 (m, 2H), 7.38–7.34 (m, 1H), 7.29 (s, 4H), 7.16 (t, J = 8.2 Hz, 2H), 7.13–7.06 (m, 1H), 6.74 (dd, J = 11.7, 7.70 Hz, 1H); ¹³C NMR (75.4 MHz, CDCl₃) δ 156.7 (d, J = 247.1 Hz, C), 150.0 (C), 138.2 (d, J = 10.4 Hz, C), 135.2 (d, J = 0.9 Hz, C), 134.6 (CH), 132.6 (CH), 131.4 (C), 130.7 (d, J = 0.6 Hz, C), 129.0 (2 × CH), 128.4 (CH), 128.1 (2 × CH), 128.1 (CH), 124.8 (CH), 123.3 (d, J = 8.0 Hz, CH), 116.9 (d, J = 18.6 Hz, C), 108.4 (d, J = 1.7 Hz, C), 107.5 (d, J = 3.7 Hz, CH), 105.9 (d, J = 19.2 Hz, CH); EI-LRMS m/z 332 (M⁺, 44), 285 (15), 105 (100), 77 (16); HRMS calcd for C₂₀H₁₃FN₂O₂, 332.0961; found, 332.0949.

2-Butyl-4-fluoro-3-(2-nitrophenyl)-1*H***-indole (21b):** Treatment of **3aa** with 1-hexyne (49 mg, 0.6 mmol) for 2.5 h, further reaction with 1-bromo-2-nitrobenzene (121 mg, 0.6 mmol), and purification by column chromatography (hexane/EtOAc, 5/1) gave **21b** (124 mg, 80%) as an orange solid: mp 85–87 °C; ¹H NMR (300 MHz, CDCl₃) δ 8.19 (br s, 1H), 8.08–8.03 (m, 1H), 7.65–7.58 (m, 1H), 7.52–7.45 (m, 2H), 7.12–7.08 (m, 1H), 7.08–7.00 (m, 1H), 6.70 (ddd, *J* = 11.1, 7.5, 1.2 Hz, 1H), 2.71–2.54 (m, 2H), 1.64–1.53 (m, 2H), 1.36–1.21 (m, 2H), 0.84 (t, *J* = 7.3 Hz, 3H); ¹³C NMR (75.4 MHz, CDCl₃) δ

156.2 (d, J = 245.7 Hz, C), 150.0 (C), 137.8 (d, J = 11.0 Hz, C), 137.2 (C), 134.2 (CH), 132.3 (CH), 130.5 (C), 127.8 (CH), 124.5 (CH), 122.1 (d, J = 7.8 Hz, CH), 116.2 (d, J = 18.8 Hz, C), 107.6 (d, J =1.6 Hz, C), 107.0 (d, J = 3.5 Hz, CH), 105.3 (d, J = 19.3 Hz, CH), 31.5 (CH₂), 25.8 (CH₂), 22.3 (CH₂), 13.8 (CH₃); EI-LRMS m/z 312 (M⁺, 100), 253 (86), 228 (71), 199 (25); IR (KBr) 3411, 2953, 2927, 1519, 1351, 1046, 779, 753, 740 cm⁻¹; HRMS calcd for C₁₈H₁₇FN₂O₂, 312.1274; found, 312.1276.

4-Fluoro-3-(3-methoxyphenyl)-2-phenyl-1*H***-indole (21c):** Treatment of **3aa** with phenylacetylene (61 mg, 0.6 mmol) and 3-bromoanisole (112 mg, 0.6 mmol) for 5 h, and purification by column chromatography (hexane/EtOAc, 10/1) gave **21c** (133 mg, 84%) as a brown solid: 120–122 °C; ¹H NMR (300 MHz, CDCl₃) δ 8.39 (s, 1H), 7.41–7.24 (m, 5H), 7.24–7.10 (m, 3H), 7.03 (s, 2H), 6.92–6.77 (m, 2H), 3.76 (s, 3H); ¹³C NMR (75.4 MHz, CDCl₃) δ 159.2 (C), 157.1 (d, *J* = 249.0 Hz, C), 138.3 (d, *J* = 10.8 Hz, C), 136.3 (C), 134.7 (C), 132.2 (C), 128.9 (CH), 128.7 (2 × CH), 128.4 (2 × CH), 128.0 (CH), 123.6 (d, *J* = 1.9 Hz, CH), 122.9 (d, *J* = 8.0 Hz, CH), 117.2 (d, *J* = 18.0 Hz, C), 116.3 (d, *J* = 2.6 Hz, CH), 113.1 (d, *J* = 3.0 Hz, C), 112.6 (CH), 107.1 (d, *J* = 3.7 Hz, CH), 105.9 (d, *J* = 20.1 Hz, CH), 55.2 (CH₃); EI-LRMS *m/z* 317 (M⁺, 100), 285 (10), 272 (20), 259 (4); HRMS calcd for C₂₁H₁₆FNO, 317.1216; found, 317.1216.

4-Fluoro-2-hexyl-3-(4-methoxy-3-methylphenyl)-1*H***-indole (21d):** Treatment of **3aa** with 1-octyne (66 mg, 0.6 mmol) and 4-bromo-2-methylanisole (120 mg, 0.6 mmol)) for 6 h, and purification by column chromatography (hexane/EtOAc, 10/1) gave **21d** (95 mg, 56%) as a brown solid: mp 211–213 °C; ¹H NMR (300 MHz, CDCl₃) δ 8.06 (br s, 1H), 7.27 (s, 2H), 7.15–7.02 (m, 2H), 6.92 (d, *J* = 8.6 Hz, 1H), 6.77 (dd, *J* = 10.0, 7.3 Hz, 1H), 3.91 (s, 3H), 2.76 (t, *J* = 7.7 Hz 2H), 2.32 (s, 3H), 1.71–1.61 (m, 2H), 1.40–1.20 (m, 6H), 0.90 (t, *J* = 6.6 Hz, 3H); ¹³C NMR (75.4 MHz, CDCl₃) δ 156.6 (d, *J* = 247.4 Hz, C), 156.4 (C), 137.9 (d, *J* = 11.4 Hz, C), 136.3 (C), 132.9 (d, *J* = 1.9 Hz, CH), 130.5 (d, *J* = 2.1 Hz, C), 128.8 (d, *J* = 1.9 Hz, CH), 127.9 (C), 127.1 (C), 125.8 (CH), 121.6 (d, *J* = 8.0 Hz, CH), 116.6 (d, *J* = 18.1 Hz, C), 112.4 (d, *J*=2.6 Hz, C), 109.5 (CH), 106.5 (d, *J* = 3.5 Hz, CH), 105.2 (d, *J* = 20.2 Hz, CH), 55.4 (CH₃), 31.6 (CH₂), 29.9 (CH₂), 29.1 (CH₂), 26.1 (CH₂), 22.7 (CH₂), 16.5 (CH₃),

14.2 (CH₃); EI-LRMS *m/z* 339 (M⁺, 100), 295 (21), 268 (43), 253 (12), 237 (23), 224 (36); HRMS calcd for C₂₂H₂₆FNO, 339.1998; found, 339.1996.

3-(4-Fluoro-2-(thiophen-3-yl)-1*H***-indol-3-yl)benzonitrile** (21e): Treatment of **3aa** with 3ethynylthiophene (64 mg, 0.6 mmol) for 2.5 h, further reaction with 3-bromobenzonitrile (108 mg, 0.6 mmol), and purification by column chromatography (hexane/EtOAc, 10/1) gave **21e** (136 mg, 86%) as a brown solid; ¹H NMR (300 MHz, DMSO-d₆) δ 11.95 (br s, 1H), 7.82–7.73 (m, 2H), 7.69 (ddd, J = 7.8, 3.1, 1.6 Hz, 1H), 7.62–7.49 (m, 3H), 7.27 (d, J = 8.0 Hz, 1H), 7.11 (td, J = 8.0, 5.1 Hz, 1H), 6.92 (dd, J = 3.9, 2.6 Hz, 1H), 6.77 (dd, J = 11.8, 7.3 Hz, 1H); ¹³C NMR (75.4 MHz, DMSO-d₆) δ 155.9 (d, J = 245.2 Hz, C), 138.3 (d, J = 10.8 Hz, C), 136.7 (C), 135.7 (C), 134.0 (d, J = 1.9 Hz, C), 132.0 (CH), 131.3 (C), 130.4 (CH), 129.3 (CH), 127.0 (CH), 126.8 (CH), 123.8 (CH), 122.5 (d, J = 7.9 Hz, C), 118.9 (CH), 116.0 (d, J = 17.7 Hz, C), 111.2 (CH), 108.9 (d, J = 2.7 Hz, C), 108.0 (d, J = 3.4 Hz, CH), 104.9 (d, J = 19.4 Hz, CH); EI-LRMS *m*/*z* 318 (M⁺, 100), 285 (11), 273 (9); HRMS calcd for C₁₉H₁₁FN₂S, 318.0627; found, 318.0621.

2-Cyclohexenyl-4-fluoro-3-(4-nitrophenyl)-1*H***-indole (21f):** Treatment of **3aa** with 1ethynylcyclohexene (63 mg, 0.6 mmol) for 2.5 h, further reaction with 4-bromonitrobenzene (120 mg, 0.6 mmol), and purification by column chromatography (hexane/EtOAc, 5/1) gave **21f** (142 mg, 85%) as an orange solid: mp 239–241 °C; ¹H NMR (300 MHz, DMSO-d₆) δ 11.7 (s, 1H), 8.19 (d, *J* = 8.1 Hz, 2H), 7.62 (d, *J* = 7.5 Hz, 2H), 7.21 (d, *J* = 8.1 Hz, 1H), 7.07 (dd, *J* = 12.7, 7.7 Hz, 1H), 6.76 (dd, *J* = 11.9, 7.7 Hz, 1H), 5.88 (s, 1H), 2.19–1.96 (m, 4H), 1.65–1.46 (m, 4H); ¹³C NMR (75.4, DMSO-d₆) δ 155.7 (d, *J* = 245.0 Hz, C), 145.3 (C), 143.4 (C), 139.2 (C), 138.0 (d, *J* = 11.0 Hz, C), 131.1 (d, *J* = 3.0 Hz, 2 × CH), 130.7 (CH), 129.0 (CH), 122.9 (2 × CH), 122.2 (d, *J* = 8.0 Hz, C), 115.1 (d, *J* = 17.7 Hz, C), 108.3 (d, *J* = 2.8 Hz, C), 108.0 (d, *J* = 3.2 Hz, CH), 105.0 (d, *J* = 20.0 Hz, CH), 27.5 (CH₂), 25.2 (CH₂), 22.2 (CH₃), 21.4 (CH₃); EI-LRMS *m/z* 336 (M⁺, 100), 290 (35), 261 (24), 248 (29), 235 (21), 222 (10); HRMS calcd for C₂₀H₁₇FN₂O₂, 336.1274; found, 336.1274. **3-(4-Fluoro-2-(4-methoxyphenyl)-1***H***-indol-3-yl)benzonitrile (21g):** Treatment of **3aa** with *p*-tolylacetylene (79 mg, 0.6 mmol) for 4 h, further reaction with 3-bromobenzonitrile (108 mg, 0.6 mmol), and purification by column chromatography (hexane/EtOAc, 10/1) gave **21g** (153 mg, 90%) as a pale brown solid: mp 186–188 °C; ¹H NMR (300 MHz, CDCl₃) δ 8.43 (br s, 1H), 7.69 (d, *J* = 1.7 Hz, 1H), 7.67–7.62 (m, 1H), 7.56–7.52 (m, 1H), 7.43 (t, *J* = 7.8 Hz, 1H), 7.25–7.19 (m, 3H), 7.18–7.10 (m, 1H), 6.87 (d, *J* = 8.9 Hz, 2H), 6.83–6.78 (m, 1H), 3.82 (s, 3H); ¹³C NMR (75.4, CDCl₃) δ 159.9 (C), 156.7 (d, *J* = 248.0 Hz, C), 138.2 (d, *J* = 10.7 Hz, C), 136.7 (C), 135.6 (d, *J* = 2.4 Hz, CH), 134.4 (d, *J* = 2.6 Hz, CH), 130.0 (CH), 129.8 (2 × CH), 128.8 (CH), 123.7 (C), 123.1 (d, *J* = 8.0 Hz, CH), 119.3 (C), 116.8 (d, *J* = 18.1 Hz, C), 114.6 (2 × CH), 112.1 (C), 110.1 (C), 107.2 (d, *J* = 3.7 Hz, CH), 106.2 (d, *J* = 20.0 Hz, CH), 55.4 (CH₃); EI-LRMS *m*/z 342 (M⁺, 100), 297 (17), 272 (4); HRMS calcd for C₂₂H₁₅FN₂O, 342.1168; found, 342.1172.

2-(4-Fluoro-2-hexyl-1*H***-indol-3-yl)benzonitrile (21h):** Treatment of **3aa** with 1-octyne (66 mg, 0.6 mmol) for 2.5 h, further reaction with 2-bromobenzonitrile (108 mg, 0.6 mmol), and purification by column chromatography (hexane/EtOAc, 10/1) gave **21h** (73 mg, 46%) as a pale brown solid: mp 100–102 °C; ¹H NMR (300 MHz, CDCl₃) δ 8.39 (br s, 1H), 7.76 (d, J = 7.5, 1.4 Hz, 1H), 7.62 (td, J = 7.5, 1.4 Hz, 1H), 7.56–7.49 (m, 1H), 7.43 (td, J = 7.5, 1.4 Hz, 1H), 7.14–7.00 (m, 2H), 6.76 (ddd, J = 11.2, 7.5, 1.1 Hz, 1H), 2.80–2.57 (m, 2H), 1.73–1.46 (m, 2H), 1.34–1.08 (m, 6H), 0.82 (t, J = 6.9 Hz, 3H); ¹³C NMR (75.4, CDCl₃) δ 156.2 (d, J = 246.6 Hz, C), 139.7 (C), 138.1 (C), 137.8 (d, J = 10.9 Hz, C), 132.7 (CH), 132.4 (d, J = 1.7 Hz, CH), 132.1 (CH), 127.1 (CH), 122.3 (d, J = 7.9 Hz, CH), 119.1 (C), 116.4 (d, J = 18.5 Hz, C), 114.2 (C), 108.8 (d, J = 2.0 Hz, C), 107.0 (d, J = 3.6 Hz, CH), 105.6 (d, J = 19.5 Hz, CH), 31.5 (CH₂), 29.3 (CH₂), 28.9 (CH₂), 26.4 (CH₂), 22.6 (CH₂), 14.1 (CH₃); EI-LRMS *m*/z 320 (M⁺, 74), 263 (22), 249 (100), 229 (22), 84 (18); HRMS calcd for C₂₁H₂₁FN₂, 320.1689; found, 320.1691.

Synthesis of 4-Fluoro-3-(3-methoxyphenyl)-2-thiophen-3-yl-1*H***-indole (21i):** A mixture of **3aa** (100 mg, 0.3 mmol), PdCl₂(PPh₃)₂ (6.3 mg, 0.009 mmol), CuI (1.4 mg, 0.006 mmol) and 3-

ethynylthiophene (39 mg, 0.36 mmol) in Et₃N (1.5 mL) was charged in a 10 mL sealed tube under N₂ and irradiated in the microwave cavity at 60 °C for 25 min. Then, 3-iodoanisole (84 mg, 0.36 mmol) and MeCN (1.5 mL) were added and the mixture was irradiated for 30 min at 90 °C. The reaction was cooled to rt and then, EtOAc (10 mL) and water (10 mL) were added. The separated aqueous phase was extracted with EtOAc (2 × 10 mL), and the combined organic layers were dried over anhydrous Na₂SO₄ and concentrated under reduced pressure. The crude product was purified by column chromatography on silica gel (hexane/EtOAc, 10/1) to afford **21i** (72 mg, 75%) as a brown oil: R_f 0.50 (hexane/EtOAc, 5/1); ¹H NMR (400 MHz, CDCl₃) δ 8.45 (br s, 1H), 7.31 (d, *J* = 8.0 Hz, 1H), 7.26–7.22 (m, 2H), 7.18–7.05 (m, 4H), 6.98 (ddd, *J* = 4.2, 2.2, 0.5 Hz, 1H), 6.95–6.90 (m, 1H), 6.84–6.77 (m, 1H), 3.79 (s, 3H); ¹³C NMR (100.8 MHz, CDCl₃) δ 159.3 (C), 157.0 (d, *J* = 248.9 Hz, C), 138.1 (d, *J* = 10.7 Hz, C), 136.4 (C), 132.9 (C), 130.5 (C), 129.0 (CH), 127.0 (CH), 126.1 (C), 126.0 (CH), 123.6 (d, *J* = 1.7 Hz, CH), 123.0 (d, *J* = 7.9 Hz, CH), 122.4 (CH), 117.4 (d, *J* = 18.0 Hz, C), 116.3 (d, *J* = 2.1 Hz, CH), 112.9 (CH), 107.0 (d, *J* = 3.7 Hz, CH), 105.8 (d, *J* = 19.9 Hz, CH), 55.3 (CH₃); EI-LRMS *m/z* 323 (M⁺, 100), 291 (14), 280 (17), 246 (9), 235 (8); HRMS calcd for C₁₉H₄FNOS, 323.0780; found, 323.0789.

General Procedure for the Synthesis of 2-Alkynyl-3-haloanilides 22: A mixture of the corresponding *N*-(3-halo-2-iodophenyl)propanamide 18ba or 18ca (1 equiv), alkyne (1.5 equiv when X = Cl, or 1.2 equiv when X = Br), PdCl₂(PPh₃)₂ (3 mol%), CuI (5 mol%) and Et₂NH (1.5 equiv) in anhydrous DMF (4 mL/mmol) was stirred under N₂ at 40, 50 or 80 °C until complete consumption of starting material, as monitored by GC-MS (2–6 h). CH₂Cl₂ (20 mL/mmol) and 0.5 M HCl (20 mL/mmol) were added to the cooled reaction mixture. The separated aqueous phase was extracted with CH₂Cl₂ (2 × 20 mL). The combined organic layers were washed with water (2 × 40 mL). The organic layer was dried over anhydrous Na₂SO₄ and concentrated at reduced pressure. The remaining residue was purified by column chromatography on silica gel (hexane/EtOAc, 5/1) to afford the title products 22.

N-(3-Chloro-2-(2-phenylethynyl)phenyl)-2-hydroxy-2-methylpropanamide (22ba): Reaction of 18ba (339 mg, 1 mmol) with 1-phenylacetylene (153 mg, 1.5 mmol) for 2 h at 80 °C afforded 22ba (269 mg, 86%) as a white solid: mp 139–141 °C; ¹H NMR (300 MHz, CDCl₃) δ 9.83 (br s, 1H), 8.42 (dd, *J* = 8.2, 1.1 Hz, 1H), 7.65–7.57 (m, 2H), 7.40–7.34 (m, 3H), 7.24 (t, *J* = 8.2 Hz, 1H), 7.15 (dd, *J* = 8.2, 1.1 Hz, 1H), 2.35 (br s, 1H), 1.58 (s, 6H); ¹³C NMR (75.4 MHz, CDCl₃) δ 174.7 (C), 140.2 (C), 135.7 (C), 131.8 (2 × CH), 129.9 (CH), 129.2 (CH), 128.7 (2 × CH), 124.2 (CH), 122.4 (C), 116.8 (CH), 112.9 (C), 101.7 (C), 81.6 (C), 74.8 (C), 28.1 (2 × CH₃); EI-LRMS *m*/*z* 315 (M⁺+2, 17), 313 (M⁺, 51), 254 (54), 229 (33), 227 (100), 190 (27), 59 (41); IR (KBr) 3365, 3321, 1665, 1571, 1534, 1452, 759, 692 cm⁻¹; HRMS calcd for C₁₈H₁₆CINO₂, 313.0870; found, 313.0857.

N-(3-Chloro-2-(hex-1-ynyl)phenyl)-2-hydroxy-2-methylpropanamide (22bb): Reaction of 18ba (339 mg, 1 mmol) with 1-hexyne (123 mg, 1.5 mmol) for 2.5 h at 80 °C afforded 22bb (263 mg, 90%) as a pale brown solid: mp 66–68 °C; ¹H NMR (300 MHz, CDCl₃) δ 9.65 (br s, 1H), 8.37 (d, *J* = 8.1 Hz, 1H), 7.24–7.07 (m, 2H), 2.55 (t, *J* = 6.9 Hz, 2H), 2.45 (br s, 1H), 1.70–1.46 (m, 4H), 1.56 (s, 6H), 0.95 (t, *J* = 7.1 Hz, 3H); ¹³C NMR (75.4 MHz, CDCl₃) δ 174.8 (C), 140.2 (C), 135.6 (C), 129.0 (CH), 124.1 (CH), 116.7 (CH), 113.5 (C), 103.7 (C), 74.5 (C), 73.1 (C), 30.7 (CH₂), 28.1 (2 × CH₃), 22.1 (CH₂), 19.6 (CH₂), 13.7 (CH₃); EI-LRMS *m/z* 295 (M⁺+2, 17), 293 (M⁺, 51), 207 (48), 193 (41), 178 (64), 164 (88), 59 (100); IR (KBr) 3419, 3322, 1670, 1572, 1516, 1450, 981 cm⁻¹; HRMS calcd for C₁₆H₂₀CINO₂, 293.1183; found, 293.1184.

N-(3-Chloro-2-(hept-1-ynyl)phenyl)-2-hydroxy-2-methylpropanamide (22bc): Reaction of 18ba (339 mg, 1 mmol) with 1-hetptyne (144 mg, 1.5 mmol) for 2.5 h at 80 °C afforded 22bc (248 mg, 81%) as a pale brown solid: mp 76–78 °C; ¹H NMR (300 MHz, CDCl₃) δ 9.77 (br s, 1H), 8.32 (dd, *J* = 7.6, 1.8 Hz, 1H), 7.15–7.05 (m, 2H), 3.49 (s, 1H), 2.49 (t, *J* = 7.1 Hz, 2H), 1.68–1.56 (m, 2H), 1.53 (s, 6H), 1.47–1.21 (m, 4H), 0.88 (t, *J* = 7.1 Hz, 3H); ¹³C NMR (75.4 MHz, CDCl₃) δ 175.3 (C), 140.0 (C), 135.6 (C), 128.8 (CH), 124.0 (CH), 116.6 (CH), 113.6 (C), 103.8 (C), 74.2 (C), 73.0 (C), 31.1 (CH₂), 28.2 (CH₂), 27.9 (2 × CH₃), 22.2 (CH₂), 19.7 (CH₂), 14.0 (CH₃); EI-LRMS *m/z* 309 (M⁺+2, 7), 307 (M⁺, 21),

206 (20), 180 (35), 164 (44), 59 (100); IR (KBr) 3311, 2953, 1662, 1569, 1520, 1453, 1139, 790, 731 cm⁻¹; HRMS calcd for C₁₇H₂₂ClNO₂, 307.1339; found, 307.1342.

N-(3-Chloro-2-(2-cyclohexenylethynyl)phenyl)-2-hydroxy-2-methylpropanamide (22bd): Reaction of 18ba (339 mg, 1 mmol) with 1-ethynylcyclohexene (159 mg, 1.5 mmol) for 3 h at 80 °C afforded 22bd (253 mg, 80%) as a white solid: mp 145–147 °C; ¹H NMR (300 MHz, CDCl₃) δ 9.67 (br s, 1H), 8.36 (dd, *J* = 8.1, 1.3 Hz, 1H), 7.17 (t, *J* = 8.1 Hz, 1H), 7.10 (dd, *J* = 8.1, 1.3 Hz, 1H), 6.36–6.30 (m, 1H), 2.80 (s, 1H), 2.30–2.22 (m, 2H), 2.18–2.10 (m, 2H), 1.72–1.57 (m, 4H), 1.55 (s, 6H); ¹³C NMR (75.4 MHz, CDCl₃) δ 174.9 (C), 139.7 (C), 137.0 (CH), 135.4 (C), 129.2 (CH), 124.1 (CH), 120.3 (C), 116.6 (CH), 113.4 (C), 103.8 (C), 79.0 (C), 74.5 (C), 29.0 (CH₂), 28.0 (2 × CH₃), 26.0 (CH₂), 22.3 (CH₂), 21.5 (CH₂); EI-LRMS *m*/*z* 319 (M⁺+2, 23), 317 (M⁺, 72), 281 (25), 231 (57), 207 (100), 180 (26), 59 (55); IR (KBr) 3372, 3320, 1652, 1572, 1532, 1450, 1435, 1197, 1184, 778, 725 cm⁻¹; HRMS calcd for C₁₈H₂₀ClNO₂, 317.1183; found, 317.1190.

N-(3-Chloro-2-(2-(trimethylsilyl)ethynyl)phenyl)-2-hydroxy-2-methylpropanamide (22be): Reaction of 18ba (339 mg, 1 mmol) with trimethylsilylacetylene (147 mg, 1.5 mmol) for 5.5 h at 40 °C afforded 22be (251 mg, 81%) as a pale brown solid: mp 144–146 °C; ¹H NMR (300 MHz, CDCl₃) δ 9.66 (br s, 1H), 8.37 (dd, J = 8.3, 0.9 Hz, 1H), 7.21 (t, J = 8.3 Hz, 1H), 7.09 (dd, J = 8.3, 0.9 Hz, 1H), 2.60 (br s, 1H), 1.55 (s, 6H), 0.29 (d, J = 0.9 Hz, 9H); ¹³C NMR (75.4 MHz, CDCl₃) δ 175.0 (C), 140.8 (C), 135.8 (C), 130.0 (CH), 124.1 (CH), 116.8 (CH), 112.8 (C), 108.1 (C), 96.6 (C), 74.6 (C), 28.1 (2 × CH₃), 0.0 (3 × CH₃); EI-LRMS *m/z* 311 (M⁺+2, 10), 309 (M⁺, 29), 236 (100), 208 (39); HRMS calcd for C₁₅H₂₀CINO₂Si, 309.0952; found, 309.951.

N-(3-Bromo-2-(2-phenylethynyl)phenyl)-2-hydroxy-2-methylpropanamide (22ca): Reaction of 18ca (383 mg, 1 mmol) with phenylacetylene (122 mg, 1.2 mmol) for 3.5 h at 50 °C afforded 22ca (285 mg, 80%) as a white solid: mp 131–133 °C; ¹H NMR (300 MHz, CDCl₃) δ 9.86 (br s, 1H), 8.44 (dd, *J* = 8.2, 1.0 Hz, 1H), 7.63–7.58 (m, 2H), 7.38–7.29 (m, 4H), 7.13 (t, *J* = 8.2 Hz, 1H), 2.87 (s, 1H), 1.55 (s, 6H); ¹³C NMR (75.4 MHz, CDCl₃) δ 175.0 (C), 140.1 (C), 131.7 (2 × CH), 130.1 (CH), 129.2 (CH), 47

128.6 (2 × CH), 127.3 (CH), 125.0 (C), 122.3 (C), 117.3 (CH), 115.0 (C), 101.1 (C), 83.4 (C), 74.7 (C), 28.0 (2 × CH₃); EI-LRMS m/z 359 (M⁺+2, 62), 357 (M⁺, 62), 300 (60), 298 (58), 273 (100), 271 (100), 191 (60), 165 (53), 59 (83); IR (KBr) 3372, 3312, 1661, 1566, 1532, 1446, 1200, 1131, 752, 726, 689 cm⁻¹; HRMS calcd for C₁₈H₁₆BrNO₂, 357.0364; found, 357.0368.

N-(3-Bromo-2-(hex-1-ynyl)phenyl)-2-hydroxy-2-methylpropanamide (22cb): Reaction of 18ca (576 mg, 1.5 mmol) with 1-hexyne (148 mg, 1.8 mmol) for 3.5 h at 50 °C afforded 22cb (429 mg, 85%) as a pale brown solid: mp 70–72 °C; ¹H NMR (300 MHz, CDCl₃) δ 9.76 (br s, 1H), 8.36 (dd, J = 8.2, 1.0 Hz, 1H), 7.25 (dd, J = 8.2, 1.0 Hz, 1H), 7.05 (t, J = 8.2 Hz, 1H), 3.42 (s, 1H), 2.50 (t, J = 7.0 Hz, 2H), 1.64–1.43 (m, 4H), 1.52 (s, 6H), 0.91 (t, J = 7.2 Hz, 3H); ¹³C NMR (75.4 MHz, CDCl₃) δ 175.3 (C), 140.1 (C), 129.2 (CH), 127.2 (CH), 125.0 (C), 117.1 (CH), 115.6 (C), 103.1 (C), 74.8 (C), 74.2 (C), 30.5 (CH₂), 27.9 (2 × CH₃), 22.1 (CH₂), 19.5 (CH₂), 13.7 (CH₃); EI-LRMS *m*/*z* 339 (M⁺+2, 37), 337 (M⁺, 36), 253 (29), 251 (30), 226 (50), 210 (51), 157 (25), 129 (26), 59 (100); IR (KBr) 3419, 3319, 1673, 1567, 1520, 1427, 980, 729 cm⁻¹; HRMS calcd for C₁₆H₂₀BrNO₂, 337.0677; found, 337.0676.

N-(3-Bromo-2-(hept-1-ynyl)phenyl)-2-hydroxy-2-methylpropanamide (22cc): Reaction of 18ca (383 mg, 1 mmol) with 1-heptyne (115 mg, 1.2 mmol) for 3.5 h at 50 °C afforded 22cc (277 mg, 79%) as a white solid: mp 79–81 °C; ¹H NMR (300 MHz, CDCl₃) δ 9.78 (s, 1H), 8.35 (dd, *J* = 8.2, 0.8 Hz, 1H), 7.24 (dd, *J* = 8.2, 0.8 Hz, 1H), 7.03 (t, *J* = 8.2 Hz, 1H), 3.58 (s, 1H), 2.47 (t, *J* = 7.2 Hz, 2H), 1.68–1.57 (m, 2H), 1.52 (s, 6H), 1.49–1.24 (m, 4H), 0.87 (t, *J* = 7.2 Hz, 3H); ¹³C NMR (75.4 MHz, CDCl₃) δ 175.4 (C), 140.1 (C), 129.1 (CH), 127.1 (CH), 125.0 (C), 117.1 (CH), 115.6 (C), 103.2 (C), 74.8 (C), 74.2 (C), 31.1 (CH₂), 28.2 (CH₂), 27.8 (2 × CH₃), 22.2 (CH₂), 19.7 (CH₂), 14.0 (CH₃); EI-LRMS *m*/*z* 353 (M⁺+2, 15), 351 (M⁺, 15), 226 (28), 210 (30), 157 (21), 59 (100); IR (KBr) 3295, 2930, 1661, 1564, 1520, 1449, 1130, 981, 788, 730 cm⁻¹; HRMS calcd for C₁₇H₂₂BrNO₂, 351.0834; found, 351.0822.

N-(3-Bromo-2-(2-cyclohexenylethynyl)phenyl)-2-hydroxy-2-methylpropanamide(22cd):Reaction of 18ca (383 mg, 1 mmol) with 1-ethynylcyclohexene (127 mg, 1.2 mmol) for 5 h at 50 °C

afforded **22cd** (310 mg, 86%) as a white solid: mp 154–156 °C; ¹H NMR (300 MHz, CDCl₃) δ 9.65 (br s, 1H), 8.42 (dd, *J* = 8.2, 1.1 Hz, 1H), 7.29 (dd, *J* = 8.2, 1.1 Hz, 1H), 7.12 (t, *J* = 8.2 Hz, 1H), 6.37–6.32 (m, 1H), 2.48 (br s, 1H), 2.32–2.22 (m, 2H), 2.21–2.12 (m, 2H), 1.77–1.58 (m, 4H), 1.56 (s, 6H); ¹³C NMR (75.4 MHz, CDCl₃) δ 174.7 (C), 139.9 (C), 137.0 (CH), 129.6 (CH), 127.2 (CH), 124.9 (C), 120.4 (C), 117.2 (CH), 115.4 (C), 103.2 (C), 80.9 (C), 74.7 (C), 29.0 (CH₂), 28.1 (2 × CH₃), 26.0 (CH₂), 22.3 (CH₂), 21.5 (CH₂); EI-LRMS *m*/*z* 363 (M⁺+2, 100), 361 (M⁺, 100), 277 (53), 275 (53), 167 (34), 59 (63); IR (KBr) 3376, 3318, 2929, 1653, 1566, 1530, 1446, 1433, 976, 775, 724 cm⁻¹; HRMS calcd for C₁₈H₂₀BrNO₂, 361.0677; found, 361.0677.

N-(3-Bromo-2-(2-(trimethylsilyl)ethynyl)phenyl)-2-hydroxy-2-methylpropanamide (22ce): Reaction of 18ca (383 mg, 1 mmol) with trimethylsilylacetylene (147 mg, 1.5 mmol) for 3 h at 40 °C afforded 22ce (251 mg, 71%) as a pale brown solid: mp 150–152 °C; ¹H NMR (300 MHz, CDCl₃) δ 9.70 (br s, 1H), 8.40 (dt, J = 8.2, 0.9 Hz, 1H), 7.27 (td, J = 8.2, 0.9 Hz, 1H), 7.12 (t, J = 8.2 Hz, 1H), 2.83 (s, 1H), 1.54 (d, J = 0.6 Hz, 6H), 0.28 (d, J = 0.8 Hz, 9H); ¹³C NMR (75.4 MHz, CDCl₃) δ 175.1 (C), 140.8 (C), 130.3 (CH), 127.2 (CH), 125.0 (C), 117.3 (CH), 114.8 (C), 107.5 (C), 98.3 (C), 74.4 (C), 28.0 (2 × CH₃), -0.1 (3 × CH₃); EI-LRMS m/z 355 (M⁺+2, 28), 353 (M⁺, 27), 282 (100), 280 (100), 254 (37), 252 (37), 238 (19), 236 (18); HRMS calcd for C₁₅H₂₀BrNO₂Si, 353.0447; found, 353.0450.

N-(3-Bromo-2-(2-(thiophen-3-yl)ethynyl)phenyl)-2-hydroxy-2-methylpropanamide (22cf): Reaction of 18ca (383 mg, 1 mmol) with 3-ethynylthiophene (129 mg, 1.2 mmol) for 3.5 h at 50 °C afforded 22cf (268 mg, 74%) as a white solid: mp 132–134 °C; ¹H NMR (400 MHz, CDCl₃) δ 9.82 (br s, 1H), 8.41 (d, *J* = 8.3 Hz, 1H), 7.63 (dd, *J* = 2.9, 1.1 Hz, 1H), 7.31–7.27 (m, 2H), 7.24 (dd, *J* = 4.9, 1.1 Hz, 1H), 7.11 (t, *J* = 8.3 Hz, 1H), 2.90 (s, 1H), 1.53 (s, 6H); ¹³C NMR (100.6 MHz, CDCl₃) δ 175.0 (C), 140.1 (C), 130.0 (CH), 129.9 (CH), 129.8 (CH), 127.3 (CH), 125.9 (CH), 124.7 (C), 121.4 (C), 117.3 (CH), 115.1 (C), 96.3 (C), 83.1 (C), 74.7 (C), 28.0 (2 × CH₃); EI-LRMS *m/z* 365 (M⁺+2, 40), 363 (M⁺, 44), 305 (19), 279 (61), 277 (59), 226 (14), 198 (29), 196 (32), 171 (23), 59 (100); HRMS calcd for C₁₆H₁₄BrNO₂S, 362.9929 ; found, 362.9928. General Procedure for the Synthesis of 4-Halo-2-sustituted-1*H*-indoles 23 and 24: To a solution of the corresponding 3-halo-2-alkynylpropanamide 22 (1 equiv) in DMF (3 mL/mmol) an excess of freshly powdered NaOH (3 equiv) was added. The resulting mixture was refluxed under N₂ at 140 °C until the cyclization was completed (2–5 h), as monitored by GC-MS. CH_2Cl_2 (10 mL) and 0.5 M HCl (10 mL) were added to the cooled reaction mixture. The separated aqueous phase was extracted with CH_2Cl_2 (2 × 10 mL). The combined organic layers were washed with water (2 × 20 mL), dried over anhydrous Na₂SO₄ and concentrated at reduced pressure. The remaining residue was purified by column chromatography on silica gel (hexane/EtOAc) to afford the corresponding 4-haloindoles 23 and 24:

4-Chloro-2-phenyl-1*H***-indole (23a):** Reaction of **22ba** (94 mg, 0.3 mmol) with NaOH (36 mg, 0.9 mmol) for 4 h, and purification by column chromatography (hexane/EtOAc, 7/1) afforded **23a** (54 mg, 79%) as a white solid: mp 73–75 °C (lit.⁵⁹ mp 76–77 °C); ¹H NMR (300 MHz, CDCl₃) δ 8.43 (br s, 1H), 7.70–7.63 (m, 2H), 7.50–7.43 (m, 2H), 7.39–7.33 (m, 1H), 7.31–7.27 (m, 1H), 7.17–7.08 (m, 2H), 6.94 (dd, J = 2.2, 0.8 Hz, 1H); ¹³C NMR (75.4 MHz, CDCl₃) δ 138.6 (C), 137.4 (C), 131.8 (C), 129.2 (2 × CH), 128.3 (CH), 128.2 (C), 125.9 (C), 125.4 (2 × CH), 122.9 (CH), 120.1 (CH), 109.6 (CH), 98.5 (CH); EI-LRMS *m*/*z* 229 (M⁺+2, 33), 227 (M⁺, 100), 191 (10), 165 (16), 113 (10); IR (KBr) 3449, 2961, 2924, 1452, 1261, 1098, 803, 756, 688 cm⁻¹; HRMS calcd for C₁₄H₁₀ClN, 227.0502; found, 227.0501.

2-Butyl-4-chloro-1*H***-indole (23b):** Reaction of **22bb** (88 mg, 0.3 mmol) with NaOH (36 mg, 0.9 mmol) for 2.5 h, and purification by column chromatography (hexane/EtOAc, 7/1) afforded **23b** (54 mg, 86%) as a colorless oil: R_f 0.46 (hexane/EtOAc, 6/1); ¹H NMR (300 MHz, CDCl₃) δ 7.90 (br s, 1H), 7.18 (dt, J = 7.7, 1.0 Hz, 1H), 7.12 (dd, J = 7.7, 1.0 Hz, 1H), 7.05 (t, J = 7.7 Hz, 1H), 6.38 (dd, J = 2.2, 0.9 Hz, 1H), 2.74 (t, J = 7.6 Hz, 2H), 1.77–1.66 (m, 2H), 1.51–1.38 (m, 2H), 0.99 (t, J = 7.3 Hz, 3H); ¹³C NMR (75.4 MHz, CDCl₃) δ 141.0 (C), 136.5 (C), 127.6 (C), 125.0 (C), 121.6 (CH), 119.4 (CH), 109.1 (CH), 98.1 (CH), 31.2 (CH₂), 28.0 (CH₂), 22.5 (CH₂), 14.0 (CH₃); EI-LRMS *m/z* 209 (M⁺+2, 10), 207 (M⁺, 33), 164 (100), 128 (8), 101 (6); IR (KBr) 3417, 2957, 2929, 1575, 1548, 1433, 1330, 1182, 941, 765 cm⁻¹; HRMS calcd for C₁₂H₁₄CIN, 207.0815; found, 207.0822.

4-Chloro-2-pentyl-1*H***-indole (23c)**:⁵⁹ Reaction of **22bc** (154 mg, 0.5 mmol) with NaOH (60 mg, 1.5 mmol) for 2.5 h, and purification by column chromatography (hexane/EtOAc, 7/1) afforded **23c** (93 mg, 84%) as a pale brown solid: mp 24–26 °C; ¹H NMR (300 MHz, CDCl₃) δ 7.96 (br s, 1H), 7.19 (dd, *J* = 7.6, 0.9 Hz, 1H), 7.11–7.00 (m, 2H), 6.36 (d, *J* = 0.9 Hz, 1H), 2.75 (t, *J* = 7.6 Hz, 2H), 1.79–1.68 (m, 2H), 1.43–1.25 (m, 4H), 0.93 (t, *J* = 6.7 Hz, 3H); ¹³C NMR (75.4 MHz, CDCl₃) δ 141.0 (C), 136.5 (C), 127.7 (C), 125.0 (C), 121.6 (CH), 119.4 (CH), 109.0 (CH), 98.1 (CH), 31.6 (CH₂), 28.8 (CH₂), 28.3 (CH₂), 22.6 (CH₂), 14.1 (CH₃); EI-LRMS *m*/*z* 223 (M⁺+2, 11), 221, (M⁺, 34), 178 (24), 164 (100), 128 (9), 101 (6); IR (KBr) 3417, 2956, 2928, 1547, 1433, 1329, 1182, 939, 765 cm⁻¹; HRMS calcd for C₁₃H₁₆CIN, 221.0971; found, 221.0980.

4-Chloro-2-cyclohexenyl-1*H***-indole (23d):** Reaction of **22bd** (94 mg, 0.3 mmol) with NaOH (36 mg, 0.9 mmol) for 2.5 h, and purification by column chromatography (hexane/EtOAc, 8/1) afforded **23d** (56 mg, 81%) as a pale brown oil: R_f 0.70 (hexane/EtOAc, 6/1); ¹H NMR (300 MHz, CDCl₃) δ 8.21 (br s, 1H), 7.21–7.17 (m, 1H), 7.09–7.02 (m, 2H), 6.54 (d, J = 2.0 Hz, 1H), 6.17–6.12 (m, 1H), 2.51–2.44 (m, 2H), 2.29–2.21 (m, 2H), 1.85–1.76 (m, 2H), 1.75–1.65 (m, 2H); ¹³C NMR (75.4 MHz, CDCl₃) δ 140.1 (C), 136.8 (C), 128.8 (C), 127.8 (C), 125.6 (C), 123.8 (CH), 122.5 (CH), 119.5 (CH), 109.1 (CH), 97.1 (CH), 26.0 (CH₂), 25.6 (CH₂), 22.5 (CH₂), 22.2 (CH₂); EI-LRMS *m*/*z* 233 (M⁺+2, 32), 231 (M⁺, 100), 203 (35), 164 (34), 151 (29); IR (neat) 3433, 2928, 1569, 1432, 1334, 1184, 947, 764, 731 cm⁻¹; HRMS calcd for C₁₄H₁₄ClN, 231.0815; found, 231.0814.

4-Chloro-1*H***-indole (23e):** Reaction of **22be** (154 mg, 0.5 mmol) with NaOH (60 mg, 1.5 mmol) for 4 h, and purification by column chromatography (hexane/EtOAc, 8/1) afforded **23e** (56 mg, 73%) as a brown oil: *R_f* 0.33 (hexane/AcOEt, 5/1); ¹H NMR (300 MHz, CDCl₃) δ 8.25 (br s, 1H), 7.31–7.21 (m, 2H), 7.16–7.08 (m, 2H), 6.70–6.62 (m, 1H); ¹³C NMR (75.4 MHz, CDCl₃) δ 136.6 (C), 126.9 (C), 126.2 (C), 124.9 (CH), 122.7 (CH), 119.7 (CH), 109.8 (CH), 101.4 (CH); EI-LRMS *m*/*z* 153 (M⁺+2, 31), 151 (M⁺, 100), 116 (18), 89 (27).

4-Bromo-2-phenyl-1*H***-indole (24a):** Reaction of **22ca** (178 mg, 0.5 mmol) with NaOH (60 mg, 1.5 mmol) for 5 h, and purification by column chromatography (hexane/EtOAc, 8/1) afforded **24a** (113 mg, 83%) as a white solid: mp 100–102 °C; ¹H NMR (300 MHz, CDCl₃) δ = 8.42 (br s, 1H), 7.65 (dd, *J* = 8.4, 1.0 Hz, 2H), 7.49–7.42 (m, 2H), 7.40–7.29 (m, 3H), 7.06 (t, *J* = 7.9 Hz, 1H), 6.91–6.89 (m, 1H); ¹³C NMR (75.4 MHz, CDCl₃) δ 138.5 (C), 137.0 (C), 131.7 (C), 130.1 (C), 129.2 (2 × CH), 128.3 (CH), 125.3 (2 × CH), 123.2 (CH), 114.6 (C), 110.2 (CH), 100.2 (CH); EI-LRMS *m*/*z* 273 (M⁺+2, 98), 271 (M⁺, 100), 191 (27), 165 (34), 136 (11); IR (KBr) 3445, 1475, 1452, 1352, 1289, 1181, 916, 758, 691 cm⁻¹; HRMS calcd for C₁₄H₁₀BrN, 270.9997; found, 270.9995.

4-Bromo-2-butyl-1*H***-indole (24b):** Reaction of **22cb** (101 mg, 0.3 mmol) with NaOH (36 mg, 0.9 mmol) for 3 h, and purification by column chromatography (hexane/EtOAc, 7/1) afforded **24b** (60 mg, 80%) as a white solid: mp 29–31 °C; ¹H NMR (300 MHz, CDCl₃) δ 7.95 (br s, 1H), 7.26 (dd, J = 7.8, 0.8 Hz, 1H), 7.22 (dt, J = 7.8, 0.8 Hz, 1H), 6.99 (t, J = 7.8 Hz, 1H), 6.32 (dd, J = 2.2, 0.9 Hz, 1H), 2.74 (t, J = 7.6 Hz, 2H), 1.77–1.66 (m, 2H), 1.50–1.37 (m, 2H), 0.98 (t, J = 7.3 Hz, 3H); ¹³C NMR (75.4 MHz, CDCl₃) δ 141.0 (C), 136.0 (C), 129.6 (C), 122.5 (CH), 121.9 (CH), 113.7 (C), 109.6 (CH), 99.8 (CH), 31.2 (CH₂), 28.0 (CH₂), 22.5 (CH₂), 14.0 (CH₃); EI-LRMS *m/z* 253 (M⁺+2, 37), 251 (M⁺, 37), 210 (100), 208 (98), 129 (32); IR (KBr) 3407, 2958, 2929, 1539, 1430, 1329, 1178, 917, 763, 729 cm⁻¹; HRMS calcd for C₁₂H₁₄BrN, 251.0310; found, 251.0309.

4-Bromo-2-pentyl-1*H***-indole (24c)**: Reaction of **22cc** (123 mg, 0.35 mmol) with NaOH (42 mg, 1.05 mmol) for 2.5 h, and purification by column chromatography (hexane/EtOAc, 7/1) afforded **24c** (76 mg, 82%) as a pale brown oil: R_f 0.42 (hexane/EtOAc, 6/1); ¹H NMR (300 MHz, CDCl₃) δ 7.97 (br s, 1H), 7.28–7.20 (m, 2H), 6.98 (t, J = 8.0 Hz, 1H), 6.31 (dd, J = 2.2, 0.8 Hz, 1H), 2.74 (t, J = 7.7 Hz, 2H), 1.79–1.68 (m, 2H), 1.43–1.34 (m, 4H), 0.93 (t, J = 7.0 Hz, 3H); ¹³C NMR (75.4 MHz, CDCl₃) δ 141.0 (C), 136.1 (C), 129.6 (C), 122.5 (CH), 121.9 (CH), 113.7 (C), 109.6 (CH), 99.9 (CH), 31.6 (CH₂), 28.9 (CH₂), 28.3 (CH₂), 22.6 (CH₂), 14.1 (CH₃); EI-LRMS m/z 267 (M⁺+2, 41), 265 (M⁺, 42), 224 (19), 210

(100), 208 (98), 129 (32); IR (neat) 3411, 2956, 2928, 1548, 1430, 1327, 1178, 917, 763 cm⁻¹; HRMS calcd for C₁₃H₁₆BrN, 265.0466; found, 265.0467.

4-Bromo-2-cyclohexenyl-1*H***-indole (24d):** Reaction of **22cd** (180 mg, 0.5 mmol) with NaOH (60 mg, 1.5 mmol) for 4 h, and purification by column chromatography (hexane/EtOAc, 10/1) afforded **24d** (105 mg, 76%) as a colorless oil: R_f 0.5 (hexane/EtOAc, 6/1); ¹H NMR (300 MHz, CDCl₃) δ 8.27 (br s, 1H), 7.27–7.20 (m, 2H), 6.99 (t, J = 7.8 Hz, 1H), 6.48 (d, J = 1.9 Hz, 1H), 6.17–6.12 (m, 1H), 2.51–2.43 (m, 2H), 2.28–2.20 (m, 2H), 1.84–1.75 (m, 2H), 1.75–1.65 (m, 2H); ¹³C NMR (75.4 MHz, CDCl₃) δ 140.2 (C), 136.4 (C), 129.7 (C), 128.9 (C), 123.8 (CH), 122.8 (CH), 122.7 (CH), 114.3 (C), 109.7 (CH), 98.9 (CH), 26.1 (CH₂), 25.6 (CH₂), 22.6 (CH₂), 22.2 (CH₂); EI-LRMS *m/z* 277 (M⁺+2, 98), 275 (M⁺, 100), 247 (24), 195 (23), 167 (38); IR (KBr) 3427, 2927, 1568, 1524, 1429, 1332, 1179, 917, 762, 730 cm⁻¹; HRMS calcd for C₁₄H₁₄BrN, 275.0310; found, 275.0314.

4-Bromo-1*H***-indole (24e):** Reaction of **22ce** (176 mg, 0.5 mmol) with NaOH (60 mg, 1.5 mmol) for 5 h, and purification by column chromatography (hexane/EtOAc, 10/1) afforded **24e** (74 mg, 75%) as a colorless oil: R_f 0.29 (hexane/EtOAc, 6/1); ¹H NMR (300 MHz, CDCl₃) δ 8.28 (br s, 1H), 7.37–7.23 (m, 3H), 7.06 (t, J = 7.9 Hz, 1H), 6.64–6.60 (m, 1H); ¹³CNMR (75.4 MHz, CDCl₃) δ 136.1 (C), 128.8 (C), 124.8 (CH), 123.0 (CH), 122.9 (CH), 114.9 (C), 110.4 (CH), 103.2 (CH); EI-LRMS *m*/*z* 197 (M⁺+2, 100), 195 (M⁺, 100), 184 (7), 116 (77), 89 (44); HRMS calcd for C₈H₆BrN, 194.9684; found, 194.9679.

4-Bromo-2-(thiophen-3-yl)-1*H***-indole (24f):** Reaction of **22cf** (181 mg, 0.5 mmol) with NaOH (60 mg, 1.5 mmol) for 3 h, and purification by column chromatography (hexane/EtOAc, 10/1) afforded **24f** (99 mg, 71%) as a pale brown solid: mp 44–46 °C; ¹H NMR (300 MHz, CDCl₃) δ 8.35 (br s, 1H), 7.47–7.38 (m, 3H), 7.29 (d, *J* = 7.7 Hz, 2H), 7.07–7.00 (m, 1H), 6.75 (d, *J* = 2.1 Hz, 1H); ¹³C NMR (75.4 MHz, CDCl₃) δ 136.6 (C), 134.6 (C), 133.5 (C), 129.9 (C), 127.0 (CH), 125.7 (CH), 123.25 (CH), 123.19 (CH), 119.9 (CH), 114.5 (C), 110.0 (CH), 100.2 (CH); EI-LRMS *m*/*z* 281 (M⁺+2, 100), 279 (M⁺, 96), 198 (38), 171 (61), 154 (27), 126 (32); HRMS calcd for C₁₂H₈BrNS, 276.9561; found, 276.9576.

General Procedure for the One-pot Synthesis of 4-Halo-2-sustituted-1H-indoles 20, 23 and 24

from 2,3-Dihaloanilides 18: A mixture of the corresponding 2,3-dihaloanilide 18 (1 equiv), alkyne (1.5 equiv when X = F, Cl, or 1.2 equiv if X = Br), PdCl₂(PPh₃)₂ (3 mol%), CuI (5 mol%) and Et₂NH (1.5 equiv) in DMA (4 mL/mmol) was stirred under N₂ at 80 °C (for 18aa and 18ba), at 50 °C (for 18ca), or at 40 °C (when trimetylsilylacetylene was used as alkyne) until complete consumption of starting material, as monitored by GC-MS (2–6 h). Then, a large excess of freshly powdered NaOH (10 equiv) was added to the reaction mixture and it was refluxed under N₂ at 140 °C until the cyclization was completed (2–12 h), as monitored by GC-MS. CH₂Cl₂ (20 mL) and 0.5 M HCl (20 mL) were added to the cooled reaction mixture. The separated aqueous phase was extracted with CH₂Cl₂ (2 × 20 mL). The combined organic layers were washed with water (2 × 40 mL). The organic layer was dried over anhydrous Na₂SO₄ and concentrated at reduced pressure. The remaining residue was purified by column chromatography on silica gel (hexane/EtOAc) to afford the corresponding 4-haloindoles 20, 23 and 24. The characterization data of 20a, 23a-e and 24a-f have been reported above:

2-Butyl-4-fluoro-1*H***-indole (20c):** Treatment of **18aa** (161 mg, 0.5 mmol) with 1-hexyne (62 mg, 0.75 mmol) for 3 h and then, with NaOH (200 mg, 5 mmol) for 3 h, and purification by column chromatography (hexane/EtOAc, 8/1) afforded **20b** (73 mg, 77%) as a pale brown oil: R_f 0.50 (hexane/EtOAc, 4/1); ¹H NMR (300 MHz, CDCl₃) δ 7.92 (br s, 1H), 7.11–7.00 (m, 2H), 6.78 (ddd, J = 10.4, 6.9, 1.7 Hz, 1H), 6.35 (dd, J = 2.2, 0.8 Hz, 1H), 2.75 (t, J = 7.6 Hz, 2H), 1.77–1.66 (m, 2H), 1.51–1.38 (m, 2H), 0.99 (t, J = 7.3 Hz, 3H); ¹³C NMR (75.4 MHz, CDCl₃) δ 155.9 (d, J = 245.2 Hz, C), 140.1 (C), 138.6 (d, J = 11.8 Hz, C), 121.4 (d, J = 7.6 Hz, CH), 117.8 (d, J = 22.4 Hz, C), 106.5 (d, J = 3.4 Hz, CH), 104.5 (d, J = 19.1 Hz, CH), 95.4 (CH), 31.3 (CH₂), 27.9 (CH₂), 22.5 (CH₂), 14.0 (CH₃); HRMS calcd for C₁₂H₁₄FN, 191.1110; found, 191.1106.

4-Chloro-2-(3-chlorophenyl)-1*H***-indole (23f):** Treatment of **18ba** (170 mg, 0.5 mmol) with 1-chloro-3-ethynylbenzene (102 mg, 0.75 mmol) for 2 h and then, with NaOH (200 mg, 5 mmol) for 3 h, and purification by column chromatography (hexane/EtOAc, 7/1) afforded **23f** (98 mg, 75%) as a brown

solid: mp 80–82 °C; ¹H NMR (300 MHz, CDCl₃) δ 8.44 (br s, 1H), 7.62 (t, *J* = 1.6 Hz, 1H), 7.50 (dt, *J* = 7.5, 1.6 Hz, 1H), 7.36 (t, *J* = 7.5 Hz, 1H), 7.32–7.24 (m, 2H), 7.17–7.08 (m, 2H), 6.92 (dd, *J* = 2.2, 0.7 Hz, 1H); ¹³C NMR (75.4 MHz, CDCl₃) δ 137.5 (C), 136.9 (C), 135.1 (C), 133.5 (C), 130.4 (CH), 128.1 (CH), 128.0 (C), 126.1 (C), 125.3 (CH), 123.39 (CH), 123.38 (CH), 120.3 (CH), 109.7 (CH), 99.4 (CH); EI-LRMS *m*/*z* 265 (M⁺+4, 13), 263 (M⁺+2, 62), 261 (M⁺, 100), 226 (13), 199 (30), 190 (35), 164 (30), 89 (49); HRMS calcd for C₁₄H₉Cl₂N, 261.0112; found, 261.0112.

4-Chloro-2-(4-fluoro-3-methylphenyl)-1*H***-indole (23g): Treatment of 18ba** (136 mg, 0.4 mmol) with 4-ethynyl-1-fluoro-2-methylbenzene (80 mg, 0.6 mmol) for 2 h and then, with NaOH (160 mg, 4 mmol) for 4 h, and purification by column chromatography (hexane/EtOAc, 8/1) afforded **23g** (74 mg, 72%) as a brown solid: mp 114–116 °C; ¹H NMR (300 MHz, CDCl₃) δ 8.41 (br s, 1H), 7.49 (d, *J* = 7.1 Hz, 1H), 7.46–7.39 (m, 1H), 7.29–7.24 (m, 1H), 7.15–7.03 (m, 3H), 6.84 (d, *J* = 0.9 Hz, 1H), 2.34 (br s, 3H); ¹³C NMR (75.4 MHz, CDCl₃) δ 161.4 (d, *J* = 247.0 Hz, C), 138.0 (C), 137.4 (C), 128.6 (d, *J* = 5.3 Hz, CH), 128.2 (C), 127.8 (d, *J* = 3.7 Hz, C), 125.9 (d, *J* = 7.2 Hz, C), 125.7 (C), 124.4 (d, *J* = 8.2 Hz, CH), 122.9 (CH), 120.1 (CH), 115.8 (d, *J* = 22.9 Hz, CH), 109.6 (CH), 98.2 (CH), 14.8 (d, *J* = 3.4 Hz, CH₃); EI-LRMS *m*/*z* 261 (M⁺+2, 49), 259 (M⁺, 100), 223 (14), 208 (13), 197 (14), 129 (16), 111 (23); HRMS calcd for C₁₅H₁₁CIFN, 259.0564; found, .259.0561.

4-Bromo-2-(3-chlorophenyl)-1*H***-indole (24g):** Treatment of **18ca** (191 mg, 0.5 mmol) with 1-chloro-3-ethynylbenzene (102 mg, 0.75 mmol) for 2 h and then, with NaOH (200 mg, 5 mmol) for 4 h, and purification by column chromatography (hexane/EtOAc, 8/1) afforded **24g** (73 mg, 48%) as a brown solid: mp 89–91 °C; ¹H NMR (300 MHz, CDCl₃) δ 8.47 (br s, 1H), 7.67–7.64 (m, 1H), 7.55 (ddd, *J* = 7.6, 2.8, 1.3 Hz, 1H), 7.43–7.27 (m, 4H), 7.06 (td, *J* = 8.1, 1.2 Hz, 1H), 6.90–6.87 (m, 1H); ¹³C NMR (75.4 MHz, CDCl₃) δ 137.1 (C), 137.0 (C), 135.2 (C), 133.6 (C), 130.5 (CH), 129.9 (C), 128.2 (CH), 125.4 (CH), 123.8 (CH), 123.5 (CH), 123.4 (CH), 114.9 (C), 110.3 (CH), 101.2 (CH); EI-LRMS *m*/*z* 309 (M⁺+4, 23), 307 (M⁺+2, 100), 305 (M⁺, 80), 226 (16), 199 (34), 190 (74), 163 (60); HRMS calcd for C₁₄H₉BrClN, 304.9607; found, 304.9620.

General Procedure for the Synthesis of *N*-(2,3-Dialkynylphenyl)-2-methylpropanamides 25: A mixture of 18bc (148 mg, 0.6 mmol), $PdCl_2(MeCN)_2$ (3 mg, 2 mol%), XPhos (17 mg, 3 mol%) and Cs_2CO_3 (586 mg, 1.8 mmol) in anhydrous MeCN (2 mL) was stirred under N₂ at rt for 25 min. Then, the corresponding alkyne (1.8 mmol) was added and the reaction was stirred at reflux overnight. AcOEt and water were added to the cooled reaction mixture. The separated aqueous phase was extracted with AcOEt (3 × 15 mL). The combined organic layers were dried over anhydrous Na₂SO₄ and concentrated at reduced pressure. The remaining residue was purified by column chromatography on silica gel (hexane/EtOAc) to afford the corresponding title compounds 25:

N-(2,3-Bis(2-phenylethynyl)phenyl)-2-hydroxy-2-methylpropanamide (25a): Reaction of 18bc with phenylacetylene (198 µL, 1.8 mmol), and purification by column chromatography (hexane/EtOAc, 5/1) afforded 25a (147 mg, 65%) as a brown solid: mp 162–164 °C; ¹H NMR (300 MHz, CDCl₃) δ 9.84 (br s, 1H), 8.53–8.45 (m, 1H), 7.65–7.54 (m, 4H), 7.41–7.33 (m, 6H), 7.34–7.27 (m, 2H), 2.45 (s, 1H), 1.60 (s, 6H); ¹³C NMR (75.4, CDCl₃) δ 174.7 (C), 139.0 (C), 131.8 (2 × CH), 131.6 (2 × CH), 129.1 (CH), 129.0 (CH), 128.7 (3 × CH), 128.6 (2 × CH), 127.0 (CH), 125.8 (C), 123.2 (C), 122.8 (C), 118.5 (CH), 115.1 (C), 100.8 (C), 93.7 (C), 88.2 (C), 83.6 (C), 74.8 (C), 28.1 (2 × CH₃); EI-LRMS *m/z* 379 (M⁺, 61), 361 (73), 321 (61), 292 (58), 265 (56), 189 (20), 59 (100); HRMS calcd for C₂₆H₂₁NO₂, 379.1572; found, 379.1569.

N-(2,3-Di(hept-1-ynyl)phenyl)-2-hydroxy-2-methylpropanamide (25b): Reaction of 18bc with 1-heptyne (236 µL, 1.8 mmol), and purification by column chromatography (hexane/EtOAc, 5/1) afforded 25b (173 mg, 79%) as a brown oil: R_f 0.48 (hexane/EtOAc, 3/1); ¹H NMR (400 MHz, CDCl₃) δ 9.59 (s, 1H), 8.34 (dd, J = 7.9, 1.3 Hz, 1H), 7.15 (t, J = 7.9 Hz, 1H), 7.08 (dd, J = 7.9, 1.3 Hz, 1H), 2.72 (s, 1H), 2.51 (t, J = 7.1 Hz, 2H), 2.43 (t, J = 7.1 Hz, 2H), 1.68–1.57 (m, 4H), 1.53 (s, 6H), 1.49–1.41 (m, 4H), 1.39–1.30 (m, 4H), 0.90 (td, J = 7.2, 3.8 Hz, 6H); ¹³C NMR (100.6, CDCl₃) δ 174.8 (C), 138.9 (C), 128.1 (CH), 127.0 (CH), 126.6 (C), 117.7 (CH), 115.8 (C), 101.8 (C), 94.4 (C), 79.5 (C), 75.0 (C), 74.4 (C), 31.23 (CH₂), 31.17 (CH₂), 28.58 (CH₂), 28.56 (CH₂), 28.0 (2 × CH₃), 22.4 (2 × CH₂), 19.9 (CH₂),

19.7 (CH₂), 14.11 (CH₃), 14.09 (CH₃); EI-LRMS *m/z* 367 (M⁺, 20), 320 (37), 296 (87), 278 (100), 167 (29), 59 (40); HRMS calcd for C₂₄H₃₃NO₂, 367.2511; found, 367.2518.

N-(2,3-Bis(2-cyclohexenylethynyl)phenyl)-2-hydroxy-2-methylpropanamide (25c): Reaction of 18bc with 1-ethynylcyclohexene (212 μ L, 1.8 mmol), and purification by column chromatography (hexane/EtOAc, 5/1) afforded 25c (174 mg, 75%) as a pale yellow solid: mp 156–158 °C; ¹H NMR (300 MHz, CDCl₃) δ 9.60 (br s, 1H), 8.38 (dd, *J* = 8.0, 1.3 Hz, 1H), 7.27–7.19 (m, 1H), 7.17–7.12 (m, 1H), 6.33–6.27 (m, 1H), 6.27–6.22 (m, 1H), 2.50 (br s, 1H), 2.30–2.21 (m, 4H), 2.20–2.11 (m, 4H), 1.72–1.59 (m, 8H), 1.56 (d, *J* = 1.1 Hz, 6H); ¹³C NMR (75.4 MHz, CDCl₃) δ 174.7 (C), 138.5 (C), 136.3 (CH), 135.9 (CH), 128.4 (CH), 126.8 (CH), 126.0 (C), 120.9 (C), 120.7 (CH), 117.9 (C), 115.3 (C), 102.6 (C), 95.4 (C), 85.7 (C), 81.0 (C), 74.6 (C), 29.3 (CH₂), 29.2 (CH₂), 28.1 (2 × CH₃), 26.03 (CH₂), 25.98 (CH₂), 22.45 (CH₂), 22.40 (CH₂), 21.61 (CH₂), 21.55 (CH₂); EI-LRMS *m/z* 387 (M⁺, 92), 369 (32), 328 (38), 300 (36), 207 (100), 59 (83); HRMS calcd for C₂₆H₂₉NO₂, 387.2198.

N-(2,3-Bis(2-(thiophen-3-yl)ethynyl)phenyl)-2-hydroxy-2-methylpropanamide (25d): Reaction of **18bc** with 3-ethynylthiophene (211 µL, 1.8 mmol), and purification by column chromatography (hexane/EtOAc, 5/1) afforded **25d** (164 mg, 70%) as a pale brown solid: mp 206–208 °C; ¹H NMR (400 MHz, acetone-d₆) δ 10.1 (s, 1H), 8.56 (dd, *J* = 8.3, 1.2 Hz, 1H), 7.83 (dd, *J* = 3.0, 1.2 Hz, 1H), 7.81 (dd, *J* = 3.0, 1.2 Hz, 1H), 7.57 (dd, *J* = 5.0, 3.0 Hz, 2H), 7.39 (t, *J* = 8.0 Hz, 1H), 7.32 (dd, *J* = 5.0, 1.2 Hz, 1H), 7.30 (dd, *J* = 2.2, 1.2 Hz, 1H), 7.28 (dd, *J* = 1.2, 0.4 Hz, 1H), 5.41 (s, 1H), 1.51 (s, 6H); ¹³C NMR (75.4, acetone-d₆) δ = 176.0 (C), 140.6 (C), 130.7 (CH), 130.6 (CH), 130.5 (CH), 130.4 (CH), 129.9 (CH), 127.3 (CH), 127.0 (CH), 126.2 (C), 122.8 (C), 122.4 (C), 118.8 (CH), 115.3 (C), 96.8 (C), 89.6 (C), 88.1 (C), 83.6 (C), 74.6 (C), 28.1 (2 × CH₃); EI-LRMS *m/z* 391 (M⁺, 82), 372 (20), 345 (100), 305 (76), 277 (57), 245 (23), 207 (78), 59 (47); HRMS calcd for C₂₂H₁₇NO₂S₂, 391.0701; found, 391.0701.

General Procedure for the Synthesis of 4-Alkynyl-2-substituted-1*H*-indoles 26a-d: To a solution of the corresponding 2,3-dialkynylpropanamide 25 (1 equiv) in DMF (3mL/mmol) was added an excess of freshly powdered NaOH (3 equiv). The resulting mixture was refluxed under N₂ at 140 °C until the cyclization was completed (6 h), as monitored by GC-MS. CH_2Cl_2 (10 mL) and 0.5 M HCl (10 mL) were added to the cooled reaction mixture. The separated aqueous phase was extracted with CH_2Cl_2 (2 × 10 mL). The combined organic layers were washed with water (2 × 30 mL). The organic layer was dried over anhydrous Na₂SO₄ and concentrated at reduced pressure. The remaining residue was purified by column chromatography on silica gel (hexane/EtOAc) to afford the corresponding title compounds 26a-d:

2-Phenyl-4-(2-phenylethynyl)-1*H***-indole (26a):** Reaction of **25a** (189 mg, 0.5 mmol) with NaOH (60 mg, 1.5 mmol), and purification by column chromatography (hexane/EtOAc, 15/1) afforded **26a** (106 mg, 73%) as a pale brown solid: mp 132–134 °C; ¹H NMR (300 MHz, CDCl₃) δ 8.49 (br s, 1H), 7.73–7.57 (m, 4H), 7.50–7.34 (m, 8H), 7.19 (t, *J* = 7.7 Hz, 1H), 7.10 (d, *J* = 2.2 Hz, 1H); ¹³C NMR (75.4 MHz, CDCl₃) δ 138.6 (C), 136.5 (C), 132.1 (C), 131.8 (2 × CH), 130.9 (C), 129.1 (2 × CH), 128.5 (2 × CH), 128.2 (CH), 128.1 (CH), 125.4 (2 × CH), 124.2 (CH), 123.9 (C), 122.2 (CH), 114.7 (C), 111.6 (CH), 99.8 (CH), 92.1 (C), 88.5 (C); EI-LRMS *m*/*z* 293 (M⁺, 100), 207 (12), 189 (10), 146 (12); IR (KBr) 3427, 3056, 1597, 1487, 1451, 1422, 1283, 753, 687 cm⁻¹; HRMS calcd for C₂₂H₁₅N, 293.1204; found, 293.1205.

4-(Hept-1-ynyl)-2-pentyl-1*H***-indole (26b):** Reaction of **25b** (147 mg, 0.4 mmol) with NaOH (48 mg, 1.2 mmol), and purification by column chromatography (hexane/EtOAc, 15/1) afforded **26b** (78 mg, 70%) as a pale brown oil: R_f 0.50 (hexane/EtOAc, 5/1); ¹H NMR (300 MHz, CDCl₃) δ 7.88 (br s, 1H), 7.24–7.13 (m, 2H), 7.03 (t, J = 7.6 Hz, 1H), 6.40 (dd, J = 1.5, 0.6 Hz, 1H), 2.74 (t, J = 7.6 Hz, 2H), 2.52 (t, J = 7.0 Hz, 2H), 1.81–1.61 (m, 4H), 1.61–1.45 (m, 2H), 1.45–1.26 (m, 6H), 0.94 (dt, J = 9.2, 7.2 Hz, 6H); ¹³C NMR (75.4, CDCl₃) δ 140.6 (C), 135.4 (C), 130.6 (C), 123.2 (CH), 120.8 (CH), 114.7 (C), 110.2 (CH), 99.3 (CH), 92.5 (C), 79.6 (C), 31.6 (CH₂), 31.3 (CH₂), 28.95 (CH₂), 28.86 (CH₂), 28.4

(CH₂), 22.6 (CH₂), 22.4 (CH₂), 19.8 (CH₂), 14.22 (CH₃), 14.16 (CH₃); EI-LRMS *m/z* 281 (M⁺, 89), 238 (24), 224 (100), 167 (53); HRMS calcd for C₂₀H₂₇N, 281.2143; found, 281.2141.

2-Cyclohexenyl-4-(2-cyclohexenylethynyl)-1*H***-indole (26c): Reaction of 25c (116 mg, 0.3 mmol) with NaOH (36 mg, 0.9 mmol), and purification by column chromatography (hexane/EtOAc, 15/1) afforded 26c** (51 mg, 57%) as a colorless oil: R_f 0.40 (hexane/EtOAc, 5/1); ¹H NMR (300 MHz, CDCl₃) δ 8.15 (br s, 1H), 7.23 (dt, J = 7.9, 1.0 Hz, 1H), 7.16 (dd, J = 7.4, 1.0 Hz, 1H), 7.09–7.03 (m, 1H), 6.58 (d, J = 1.8 Hz, 1H), 6.29–6.25 (m, 1H), 6.17–6.12 (m, 1H), 2.52–2.45 (m, 2H), 2.37–2.22 (m, 4H), 2.21–2.14 (m, 2H), 1.84–1.76 (m, 2H), 1.75–1.60 (m, 6H); ¹³C NMR (75.4 MHz, CDCl₃) δ 140.0 (C), 135.8 (C), 134.7 (CH), 130.5 (C), 130.0 (C), 129.2 (C), 123.5 (CH), 123.3 (CH), 121.9 (CH), 121.3 (C), 115.0 (C), 110.5 (CH), 98.7 (CH), 93.8 (C), 85.9 (C), 29.7 (CH₂), 26.2 (CH₂), 26.0 (CH₂), 25.7 (CH₂), 22.7 (CH₂), 22.6 (CH₂), 22.3 (CH₂), 21.7 (CH₂); EI-LRMS *m*/*z* 301 (M⁺, 100), 273 (9), 230 (6), 204 (8), 191 (6); HRMS calcd for C₂₂H₂₃N, 301.1830; found, 301.1835.

2-(Thiophen-3-yl)-4-(2-(thiophen-3-yl)ethynyl)-1*H***-indole (26d):** Reaction of **25d** (117 mg, 0.3 mmol) with NaOH (36 mg, 0.9 mmol), and purification by column chromatography (hexane/EtOAc, 15/1) afforded **26d** (64 mg, 71%) as a white solid: mp 200–202 °C; ¹H NMR (300 MHz, Acetone-d₆) δ 10.92 (s, 1H), 7.88 (dd, J = 2.9, 1.3 Hz, 1H), 7.80 (dd, J = 2.9, 1.3 Hz, 1H), 7.69 (dd, J = 5.0, 1.3 Hz, 1H), 7.59 (ddd, J = 6.7, 5.0, 2.9 Hz, 2H), 7.42 (dt, J = 8.0, 1.0 Hz, 1H), 7.33 (dd, J = 5.0, 1.3 Hz, 1H), 7.22 (dd, J = 7.4, 1.0 Hz, 1H), 7.12 (dd, J = 8.0, 7.4 Hz, 1H), 7.03 (dd, J = 2.3, 1.0 Hz, 1H); ¹³C NMR (100.6, Acetone-d₆) δ 137.5 (C), 136.1 (C), 134.9 (C), 131.4 (C), 130.7 (CH), 129.4 (CH), 127.6 (CH), 126.9 (CH), 126.8 (CH), 124.1 (CH), 123.6 (C), 122.4 (CH), 120.8 (CH), 114.8 (C), 112.5 (CH), 99.4 (CH), 88.8 (C), 87.4 (C); EI-LRMS *m/z* 305 (M⁺, 100), 281 (27), 253 (12), 207 (98), 191 (10); HRMS calcd for C₁₈H₁₁NS₂, 305.0333; found, 305.0333.

General Procedure for the Synthesis of 4-Alkynyl-2-substituted-1*H***-indoles 26e-f:** A mixture of **1c** (231 mg, 0.9 mmol), PdCl₂(MeCN)₂ (5 mg, 2 mol%), XPhos (26 mg, 3 mol%) and Cs₂CO₃ (880 mg, 2.7 mmol) in anhydrous MeCN (3 mL) was stirred under N₂ at rt for 25 min. Then, the corresponding

alkyne (2.7 mmol) was added and the reaction was stirred at reflux for 40 h. AcOEt and water were added to the cooled reaction mixture. The separated aqueous phase was extracted with AcOEt (3×15 mL). The combined organic layers were dried over anhydrous Na₂SO₄ and concentrated at reduced pressure. The remaining residue was purified by column chromatography on silica gel (hexane/EtOAc) to afford the corresponding title compounds **26e-f**:

2-*p*-**Tolyl-4**-(**2**-*p*-**tolylethynyl**)-1*H*-indole (**26e**): Reaction of **1c** (231 mg, 0.9 mmol) with *p*-tolylacetylene (313 mg, 2.7 mmol), and purification by column chromatography (hexane/EtOAc, 15/1) afforded **26e** (127 mg, 44%) as a brown oil R_f 0.40 (hexane/EtOAc, 5/1); ¹H NMR (400 MHz, CDCl₃) δ 8.42 (br s, 1H), 7.59 (d, J = 8.2 Hz, 2H), 7.53 (d, J = 8.2 Hz, 2H), 7.36–7.30 (m, 2H), 7.25 (d, J = 7.9 Hz, 2H), 7.18 (d, J = 7.9 Hz, 2H), 7.14 (t, J = 7.9 Hz, 1H), 7.02 (d, J = 1.3 Hz, 1H), 2.39 (d, J = 1.8 Hz, 6H); ¹³C NMR (100.4, CDCl₃) δ 138.8 (C), 138.3 (C), 138.1 (C), 136.4 (C), 131.7 (2 × CH), 131.0 (C), 129.9 (2 × CH), 129.4 (C), 129.2 (2 × CH), 125.3 (2 × CH), 124.1 (CH), 122.0 (CH), 120.9 (C), 114.8 (C), 111.3 (CH), 99.3 (CH), 92.2 (C), 87.9 (C), 21.7 (CH₃), 21.4 (CH₃); EI-LRMS *m/z* 321 (M⁺, 100), 281 (10), 207 (31), 160 (7); HRMS calcd for C₂₄H₁₉N, 321.1517; found, 321.1518.

2-Hexyl-4-(oct-1-ynyl)-1*H***-indole (26f):** Reaction of **1c** (231 mg, 0.9 mmol) with 1-octyne (398 µL, 2.7 mmol), and purification by column chromatography (hexane/EtOAc, 20/1) afforded **26f** (141 mg, 51%) as a brown oil R_f 0.50 (hexane/EtOAc, 5/1); ¹H NMR (400 MHz, CDCl₃) δ 7.90 (br s, 1H), 7.19 (dt, J = 8.1, 0.9 Hz, 1H), 7.15 (dd, J = 7.4, 0.9 Hz, 1H), 7.02 (dd, J = 8.1, 7.4 Hz, 1H), 6.39 (dd, J = 2.2, 0.9 Hz, 1H), 2.73 (t, J = 7.7 Hz, 2H), 2.51 (t, J = 7.0 Hz, 2H), 1.77–1.63 (m, 4H), 1.57–1.48 (m, 2H), 1.44–1.18 (m, 10H), 0.96–0.87 (m, 6H); ¹³C NMR (100.6, CDCl₃) δ 140.6 (C), 135.5 (C), 130.7 (C), 123.2 (CH), 120.8 (CH), 114.8 (C), 110.2 (CH), 99.4 (CH), 92.5 (C), 79.7 (C), 31.8 (CH₂), 31.6 (CH₂), 29.25 (CH₂), 29.18 (CH₂), 29.15 (CH₂), 28.8 (CH₂), 28.5 (CH₂), 22.8 (CH₂), 22.7 (CH₂), 19.9 (CH₂), 14.23 (CH₃), 14.23 (CH₃); EI-LRMS *m/z* 309 (M⁺, 100), 281 (19), 252 (27), 238 (84), 207 (46), 167 (56); HRMS calcd for C₂₂H₃₁N, 309.2457; found, 309.2456.

Synthesis of 2-Phenyl-4-(2-phenylethynyl)-1*H*-indole 26a from 3-Bromo-2-iodoanilide 18ca: A mixture of anilide 18ca (383 mg, 1 mmol), phenylacetylene (408 mg, 4 mmol), PdCl₂(PPh₃)₂ (70 mg, 10 mol%), and TBAF·3H₂O (947 mg, 3 mmol) was stirred under N₂ at 60 °C until complete consumption of starting material, as monitored by GC-MS (5 h). The mixture was washed with water, extracted with Et₂O (3×20 mL), and evaporated under reduced pressure. To remove Pd salts, the crude was filtered through a short pad of silica gel. The residue was treated with an excess of freshly powdered NaOH (120 mg, 3 mmol) in DMA (3 mL) under N₂ at 140 °C for 8 h. The formation of the indole was monitored by GC-MS. CH₂Cl₂ (20 mL) and 0.5 M HCl (20 mL) were added to the cooled reaction mixture. The separated aqueous phase was extracted with CH₂Cl₂ (2×20 mL). The combined organic layers were washed with water (2×30 mL). The organic layer was dried over anhydrous Na₂SO₄ and concentrated under reduced pressure. The remaining residue was purified by column chromatography on silica gel (hexane/EtOAc, 10/1) to afford **26a** (152 mg, 52%), whose spectroscopic data have been reported above.

Synthesis of 4-(Hex-1-ynyl)-2-phenyl-1*H***-indole 26g: A mixture of 4-bromo-2-phenyl-1***H***-indole 24a (81 mg, 0.3 mmol), phenylacetylene (46 mg, 0.45 mmol), PdCl₂(PPh₃)₂ (12 mg, 6 mol%), CuI (6 mg, 10 mol%) and Et₂NH (33 mg, 0.45 mmol) in DMF (2 mL) was stirred under N₂ at 80 °C for 17 h. CH₂Cl₂ (20 mL) and 0.5 M HCl (20 mL) were added to the cooled reaction mixture. The separated aqueous phase was extracted with CH₂Cl₂ (3 × 10 mL). The combined organic layers were washed with water (2 × 20 mL). The organic layer was dried over anhydrous Na₂SO₄ and concentrated at reduced pressure. The remaining residue was purified by column chromatography on silica gel (hexane/EtOAc, 8/1) to afford 26g** (63 mg, 77%) as a brown solid: mp 33–35 °C; ¹H NMR (300 MHz, CDCl₃) δ 8.39 (br s, 1H), 7.69 (d, *J* = 7.3 Hz, 2H), 7.45 (t, *J* = 7.7 Hz, 2H), 7.33 (d, *J* = 7.3 Hz, 2H), 7.21 (d, *J* = 7.3 Hz, 1H), 7.11 (t, *J* = 7.7 Hz, 1H), 6.99–6.97 (m, 1H), 2.55 (t, *J* = 6.9 Hz, 2H), 1.75–1.63 (m, 2H), 1.62–1.50 (m, 2H), 1.00 (t, *J* = 7.2 Hz, 3H); ¹³C NMR (75.4 MHz, CDCl₃) δ 138.2 (C), 136.5 (C), 132.3 (C), 131.1 (C), 129.2 (2 × CH), 128.0 (CH), 125.3 (2 × CH), 123.9 (CH), 125.3 (CH), 115.8 (C), 110.7 (CH), 99.9

(CH), 93.2 (C), 79.3 (C), 31.2 (CH₂), 22.2 (CH₂), 19.6 (CH₂), 13.9 (CH₃); EI-LRMS *m/z* 273 (M⁺, 89), 258 (16), 244 (38), 230 (100), 202 (29), 127 (23); HRMS calcd for C₂₀H₁₉N, 273.1517; found, 273.1511.

General Procedure for the Synthesis of 4-Halo-3-(phenylthio)-2-substituted-1*H*-indoles 27a-b from Anilides 18: A mixture of the corresponding anilide 18aa or 18ba (0.4 mmol), alkyne (0.6 mmol), PdCl₂(PPh₃)₂ (8 mg, 3 mol%), CuI (4 mg, 5 mol%) and Et₂NH (44 mg, 0.6 mmol) in DMA (2 mL) was stirred for 2 h at 80 °C and then, freshly powdered NaOH (160 mg, 4 mmol) was added. The resulting mixture was heated under N₂ at 140 °C for 3 h (until the cyclization was completed as monitored by GC-MS). Then, Ph₂S₂ (105 mg, 0.48 mmol) was added and the reaction mixture was stirred overnight at 140 °C. Then, CH₂Cl₂ (10 mL) and 0.5 M HCl (10 mL) were added to the cooled reaction mixture. The separated aqueous phase was extracted with CH₂Cl₂ (3 × 10 mL). The combined organic layers were washed with water (2 × 30 mL), dried over anhydrous Na₂SO₄, and concentrated under reduced pressure. The remaining residue was purified by column chromatography on silica gel (hexane/EtOAc, 6/1) to afford the title compounds **27**:

4-Fluoro-2-pentyl-3-(phenylthio)-1*H***-indole (27a)**: Reaction of **18aa** (129 mg, 0.4 mmol) with 1heptyne (58 mg, 0.6 mmol), and then with Ph₂S₂ afforded **27a** (92 mg, 74%) as a brown solid: mp 78–80 °C; ¹H NMR (300 MHz, CDCl₃) δ 8.50 (br s, 1H), 7.26–7.02 (m, 7H), 6.76 (ddd, *J* = 10.9, 7.5, 1.1 Hz, 1H), 2.89 (t, *J* = 7.5 Hz, 2H), 1.70–1.60 (m, 2H), 1.34–1.24 (m, 4H), 0.84 (t, *J* = 7.0 Hz, 3H); ¹³C NMR (75.4 MHz, CDCl₃) δ 156.4 (d, *J* = 248.9 Hz, C), 146.1 (C), 140.3 (C), 138.2 (C), 128.7 (2 × CH), 125.8 (2 × CH), 124.7 (CH), 122.5 (d, *J* = 7.8 Hz, CH), 118.7 (d, *J* = 17.3 Hz, C), 107.1 (d, *J* = 3.9 Hz, CH), 106.4 (d, *J* = 19.2 Hz, CH), 97.0 (d, *J* = 2.3 Hz, C), 31.5 (CH₂), 29.3 (CH₂), 26.2 (CH₂), 22.5 (CH₂), 14.0 (CH₃); EI-LRMS *m/z* 313 (M⁺, 100), 256 (48), 222 (16), 148 (24), 69 (16); HRMS calcd for C₁₉H₂₀FNS, 313.1300; found, 313.1291.

4-Chloro-2-phenyl-3-(phenylthio)-1*H***-indole (27b):** Reaction of **18ba** (136 mg, 0.4 mmol) with phenylacetylene (61 mg, 0.6 mmol), and then with Ph₂S₂ afforded **27b** (103 mg, 77 %) as a white solid:

mp 131–133 °C; ¹H NMR (300 MHz, CDCl₃) δ 8.70 (br s, 1H), 7.66 (dd, J = 6.6, 2.9 Hz, 2H), 7.43–7.38 (m, 3H), 7.36–7.29 (m, 1H), 7.26–7.05 (m, 7H); ¹³C NMR (75.4 MHz, CDCl₃) δ 144.3 (C), 141.4 (C), 137.3 (C), 131.0 (C), 129.2 (CH), 128.9 (2 × CH), 128.7 (4 × CH), 127.0 (C), 126.8 (C), 125.3 (2 × CH), 124.6 (CH), 123.7 (CH), 122.8 (CH), 110.2 (CH), 98.8 (C); EI-LRMS *m*/*z* 337 (M⁺+2, 22), 335 (M⁺, 51), 299 (16), 267 (15), 223 (100), 190 (12), 121 (22), 119 (23), 77 (86), 51 (67); HRMS calcd for C₂₀H₁₄CINS, 335.0535; found, 335.0534.

General Procedure for the Synthesis of 4-Halo-3-phenylsulfanyl-1*H*-indoles 27c-d from 3-Halo-2-alkynylpropanamides 22: An excess of freshly powdered NaOH (120 mg, 3 mmol) was added to a solution of the corresponding 3-halo-2-alkynylpropanamide 22bb or 22cb (0.3 mmol) in DMA (1 mL). The resulting mixture was refluxed under N₂ at 140 °C until the cyclization was completed (2–3 h) (monitored by GC-MS). Then, Ph₂S₂ (78 mg, 0.36 mmol) was added to the mixture and the reaction was stirred overnight at 140 °C. CH₂Cl₂ (10 mL) and 0.5 M HCl (10 mL) were added to the cooled reaction mixture. The separated aqueous phase was extracted with CH₂Cl₂ (3 × 10 mL). The combined organic layers were washed with water (2 × 30 mL). The organic layer was dried over anhydrous Na₂SO₄ and concentrated at reduced pressure. The remaining residue was purified by column chromatography on silica gel (hexane/EtOAc, 6/1) to afford the title compounds 27:

2-Butyl-4-chloro-3-(phenylthio)-1*H***-indole (27c):** Reaction of **22bb** (88 mg, 0.3 mmol) with NaOH for 3 h at 140 °C, and then with Ph₂S₂ afforded **27c** (74 mg, 79%) as a white solid: mp 76–78 °C; ¹H NMR (300 MHz, CDCl₃) δ 8.47 (br s, 1H), 7.25 (ddd, J = 6.5, 2.4, 0.4 Hz, 1H), 7.22–7.15 (m, 2H), 7.12–7.03 (m, 5H), 2.91 (t, J = 7.6 Hz, 2H), 1.68–1.56 (m, 2H), 1.41–1.27 (m, 2H), 0.99 (t, J = 7.3 Hz, 3H); ¹³C NMR (75.4 MHz, CDCl₃) δ 147.5 (C), 141.3 (C), 136.9 (C), 128.7 (2 × CH), 126.3 (C), 126.1 (C), 125.4 (2 × CH), 124.4 (CH), 122.6 (CH), 122.2 (CH), 109.8 (CH), 98.6 (C), 31.6 (CH₂), 26.2 (CH₂), 22.5 (CH₂), 13.9 (CH₃); EI-LRMS *m*/*z* 317 (M⁺+2, 39), 315 (M⁺, 83), 272 (22), 236 (100), 204 (50), 164 (96), 119 (23), 77 (59); HRMS calcd for C₁₈H₁₈CINS, 315.0848; found, 315.0849.

4-Bromo-2-butyl-3-(phenylthio)-1*H***-indole (27d):** Reaction of **22cb** (101 mg, 0.3 mmol) with NaOH for 2.5 h, and then with Ph₂S₂ afforded **27d** (78 mg, 73%) as a pale brown solid: mp 86–88 °C; ¹H NMR (300 MHz, CDCl₃) δ 8.42 (br s, 1H), 7.30 (tdd, *J* = 8.0, 4.4, 0.9 Hz, 2H), 7.22–7.15 (m, 2H), 7.09–6.99 (m, 4H), 2.92 (t, *J* = 7.7 Hz, 2H), 1.67–1.56 (m, 2H), 1.41–1.26 (m, 2H), 0.89 (td, *J* = 7.1, 0.7 Hz, 3H); ¹³C NMR (75.4 MHz, CDCl₃) δ 147.9 (C), 141.5 (C), 136.7 (C), 128.7 (2 × CH), 127.3 (C), 125.7 (CH), 125.3 (2 × CH), 124.4 (CH), 123.0 (CH), 113.9 (C), 110.4 (CH), 99.4 (C), 31.6 (CH₂), 26.3 (CH₂), 22.5 (CH₂), 13.9 (CH₃); EI-LRMS *m*/*z* 361 (M⁺+2, 25), 359 (M⁺, 25), 236 (100), 223 (27), 208 (30), 77 (60), 51 (59); HRMS calcd for C₁₈H₁₈BrNS, 359.0343; found, 359.0346.

General Procedure for the Synthesis of 4-(Furan-2-yl)-2-sustituted-1*H*-indoles 28: A mixture of pre-milled $Pd(OAc)_2$ (1.3 mg, 2 mol%) and XPhos (5.7 mg, 4 mol%), CsF (100 mg, 0.66 mmol), the corresponding 4-chloroindole 23a or 23b (0.3 mmol) and tributyl(furan-2-yl)stannane (118 mg, 0.33 mmol) in DME (0.8 mL) were stirred under N₂ at 80 °C for 3 h (the completion of the coupling reaction was monitored by GC-MS). The reaction mixture was allowed to cool to rt and the crude was filtered through celite and washed with EtOAc (20 mL). The solvent was concentrated under reduced pressure and the residue was purified by column chromatography on silica gel (hexane/EtOAc) to afford the title compounds 28:

4-(Furan-2-yl)-2-phenyl-1*H***-indole (28a):** Reaction of **23a** (68 mg, 0.3 mmol), and purification by column chromatography (hexane/EtOAc, 8/1) afforded **28a** (71 mg, 91%) as a colorless oil: R_f 0.31 (hexane/AcOEt, 8/1); ¹H NMR (300 MHz, CDCl₃) δ 8.43 (br s, 1H), 7.73–7.64 (m, 3H), 7.58 (dd, J = 6.7, 1.6 Hz, 1H), 7.47 (t, J = 7.6 Hz, 2H), 7.40–7.35 (m, 2H), 7.31–7.24 (m, 2H), 6.92 (d, J = 3.3 Hz, 1H), 6.63 (dd, J = 3.3, 1.8 Hz, 1H); ¹³C NMR (75.4 MHz, CDCl₃) δ 154.6 (C), 141.8 (CH), 138.5 (C), 137.6 (C), 132.1 (C), 129.0 (2 × CH), 127.9 (CH), 125.3 (2 × CH), 124.9 (C), 123.0 (C), 122.4 (CH), 116.9 (CH), 111.7 (CH), 110.5 (CH), 106.5 (CH), 100.2 (CH); EI-LRMS *m*/*z* 259 (M⁺, 100), 230 (40), 202 (8), 127 (8); HRMS calcd for C₁₈H₁₃NO, 259.0997; found, 259.0994.

2-Butyl-4-(furan-2-yl)-1*H***-indole (28b):** Reaction of **23b** (62 mg, 0.3 mmol), and purification by column chromatography (hexane/EtOAc, 7/1) afforded **28b** (66 mg, 92%) as a white solid: mp 50–52 °C; ¹H NMR (300 MHz, CDCl₃) δ 7.85 (br s, 1H), 7.61 (d, *J* = 1.8 Hz, 1H), 7.56–7.52 (m, 1H), 7.23–7.20 (m, 2H), 6.85 (d, *J* = 3.3 Hz, 1H), 6.75 (s, 1H), 6.60 (ddd, *J* = 3.3, 1.8, 0.6 Hz, 1H), 2.76 (t, *J* = 7.6 Hz, 2H), 1.79–1.68 (m, 2H), 1.52–1.39 (m, 2H), 1.01 (t, *J* = 7.3 Hz, 3H); ¹³C NMR (75.4 MHz, CDCl₃) δ 154.8 (C), 141.5 (CH), 141.0 (C), 136.6 (C), 124.4 (C), 122.1 (C), 121.0 (CH), 116.4 (CH), 111.6 (CH), 110.0 (CH), 106.2 (CH), 99.6 (CH), 31.4 (CH₂), 28.1 (CH₂), 22.5 (CH₂), 14.0 (CH₃); EI-LRMS *m*/z 239 (M⁺, 56), 196 (100), 167 (14), 154 (4); HRMS calcd for C₁₆H₁₇NO, 239.1310; found, 239.1319.

General Procedure for the Synthesis of 4-Aryl-*1H*-indoles 29: In a Schlenk tube 4-bromo-1*H*indole 24a or 24b (1 equiv), phenylboronic acid (1.5 equiv) and $[Pd(PPh_3)_4]$ (3 mol%) were introduced under N₂. Then, DME (15 mL/mmol) was added followed by the addition of Na₂CO₃ (1.5 equiv) in H₂O (7 mL/mmol). The reaction mixture was vigorously stirred and heated at 80 °C overnight (the progress of the reaction was monitored by GC-MS). Then, CH₂Cl₂ (10 mL) and H₂O were added to the cooled reaction mixture. The separated aqueous phase was extracted with CH₂Cl₂ (3 × 20 mL). The combined organic extracts were dried over anhydrous Na₂SO₄ and evaporated under reduced pressure. The residue was purified by column chromatography (hexane/EtOAc, 8/1) on silica gel to afford the title compounds **29**:

2,4-Diphenyl-1*H***-indole (29a):** Reaction of **24a** (81 mg, 0.3 mmol) with phenylboronic acid (55 mg, 0.45 mmol) and [Pd(PPh₃)₄] (10 mg, 3 mol%), followed by the addition of Na₂CO₃ (48 mg, 0.45 mmol) in H₂O (2 mL) afforded **29a** (74 mg, 93%) as a white solid: mp 205–207 °C (lit.⁶⁰ mp 209 °C); ¹H NMR (300 MHz, CDCl₃) δ 8.42 (br s, 1H), 7.89–7.82 (m, 2H), 7.67 (d, *J* = 8.1 Hz, 2H), 7.61 (t, *J* = 7.7 Hz, 2H), 7.53–7.44 (m, 3H), 7.43–7.25 (m, 4H), 7.12 (d, *J* = 2.2 Hz, 1H); ¹³C NMR (75.4 MHz, CDCl₃) δ 141.3 (C), 138.3 (C), 137.3 (C), 134.5 (C), 132.2 (C), 129.1 (2 × CH), 128.9 (2 × CH), 128.7 (2 × CH), 127.8 (CH), 127.6 (C), 127.1 (CH), 125.2 (2 × CH), 122.7 (CH), 120.2 (CH), 110.2 (CH), 99.6 (CH);

EI-LRMS *m/z* 269 (M⁺, 100), 190 (10), 165 (53), 133 (11), 77 (28); HRMS calcd for C₂₀H₁₅N, 269.1204; found, 269.1204.

2-Butyl-4-phenyl-1*H***-indole (29b):** Reaction of **24b** (200 mg, 0.8 mmol) with phenylboronic acid (146 mg, 1.2 mmol) and [Pd(PPh₃)₄] (24 mg, 3 mol%), followed by the addition of Na₂CO₃ (127 mg, 1.2 mmol) in H₂O (6 mL) afforded **29b** (163 mg, 82%) as a pale brown oil: R_f 0.64 (hexane/EtOAc, 6/1); ¹H NMR (400 MHz, CDCl₃) δ 7.88–7.83 (m, 3H), 7.60 (t, J = 7.6 Hz, 2H), 7.48 (t, J = 7.6 Hz, 1H), 7.33–7.30 (m, 3H), 6.56 (d, J = 1.7 Hz, 1H), 2.77 (t, J = 7.6 Hz, 2H), 1.81–1.71 (m, 2H), 1.54–1.44 (m, 2H), 1.05 (t, J = 7.3 Hz, 3H); ¹³C NMR (100.6 MHz, CDCl₃) δ 141.6 (C), 140.6 (C), 136.3 (C), 133.4 (C), 128.8 (2 × CH), 128.5 (2 × CH), 127.0 (C), 126.8 (CH), 121.3 (CH), 119.6 (CH), 109.7 (CH), 98.9 (CH), 31.4 (CH₂), 28.0 (CH₂), 22.5 (CH₂), 14.0 (CH₃); EI-LRMS *m*/z 249 (M⁺, 23), 206 (100), 178 (15), 165 (16); HRMS calcd for C₁₈H₁₉N, 249.1517; found, 249.1528.

Acknowledgment. We thank the Ministerio de Ciencia e Innovación (MICINN) and FEDER (CTQ2007-61436/BQU and CTQ2010-15358) and Junta de Castilla y León (BU021A09 and GR-172) for financial support. V.G. thanks Ministerio de Educación y Ciencia for a MEC-FPU predoctoral fellowship. P.G.-G. and M.A.F.-R. thank MICINN for "Juan de la Cierva" and "Ramón y Cajal" contracts.

Supporting Information Available. Copies of ¹H and ¹³C NMR spectra of all products. This material is available free of charge via the Internet at http://pubs.acs.org.

References.

(1) (a) Somei, M.; Yamada, F. Nat. Prod. Rep. 2005, 22, 73–103. (b) Higuchi, K.; Kawasaki, T. Nat.
Prod. Rep. 2007, 24, 843–868. (c) Ishikura, M.; Yamada, K. Nat. Prod. Rep. 2009, 26, 803–852.

(2) For reviews, see: (a) Cacchi, S.; Fabrizi, G. *Chem. Rev.* 2005, *105*, 2873–2920. (b) Humphrey, G.
R.; Kuethe, J. T. *Chem. Rev.* 2006, *106*, 2875–2911. (c) Barluenga, J.; Rodríguez, F.; Fañanás, F. J. *Chem. Asian J.* 2009, *4*, 1036–1048.

(3) Thallation: (a) Somei, M.; Yamada, F.; Kunimoto, M.; Kaneko, C. Heterocycles 1984, 22,

797-801. (b) Wipf, P.; Yokokawa, F. Tetrahedron Lett. 1998, 39, 2223-2226; Mercuriation: (c) Brown,

- M. A.; Kerr, M. A. Tetrahedron Lett. 2001, 42, 983-985; Lithiation: (d) Iwao, M. Heterocycles 1993,
- 36, 29-32. (e) Chauder, B.; Larkin, A.; Snieckus, V. Org. Lett. 2002, 4, 815-817.
 - (4) Chae, J.; Buchwald, S. L. J. Org. Chem. 2004, 69, 3336-3339.
 - (5) Davies, H. M. L.; Manning, J. R. J. Am. Chem. Soc. 2005, 128, 1060-1061.
 - (6) Li, L.; Martins, A. Tetrahedron Lett. 2003, 44, 5987–5990.
 - (7) (a) Watanabe, M.; Yamamoto, T.; Nishiyama, M. Angew. Chem. Int. Ed. 2000, 39, 2501-2504. (b)
- Willis, M. C.; Brace, G. N.; Findlay, T. J. K.; Holmes, I. P. Adv. Synth. Catal. 2006, 348, 851-856. (c)
- Taber, D. F.; Tian, W. J. Am. Chem. Soc. 2006, 128, 1058-1059. (d) Sanz, R.; Escribano, J.; Pedrosa,
- M. R.; Aguado, R.; Arnáiz, F. J. Adv. Synth. Catal. 2007, 349, 713-718. (e) Barluenga, J.; Jiménez-

Aquino, A.; Aznar, F.; Valdés, C. J. Am. Chem. Soc. 2009, 131, 4031-4041.

- (8) See, for instance: (a) Tidwell, J. H.; Buchwald, S. L. J. Am. Chem. Soc. 1994, 116, 11797-11810.
- (b) Söderberg, B. C.; Shriver, J. A. J. Org. Chem. 1997, 62, 5838-5845. (c) Barluenga, J.; Fañanás, F.
- J.; Sanz, R.; Fernández, Y. Chem. Eur. J. 2002, 8, 2034–2046.
 - (9) Only 2,3-dichloroaniline is commercially available.
 - (10) (a) Corbett, J. F.; Holt, J. F. J. Chem. Soc. 1961, 5029-5037. (b) Lemaire, M.; Guy, A.; Boutin,
- P.; Guette, J. P. Synthesis, 1989, 761–763. (c) Liedholm, B. Acta Chem. Scand. 1993, 47, 701–705.
 - (11) (a) Lamm, B.; Liedholm, B. Acta Chem. Scand. 1967, 21, 2679–2688. (b) Tuccinardi, T.; Bertini,
- S.; Martinelli, A.; Minutolo, F.; Ortore, G.; Placanica, G.; Prota, G.; Rapposelli, S.; Carlson, K. E.; Katzenellenbogen, J. A.; Macchia, M. J. Med. Chem. 2006, 49, 5001–5012.
 - (12) Singh, R.; Just, G. J. Org. Chem. 1989, 54, 4453-4457.
- (13) McKittrick, B.; Failli, A.; Steffan, R. J.; Soll, R. M.; Hughes, P.; Schmid, J.; Asselin, A. A.; Shaw, C. C.; Noureldin, R.; Gavin, G. J. Heterocycl. Chem. 1990, 27, 2151–2163.

(14) Only 2,3-dichloronitrobenzene is commercially available. Other 2,3-dihalonitrobenzene derivatives have been prepared as intermediates in the multi-step syntheses of some 2,3-dihaloanilines. See refs. (11) and (12).

(15) (a) Do, H.-Q.; Daugulis, O. Org. Lett. 2009, 11, 421–423. (b) Popov, I.; Do, H.-Q.; Daugulis, O.
J. Org. Chem. 2009, 74, 8309–8313.

(16) (a) Sanz, R.; Castroviejo, M. P.; Fernández, Y.; Fañanás, F. J. J. Org. Chem. 2005, 70, 6548–6551. See, also: (b) Sanz, R.; Castroviejo, M. P.; Guilarte, V.; Pérez, A.; Fañanás, F. J. J. Org. Chem. 2007, 72, 5113–5118. (c) Sanz, R.; Guilarte, V.; Hernando, E.; Sanjuán, A. M. J. Org. Chem. 2010, 75, 7443–7446.

(17) Bunnett, J. F.; Zahler, R. E. Chem. Rev. 1951, 49, 273–412.

(18) For a preliminary communication, see: Sanz, R.; Guilarte, V.; García, N. Org. Biomol. Chem.2010, 8, 3860–3864.

(19) For a recent review about synthetic applications of arynes, see: Sanz, R. Org. Prep. Proc. Int. **2008**, 40, 215–291.

(20) Clark, R. D.; Caroon, J. M. J. Org. Chem. 1982, 47, 2804–2806.

(21) A ca. 1:1 mixture of 7 and 1b was obtained at 0 °C.

(22) Over this temperature benzyne formation is expected if the corresponding dilithiated species **2b** would be formed. See: Reavill, D. R.; Richardson, St. K. *Synth. Commun.* **1990**, *20*, 1423–1436.

(23) At 0 °C no starting material remained in the crude reaction mixture, probably due to *o*-lithiation and further benzyne generation that gives rise to an untreatable mixture.

(24) (a) Muchowski, J. M.; Venuti, M. C. J. Org. Chem. 1980, 45, 4798–4801. (b) Stanetty, P.; Koller,

H.; Mihovilovic, M. J. Org. Chem. 1992, 57, 6833-6837.

(25) The formation of **9** from **8** through a formal reduction could be understood by supposing the generation of a benzyne and further attack of a hydride derived from i-Pr₂NH.

(26) See refs. (20) and (22). See also: (a) Fisher, L. E.; Caroon, J. M. Synth. Commun. 1989, 19, 233–237. (b) S. Takagishi, G. Katsoulos, M. Schlosser, Synlett 1992, 360–362. For related formation of 7-lithiobenzothiazole derivatives, see: (c) Stanetty, P.; Krumpak, B. J. Org. Chem. 1996, 61, 5130–5133. (d) Fairhurst, R. A.; Janus, D.; Lawrence, A. Org. Lett. 2005, 7, 4697–4700.

(27) Compound **10** probably comes from *t*-BuLi addition to the expected 2-*t*-butoxy-7-iodobenzoxazole. In the same way, formation of **11** could likely be due to subsequent elimination of *t*-BuOH from **10** under the reaction conditions.

(28) 2-Bromo-3-nitrochlorobenzene has been prepared from 2-chloro-6-nitroaniline, which is obtained as the minor isomer (14% yield) in the chlorination reaction of *o*-nitroaniline. See: Liedholm, B. *Acta Chem. Scand.* **1969**, *23*, 3175–3186.

(29) Wunderlich, S. H.; Knochel, P. Angew. Chem. Int. Ed. 2007, 46, 7685-7688.

(30) Rossi, R. A.; Bunnett, J. F. J. Org. Chem. 1972, 37, 3570.

(31) Scherrer, R. A.; Beatty, H. R. J. Org. Chem. 1972, 37, 1681-1686.

(32) (a) Bucherer, H. T. J. Prakt. Chem. 1904, 69, 49–91. (b) Drake, N. L. Org. React. 1942, 1, 105.

(33) See, for instance: (a) Campeau, L.-C.; Parisien, M.; Jean, A.; Fagnou, K. J. Am. Chem. Soc. 2006,

128, 581-590. (b) Ogata, T.; Hartwig, J. F. J. Am. Chem. Soc. 2008, 130, 13848-13849. (c) So, C. M.;

Zhou, Z.; Lau, C. P.; Kwong, F. Y. Angew. Chem. Int. Ed. 2008, 47, 6402–6406.

(34) Surry, D. S.; Buchwald, S. L. Angew. Chem. Int. Ed. 2008, 47, 6338-6361.

(35) See, for instance: (a) Coutts, I. G. C.; Southcott, M. R. J. Chem. Soc., Perkin Trans 1 1990,

767-771. (b) Bonini, C.; Funicello, M.; Scialpi, R.; Spagnolo, P. Tetrahedron 2003, 59, 7515-7520. (c)

El Kaïm, L.; Grimaud, L.; Oble, J. Angew. Chem. Int. Ed. 2005, 44, 7961-7964. (d) Bonini, C.;

Cristiani, G.; Funicello, M.; Viggiani, L. Synth. Commun. 2006, 36, 1983-1990. (e) Patriciu, O.-I.;

Finaru, A.-L.; Massip, S.; Leger, J.-M.; Jarry, C.; Guillaumet, G. Org. Lett. 2009, 11, 5502-5505. (f)

Yang, H.; Li, Z.-B.; Shin, D.-S.; Wang, L.-Y.; Zhou, J.-Z.; Qiao, H.-B.; Tian, X.; Ma, X.-Y.; Zuo, H.

Synlett 2010, 483-487.

(36) Bayles, R.; Johnson, M. C.; Maisey, R. F.; Turner, R. W. Synthesis 1977, 31-33.

(37) (a) Weidner, J.; Weintraub, P. M.; Schnettler, R. A.; Peet, N. P. *Tetrahedron* 1997, 53, 6303–6312. (b) Mizuno, M.; Yamano, M. *Org. Lett.* 2005, 7, 3629–3631.

(38) The yields for the synthesis of *O*-2-bromo-3-halophenylcarbamates **15bb**, **15cb** and **15cd** were improved to 83%, 87%, and 71%, respectively, by using CBr_4 as electrophile instead of $C_2H_4Br_2$.

(39) Easily prepared by reaction of commercially available 2-bromo-2-methylpropanoyl bromide with aqueous ammonium hydroxide. See ref. 35a

(40) Kondo, Y.; Shilai, M.; Uchiyama, M.; Sakamoto, T. J. Am. Chem. Soc. 1999, 121, 3539-3540.

(41) On the other hand, treatment of **18ba** with NaOH in ethanol did not give rise to any hydrolyzed compound even after prolonged time.

(42) Oskooie, H. A.; Heravi, M. M.; Behbahani, F. K. *Molecules* **2007**, *12*, 1438–1446. For a review, see: Heravi, M. M.; Sadjadi, S. *Tetrahedron* **2009**, *65*, 7761-7775.

(43) Battistuzzi, G.; Cacchi, S.; Fabrizi, G. *Eur. J. Org. Chem.* 2002, 2671–2681. For some representative examples, see: (a) Arcadi, A.; Cacchi, S.; Fabrizi, G.; Marinelli, F.; Parisi, L. M. *J. Org. Chem.* 2005, *70*, 6213–6217. (b) Cacchi, S.; Fabrizi, G.; Goggiamani, A. *Adv. Synth. Catal.* 2006, *348*, 1301–1305. (c) Cacchi, S.; Fabrizi, G.; Goggiamani, A.; Perboni, A.; Sferrazza, A.; Stabile, P. *Org. Lett.* 2010, *12*, 3279–3281.

(44) (a) Chaplin, J. H.; Flynn, B. L. Chem. Commun. 2001, 1594–1595. (b) Lu, B. Z.; Zhao, W.; Wei,

H.-X.; Dufour, M.; Farina, V.; Senanayake, C. H. Org. Lett. 2006, 8, 3271-3274. (c) Chen, Y.; Markina,

N. A.; Larock, R. C. Tetrahedron 2009, 65, 8908-8915.

(45) (a) Sanz, R.; Guilarte, V.; Castroviejo, M. P. *Synlett* **2008**, 3006–3010. (b) Sanz, R.; Guilarte, V.; Pérez, A. *Tetrahedron Lett.* **2009**, *50*, 4423–4426.

(46) Treatment of **22ba** or **22ca** with KO*t*Bu in DMF gave rise to lower yields of the corresponding indoles **23** (ca. 30%). See: Rodriguez, A. L.; Koradin, C.; Dohle, W.; Knochel, P. *Angew. Chem. Int. Ed.* **2000**, *39*, 2488–2490.

70

(47) Although we also tried the selective mono-alkynylation of **18bc** with 1-ethynylcyclohexene, the use of less than two equivalents of the alkyne gave rise to a mixture of the possible isomers bearing one alkynyl moiety at both C-2 and C-3 positions, along with minor amounts of the starting material and **25c**.

- (48) Gelman, D.; Buchwald, S. L. Angew. Chem. Int. Ed. 2003, 42, 5993-5996.
- (49) Liang, Y.; Xie, Y.-X.; Li, J.-H. J. Org. Chem. 2006, 71, 379-381.
- (50) Naber, J. R.; Buchwald, S. L. Adv. Synth. Catal. 2008, 350, 957-961.
- (51) Witulski, B.; Azcon, J. R.; Alayrac, C.; Arnautu, A.; Collot, V.; Rault, S. Synthesis 2005, 771–780.
 - (52) Stauffer, C. E. J. Am. Chem. Soc. 1972, 94, 7887-7891.
 - (53) Phipps, R. J.; Gaunt, M. J. Science 2009, 323, 1593–1597.
 - (54) Chankeshwara, S. V.; Chakraborti, A. K. Tetrahedron Lett. 2006, 47, 1087–1091.
 - (55) Blunck, J. M.; Hughes, P. E.; Scroggie, J. G. J. Med. Chem. 1969, 12, 195-196.
 - (56) Tuccinardi, T.; Bertini, S.; Martinelli, A.; Minutolo, F.; Ortore, G.; Placanica, G.; Prota, G.;

Rapposelli, S.; Carlson, K. E.; Katzenellenbogen, J. A.; Macchi, M. J. Med. Chem. 2006, 49, 5001–5012.

- (57) Hanzlik, R. P.; Weller, P. E.; Desai, J.; Zheng, J.; Hall, L. R.; Slaughter, D. E. J. Org. Chem. **1990**, 55, 2736–2742.
 - (58) Fang, Y.-Q.; Lautens, M. Org. Lett. 2005, 7, 3549-3552.
- (59) Barluenga, J.; Jiménez-Aquino, A.; Aznar, F.; Valdés, C. J. Am. Chem. Soc. 2009, 131, 4031–4041.
 - (60) Allen, C. F.; Gilbert, M. R.; Young, D. M. J. Org. Chem. 1937, 2, 235-244.