

# Research Article

# Self-Regulation and Rubrics Assessment in Structural Engineering Subjects

# María Consuelo Sáiz Manzanares,<sup>1,2</sup> Miguel Ángel Sánchez Báez,<sup>3</sup> Vanesa Ortega-López,<sup>4</sup> and Juan M. Manso Villalaín<sup>4</sup>

<sup>1</sup>Department of Science Educational, University of Burgos, Spain
 <sup>2</sup>Facultad de Humanidades y Educación, C/Villadiego, s/n, 09001 Burgos, Spain
 <sup>3</sup>University of Burgos, Spain
 <sup>4</sup>Department of Civil Engineering, University of Burgos, Spain

Correspondence should be addressed to María Consuelo Sáiz Manzanares; mcsmanzanares@ubu.es

Received 15 July 2014; Accepted 4 December 2014

Academic Editor: Bernhard Schmidt-Hertha

Copyright © 2015 María Consuelo Sáiz Manzanares et al. This is an open access article distributed under the Creative Commons Attribution License, which permits unrestricted use, distribution, and reproduction in any medium, provided the original work is properly cited.

Present-day university systems need to educate graduates who are confident and highly independent, attributes that are especially relevant to engineering. We need to develop active methods that can analyze the prior knowledge of students and that impart teaching based on self-regulation and self-assessment by the student. In this study, we work with a sample of 116 students of architecture following a Structural Engineering subject module (61 in the experimental group and 55 in the control group). The objectives of the investigation are (1) to test whether significant differences exist in the knowledge of students after a training program in self-regulation and (2) to test whether the use of rubrics will improve the perceptions of students with regard to their own knowledge. We found that students trained in self-regulation methodologies improved their procedural knowledge in the field of structural engineering. Likewise, student self-perceptions of their own knowledge increased in relation to the design and expert assessment of structural elements and the graphic representation of constructive elements.

# **1. Introduction**

The global university system needs to educate confident graduates with a high degree of autonomy in their professional activity [1]. Better learning is an investment of the educational system to train more effective graduates for the global employment market. In particular, over the last decade, the university system has made an effort at a global level to incorporate active methods into the classroom (work in groups, cooperative learning, constructive learning, meaningful learning, etc.) and evaluation methods in which students participate (self-evaluation processes) [2].

Self-regulation is prominent among these active methods [3] and represents a fundamental tool available to the teacher to facilitate successful learning among students. Selfregulation processes mean that it is the students themselves who represent the tasks, plan the steps for their solution, evaluate the processes and the products of their learning, and plan different problem-solving paths where necessary. All these techniques help individuals to learn better, developing more certain and profound learning [4].

A direct relation also appears to exist between the processes of self-regulation, student motivation towards learning, and self-evaluation processes [5]. Recent research [6, 7] has pointed to the importance of feedback from the teacher in the development of student learning. However, some types of feedback are more effective than others [8]. Feedback from the teacher will be more or less effective in accordance with the use that students make of the learning strategies, above all the metacognitive and the motivational strategies, as these types of strategies will increase the levels of learner control over the task to be solved [9]. In addition, for the feedback to be effective [10], teachers should

- (2) plan the problem-solving process,
- (3) analyze the progress of their learners.

Likewise, to develop a good idea of student perceptions of their own learning, the teacher should [11]

- (1) clarify, before starting the teaching process, the competences that the students have to acquire,
- provide clear criteria to students on successful learning results,
- (3) relate the prior knowledge and the "meta" knowledge of the assignment,
- (4) seek to reduce the gap between beliefs on the subject and the objectives of the teaching-learning process,
- (5) ensure *feedback*, as this reduces the gap between their beliefs on the subject matter and the objectives of the teaching-learning process.

We may therefore link successful learning directly to processes of self-regulation. Recent research [12, 13] has demonstrated that the skill of precise estimation of one's own performance, confidence in knowledge, and knowledge on strategies and on problem-solving can be learnt and can therefore be taught. So, we have criteria that define the success of the teacher with links to teacher feedback and to the corrections made to student learning [14]. Likewise, the calibration of student perceptions of their own learning is a key factor in the development of metacognition and self-regulation. Self-regulation will be scant or nonexistent if students have no knowledge of their current state of learning and the levels they wish to reach at the end of the degree course [15].

The teacher should therefore take into account the following factors:

- (1) an analysis of the students' reflective processes,
- (2) an analysis of the prior knowledge held by students before they start the course (the better and the more appropriate the prior learning, the better the learning outcomes; the worse the prior learning, the greater the overconfidence and the worse the learning outcomes),
- (3) feedback that should improve student self-regulation,
- (4) definition of the competences or learning goals,
- (5) structuring of the content and the tasks that will help to improve student confidence in their own learning,
- (6) the use of oral reinforcement in the processes of continuous evaluation that will provide information on student learning processes [16].

One of the best instruments to enable feedback in self-regulation processes is rubrics [17]. Their use will allow the teacher to obtain indicators that help them to improve their teaching plans and to increase the quality of student learning [18–20].

 TABLE 1: Research participants.

Individuals	N	Men	Women	М	SD
Experimental group	61	36	25	27.3	0.1
Control group	55	31	24	27.6	0.2
Total	116	67	49	27.5	0.15

M: mean age.

SD: standard deviation age.

Aims of research were to

- establish the learning strategies that students use in the Structural Engineering module,
- (2) test whether significant differences exist between the experimental group and the control group following the self-regulated learning program in conceptual and procedural knowledge on the Structural Engineering module,
- (3) test whether significant differences exist between the experimental group and the control group following the self-regulated learning in the self-perception of the students with regard to their knowledge learnt on the Structural Engineering module.

#### 2. Methodology

*2.1. Participants.* We worked with a sample of 116 students studying on the third year of their degree course in *Technical Architecture* on the Structural Engineering module. Table 1 presents the characteristics of the sample.

#### 2.2. Instruments

2.2.1. Learning Strategies Scales (ACRA) [21]. ACRA measures the use of 32 learning strategies concerning various aspects of information processing. Assessment is through a Likert scale (1 to 4) that is divided into the following: Scale I: acquisition of information (attentional and review strategies: with 20, maximum raw score 80 points, and maximum percentile 99); Scale II: coding (mnemonics, organization, and elaboration: with 46 items, maximum raw score 184 points, and maximum percentile 99); Scale III: retrieval (seeking and generating a response: with 18 items, maximum raw score 72 points, and maximum percentile 99); and Scale IV: metacognitive strategies. The scale distinguishes two subscales: metacognitive strategies (self-knowledge, planning and regulation, and assessment: with 17 items, maximum raw score 68 points, and maximum percentile 99) and support information strategies (self-instructions, self-control, and motivation: with 17 items, maximum raw score 68 points, and maximum percentile 99). Cronbach's Alpha was used to test the reliability of the scales, with the following results: Scale I:  $\alpha = 0.81$ ; Scale II:  $\alpha = 0.83$ ; Scale III:  $\alpha = 0.80$ ; and Scale IV: metacognition and information processing support strategies,  $\alpha = 0.87$ . Likewise, Cronbach's Alpha applied to the reliability of the instrument used for this study gave the following results: Scale I:  $\alpha = 0.78$ ; Scale II:  $\alpha = 0.92$ ; Scale

	EG	CG			
Learning strategies	<i>n</i> = 61	<i>n</i> = 55	F	Р	$\eta^2$
	M (SD)	M (SD)			
Scale I: acquisition strategies	51.54 (28.18)	50.94 (27.18)	1.31	0.29	0.00
Scale II: coding strategies	61.54 (25.88)	61.34 (24.89)	0.54	0.46	0.00
Scale I: retrieval strategies	53.88 (24.88)	53.45 (23.28)	0.76	0.38	0.00
Scale I: metacognition and information processing support strategies	42.06 (26.48)	42.06 (23.34)	0.01	0.97	0.00
* 77 - 2.005					

 $*P \le 0.05.$ 

 TABLE 3: Single factor ANOVA of prior knowledge before program (experimental and control).

TABLE 4: Single factor ANOVA of prior knowledge after the program	1
(experimental versus control group).	

CG

n = 55

M(DT)

3.49 (0.53)

3.51 (0.55)

F

0.08

EG

*n* = 61

M(DT)

3.50 (0.50)

3.56 (0.37)

Prior knowledge

Conceptual

Procedural

 $*P \le 0.05.$ 

	EG	CG			
Prior knowledge	<i>n</i> = 61	<i>n</i> = 55	F	P	$\eta^2$
	M (SD)	M (SD)			
Conceptual	3.38 (0.51)	3.40 (0.56)	0.91	0.34	0.00
Procedural	3.41 (0.39)	3.50 (0.45)	0.13	0.71	0.00
$*P \le 0.05.$					

III:  $\alpha = 0.83$ ; and Scale IV: metacognition and information processing support strategies,  $\alpha = 0.90$ .

2.2.2. Teaching Program Based on Self-Regulated Learning in Problem Solving Related to Structural Engineering. This program consisted of 6 topics. Topic 1: knowledge of materials used in building; Topic 2: design and estimation of specific structural elements; Topic 3: design and testing of structures; Topic 4: constructive systems for the execution of foundations; Topic 5: graphic representation of constructive elements; and Topic 6: the solution of foundation-related problems. These themes were structured around (1) an analysis of prior knowledge needed for the student to gain a significant grasp of the subject, (2) explanation of the topic in itself, (3) evaluation criteria of knowledge on the topic, (4) materials needed to work with the topic, (5) activities in the form of problems the teacher presents to approach a significant understanding of the topic, and (6) generalization of the activities, problems, and tasks other than those studied that permit the transference of acquired learning. We used a self-instructional methodology for the acquisition of these contents (both conceptual and procedural) based on the use of self-response questions. The teacher used self-regulated strategies with the students through self-administered questions. This methodology helped the students to interrelate both the conceptual and the procedural knowledge.

2.2.3. Questionnaire on Prior Knowledge (See Appendix A). It consists of 22 items that analyze the conceptual knowledge of the student with regard to Structural Engineering and 7 items that evaluate the procedural knowledge of students in problem solving that relates to Structural Engineering.

*2.2.4. Rubrics (See Appendix B).* A total of 6 rubrics evaluated the knowledge of students in the 6 topics described above (as an example, we present the rubrics corresponding to Topics

2 and 5 in Appendix B). The rubrics were used by students to regulate and to assess their own learning. The self-assessment results were also used by the teacher as a student feedback procedure on their own learning. Likewise, the teacher also used this strategy as a continuous assessment procedure on the outcomes of the student learning process.

2.3. Procedure. Before beginning the self-regulated learning program on problem-solving, the ACRA learning strategies scales were administered to the two groups of students, as well as the questionnaire on prior knowledge of Structural Engineering, and the rubric-based evaluation scale. Subsequently, the program took place over one term using a self-regulated learning methodology for problem solving. Finally, we administered a postprogram test of acquired knowledge using the same rubric-based evaluation scale.

#### 3. Data Analyses

Descriptive statistics (mean and standard deviation) were calculated, as well as a fixed-effect ANOVA (the group following the self-regulation program versus the control group), and the effect value ( $\eta^2$ ) was found.  $\eta^2$  is the effect size, in other words, the variance that explains the variable or factor to study. It is the proportion of variance that explains the independent variable (factor) [22].

#### 4. Results

A fixed-effect ANOVA was calculated for the learning strategies scale (ACRA) and previous knowledge on Structural Engineering, to test whether the groups were homogeneous before the program started. As we may see in Tables 2 and 3, significant differences were found neither between the experimental group and the control group nor between the learning strategies that students used and the previous knowledge

 $\eta^2$ 

0.00

0.10

Р

0.76

8.77 0.00\*

	GE	GC			
Rubrics	n = 61	<i>n</i> = 55	F	Р	$\eta^2$
Rubiles	M (SD)	M (SD)	1'	Γ	η
	before/after	before/after			
Rubric 1	3.76 (0.42)/3.79 (0.47)	3.73 (0.41)/3.79 (0.52)	0.91	0.34	0.00
Rubric 2	3.89 (0.50)/3.98 (0.47)	3.78 (0.56)/3.79 (0.52)	4.16	$0.04^{*}$	0.01
Rubric 3	3.86 (0.35)/3.90 (0.35)	3.87 (0.37)/3.89 (0.37)	0.06	0.80	0.00
Rubric 4	3.51 (0.55)/3.52 (0.62)	3.50 (0.61)/3.51 (0.61)	0.18	0.89	0.00
Rubric 5	3.54 (0.62)/3.74 (0.60)	3.53 (0.38)/3.31 (0.56)	15.26	$0.00^{*}$	0.11
Rubric 6	3.66 (0.33)/3.67 (0.34)	3.65 (0.32)/3.66 (0.33)	0.47	0.82	0.00

TABLE 5: Single factor ANOVA of rubrics before and after the self-regulation program (experimental versus control group).

 $*P \le 0.05.$ 

on engineering structures before the program began. We may therefore conclude that they were homogeneous groups.

The first hypothesis stated that "significative differences will exist in conceptual and procedural knowledge of Structural Engineering following the teaching program on selfregulation between the experimental group and the control group." A fixed-effect ANOVA was performed (selfregulation group versus control group). As may be seen in Table 4, significative differences were found after the program, which corroborated better procedural knowledge of Structural Engineering in the experimental group.

The second hypothesis stated that "significative differences will exist after the teaching program between the selfperceptions of students in the experimental group and in the control group with regard to their self-knowledge of Structural Engineering."

As may be seen in Table 5, significative differences were found between knowledge of Topic 2 (evaluated with rubric 2) which refers to the design and estimation of specific structural elements and Topic 5 (evaluated with rubric 5) which refers to the graphic representation of constructive elements.

#### 5. Conclusions

The teaching program has centered on self-regulated learning, feedback given to students on their learning processes, and the use of rubrics that facilitate student self-evaluation of their own learning. This program has improved the procedural skills of students and the fine-tuning of their own perceptions of their knowledge, especially with regard to knowledge that relates to the design and estimation of structural elements and the graphic representation of constructive elements [6-8, 10]. However, this type of methodology requires more homogeneous and longer programs before we may generalize its results (to all the subjects of the degree course). Likewise, we have highlighted the importance of the teacher forming an idea of the prior knowledge of students in the subject. Those measures lead to better harmonization of the study plan with the subject matter and the creation of more certain learning outcomes. Likewise, it is essential for students to become aware of the starting point when they embark on the study of a new subject and of their progress throughout the teaching-learning process. The use of rubrics

by the teacher has shown itself to be effective, allowing both teacher and students to measure prior (conceptual and procedural) knowledge. Moreover, rubrics also assist the analysis of student progress in the teaching process. The final objective is to increase effective and independent student learning. This aspect is especially relevant for engineering courses, as the work of future engineers has to be autonomous, certain, and based on problem-solving and decision-making.

In future research, our intention is complete longitudinal studies that will provide insight into the relation between work on self-regulation and the efficiency at work of future graduates. We should point out that although we found significant differences, the size effect was low in all of them. These low values indicate the use of an effective self-regulatory approach by the teacher even though it fails to explain a high percentage of variance (level of prior knowledge before and after and perception of knowledge). This fact has to be analyzed over the duration of the training (one semester). In order to achieve higher effect values, teaching based on self-regulation should be an ongoing practice throughout the development of the degree course. Therefore, we propose as future research the expansion of self-regulation training procedures, involving more teachers from one degree course.

### Appendices

## A. Questionnaire on Prior Knowledge

Module: Structural Engineering

Teacher:

Higher Polytechnic School:

Degree: Technical Architecture

A Likert-type scale from 1 to 5 was used for the measurement of the responses, where 1 is "not at all sure" and 5 is "totally sure."

Conceptual Knowledge

- (1) I can define the concept of a foundation.
- (2) I can define the parts of the building foundation project.
- (3) I can describe the essential keys of a geotechnical study.

		TAB	Table 6		
Evaluation criteria	Excellent	Very good	Good	Very poor	Unacceptable
Explain the different types of foundation elements used in construction.	In accordance with the proposed problem, the student explains the different foundation elements used in building work through different problem-solving procedures.	In accordance with the proposed problem, the student explains the different foundation elements used in building work through a single problem-solving procedure.	In accordance with the proposed problem, the student explains the different foundation elements in building work through a single procedure. However, the student makes some nonsignificant mistakes (75–60% accuracy).	The student gives an imprecise definition of the different elements of the foundation used in building work. The solution of the problem therefore contains significant mistakes (50% error rate).	The student does not describe the different elements of the foundation used in building work. No solution is given to the building problem that is proposed
36%	5	4	.00	2	1
Test the foundation elements in accordance with current building regulations.	The student tests and completes simplifications in accordance with current regulations, which are on the conservative side, that help with the calculation.	The student tests the safety of a foundation with reference to current regulations.	The student tests the safety of a foundation on the basis of current safety regulations. However, the student makes some nonsignificant mistakes (75–60% accuracy).	The student tests some aspects of the safety of a foundation in relation to current regulations, but the work presents significant mistakes (50% error rate).	The student does not test the safety of a foundation in relation to current legislation.
32%	5	4	°.	2	1
Describe the reason for the different tests specified in the regulations on foundation elements.	The student describes all the reasons for performing the different tests in the regulations on foundation elements (with no errors, 100% accuracy).	The student describes almost all the reasons for performing the different tests in the regulations on foundation elements (with no significant errors, 90–80% accuracy).	The student describes the most basic reasons for performing the different tests in the regulations on foundation elements (75–60% accuracy).	The student describes very few reasons for performing the tests in the regulations on foundation elements (50% error rate).	The student describes no reasons for performing the different tests indicated in the regulations on foundation elements.
32%	5	4	3	2	1

Evaluation criteria	Excellent	Very good	Good	Very poor	Unacceptable
Represent foundation elements in graphic form.	The student completes graphic representations of foundation elements in a precise manner after hypothesis tests in relation to constructive systems (with no errors, 100% accuracy).	The student completes graphic representations of foundation elements with some nonsignificant imprecisions after hypothesis tests in relation to constructive systems (with no significant errors, 90–80% accuracy).	The student completes graphic representations of the foundation elements with some mistakes after testing the hypotheses in relation to constructive systems (75–60% accuracy).	The student completes graphic representations with very significant errors in the foundation elements (50% error rate).	The student fails to represent the foundation elements in graphic form.
45%	Ŋ	4	3	2	1
	The student interprets the	The student interprets the elements that appear in the	The student interprets the elements that appear in the	The student presents very significant errors in the	; ]
Interpret elements that appear in the graphic	elements that appear in the graphic representation in a	graphic representation. However, the work contains	graphic representation. However, there may be	expression and the composition of the	The student offers no interpretation of the
representation.	precise way (with no errors, 100% accuracy).	some minor imprecisions (no significant errors, 90–80% accuracy).	some nonsignificant mistakes (75–60% accuracy).	elements in the graphic representation (50% error rate).	graphic presentation.
55%	Û	4	ς.	2	1

$\sim$
щ
H
<b>m</b>
_,⊲

- (4) I can define the concept of a footing.
- (5) I can complete a classification of different types of footings.
- (6) I can apply the concept of a footing in a foundation project.
- (7) I can define the concept of a slab.
- (8) I can apply the concept of a slab in a foundation project.
- (9) I can define the concept of a pile.
- (10) I can apply the concept of a pile in a foundation project.
- (11) I can define the concept of a shaft foundation.
- (12) I can apply the shaft foundation concept to a foundation project.
- (13) I can describe the concept of an isolated footing.
- (14) I can describe the concept of a combined footing.
- (15) I can describe the concept of the eccentric footing.
- (16) I can describe the concept of raft or mat footing.
- (17) I can describe the concept of a continuous footing.
- (18) I know the concept of admissible pressure and I can apply it to the different types of terrain.
- (19) I can describe the concept of subsidence pressure.
- (20) I can describe the concept of stress testing and I can apply it to the different types of foundations.
- (21) I can describe the concept of verification of bedding material and I can apply it to the measurement of different structures.
- (22) I can complete structural sizing on the basis of isolated footings.
- (23) I can complete structural sizing on the basis of rigid footings.
- (24) I can complete structural sizing on the basis of flexible footings.

#### Procedural Knowledge

- (1) I search for information by myself related to theory and practice to solve the proposed problems.
- (2) I use planning strategies to solve problems.
- (3) When I am unable to solve a problem in an acceptable way, I try to do it in another way, beginning with the mistakes I have made, with the intention of not repeating them.
- (4) I give myself orders when I try to solve problems, which guide the steps I take to resolve them.
- (5) When I cannot solve a problem, I do not abandon it and I try to solve it again.
- (6) When I am engaged in a problem, I try not to let myself be distracted.
- (7) When I cannot do a problem, I encourage myself to do problems that are more difficult.

#### **B.** Rubrics

*Topic 2*. Design and estimation of specific structural elements.

*Competences 2.* Design capability, calculation, and estimation of specific structural elements and knowledge capability and application of standards and regulations on building structures (see Table 6).

Topic 5. Graphic representation of constructive elements.

*Competence 5.* Capability to apply the draft to the constructive elements (see Table 7).

### Abbreviations

- EG: Experimental group
- CG: Control group
- M: Mean age
- SD: Standard deviation.

# **Conflict of Interests**

The authors declare that there is no conflict of interests regarding the publication of this paper.

#### References

- M. C. Sáiz, E. Montero, M. J. Gonzalez, F. Aguilar, and J. Peláez, "Study Styles and learning strategies in engineering students: a proposal for methodological innovation," in *Proceedings of the* 2nd International Conference on Education and New Learning Technologies (EDULEARN '10), pp. 3852–3861, 2010.
- [2] M. V. J. Veenman, "Learning and self-monitor and selfregulate," in *Handbook of Research on Learning and Instruction*, R. Mayer and P. Alexander, Eds., pp. 197–218, Routledge, New York, NY, USA, 2011.
- [3] J. H. Flavell, "Metacognition and cognitive monitoring: a new area of cognitive-developmental inquiry," *American Psychologist*, vol. 34, no. 10, pp. 906–911, 1979.
- [4] M. C. Sáiz, E. Montero, Á. Bol, and M.-A. Carbonero, "An analysis of learning to learning competences at the university," *Electronic Journal of Research in Educational Psychology*, vol. 10, no. 1, pp. 253–270, 2012.
- [5] M. C. Sáiz, E. Montero, M. J. Gonzalez, F. Aguilar, and J. Peláez, "An analysis of the meta-cognitive and support to information skills in industrial engineering students. Way to the convergence of european higher education," in *Proceedings of the 1st International Conference on European Transational Education (ICEUTE '10)*, pp. 18–25, 2010.
- [6] J. A. C. Hattie, Visible Learning: A Synthesis of 800+ Meta-Analyses on Achievement, Routledge, Abingdon, UK, 2009.
- [7] D. Ndisang and A. Benson, "The effect of feedback from pupil to teacher on assessment for leaning and visible learning: an ethnographic case study in a Community School in England and the Outcome in a State High School in Queensland, Australia," *Education Research International*, vol. 2014, Article ID 526438, 14 pages, 2014.
- [8] E. Panadero, J. A. Tapia, and J. A. Huertas, "Rubrics and self-assessment scripts effects on self-regulation, learning and self-efficacy in secondary education," *Learning and Individual Differences*, vol. 22, no. 6, pp. 806–813, 2012.

- [9] J. Alonso-Tapia, J. A. Huertas, and M. A. Ruiz, "On the nature of motivational orientations: implications of assessed goals and gender differences for motivational goal theory," *The Spanish Journal of Psychology*, vol. 13, no. 1, pp. 232–243, 2010.
- [10] J. A. C. Hattie and J. Gan, "Instruction based on feedback," in Handbook of Research on Learning and Instruction, R. E. Mayer and P. A. Alexander, Eds., pp. 249–271, Routledge, New York, NY, USA, 2011.
- [11] J. Hattie, "Calibration and confidence: where to next?" *Learning and Instruction*, vol. 24, no. 1, pp. 62–66, 2013.
- [12] M. C. Sáiz and R. J. Payo, "Autopercepción del conocimiento en Educación Superior," *Revista Iberoamericana de Psicología y Salud*, vol. 3, no. 2, pp. 159–174, 2012.
- [13] M. C. Sáiz, M. A. Carbonero, and J. M. Román, "Autoregulación y auto-evaluación a través de rúbricas," in *Proceedings of the 12th Congreso Internacional de Formación del Profesorado (AUFOP '12)*, E. Fernández Rodríguez and E. Rueda Antolinez, Eds., pp. 1063–1070, Libro de actas, GEEPP Ediciones, Valladolid, Spain, November 2012.
- [14] E. Sánchez and H. García-Rodicio, "Using online measures to determine how learners process instructional explanations," *Learning and Instruction*, vol. 26, pp. 1–11, 2013.
- [15] D. L. Dinsmore and M. M. Parkinson, "What are confidence judgments made of? Students' explanations for their confidence ratings and what that means for calibration," *Learning and Instruction*, vol. 24, no. 1, pp. 4–14, 2013.
- [16] T. J. Kane and D. O. Staiger, Gathering Feedback for Teachers: Combining High-Quality Observations with Student Surveys and Achievement Gains, 2012, http://metproject.org/downloads/ MET\_Gathering\_Feedback\_Practioner\_Brief.pdf.
- [17] J. Heywood, Assessment in Higher Education: Student Learning, Teaching, Programmes and Institutions, Jessica Kingsley Publishers, London, UK, 2000.
- [18] M. C. Sáiz and R. J. Payo, "Calibración y auto-regulación: una mejora del proceso de enseñanza-aprendizaje en Educación Superior [Calibration and self-regulated learning at University]," in X Foro Internacional sobre la Evaluación de la Calidad de la Investigación y de la Educación Superior (FECIES), 2013.
- [19] M. C. Sáiz and J. M. Román, "Four forms of assessment in higher education arranged from tutoring program," *Revista de Psicodidáctica*, vol. 16, no. 1, pp. 145–161, 2011.
- [20] M. J. González-Fernández, M. C. Sáiz-Manzanares, F. E. Alaoui, F. Aguilar, J. Meneses, and E. Montero, "Introduction of team self-regulation for teamwork promotion. A case study in energy engineering topics," *Journal of Technology and Science Education*, vol. 3, no. 3, pp. 139–147, 2013.
- [21] J. M. Román and S. Gallego, ACRA. Scales of Learning Strategies, TEA, Madrid, Spain, 1994.
- [22] J. Nunnally and I. H. Bernstein, *Psychometric Theory*, McGraw-Hill, New York, NY, USA, 3rd edition, 1994.



Autism Research and Treatment



Economics Research International




Journal of Biomedical Education



Nursing Research and Practice

Child Development Research








International Journal of Population Research






Journal of Archaeology



Education Research International





Depression Research and Treatment

